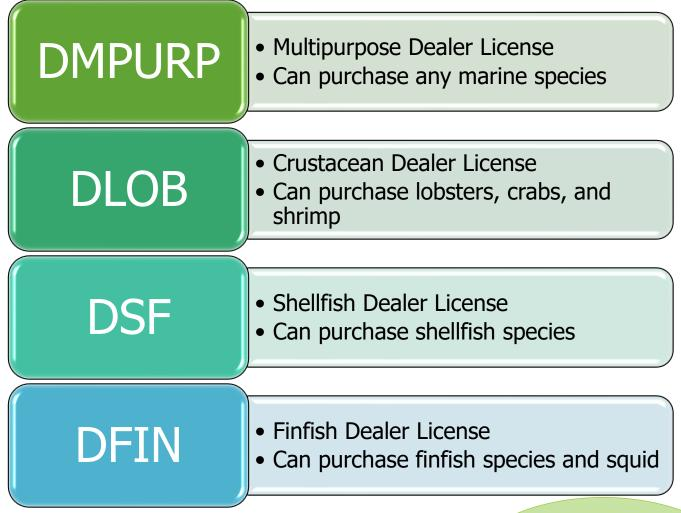
# New Rhode Island Commercial Seafood Dealer Information





# Commercial Seafood Dealer License Types What can I buy?



DIVISION OF MARINE FISHERIES Know your license type! It determines what you can purchase from fishermen! To buy from a federal boat you also need a federal dealers license



# What can the fishermen sell?

Commercial Fishing License

MPURP- All marine species

RSTND and NRSTND– Endorsement specific

SFO65 and STUDSF- quahogs only (3 bushel limit)



Restricted finfish species: Fluke (Summer Flounder) Tautog Striped Bass Black Sea Bass Scup (Only from May – October)



# What can the fishermen sell?

STND and NRSTNI Endorsements



Restricted finfish species: Fluke (Summer Flounder) Tautog Striped Bass Black Sea Bass Scup (Only from May – October)



Unlimited Finfish – all finfish species and squid

Limited Finfish – all finfish except restricted species and squid

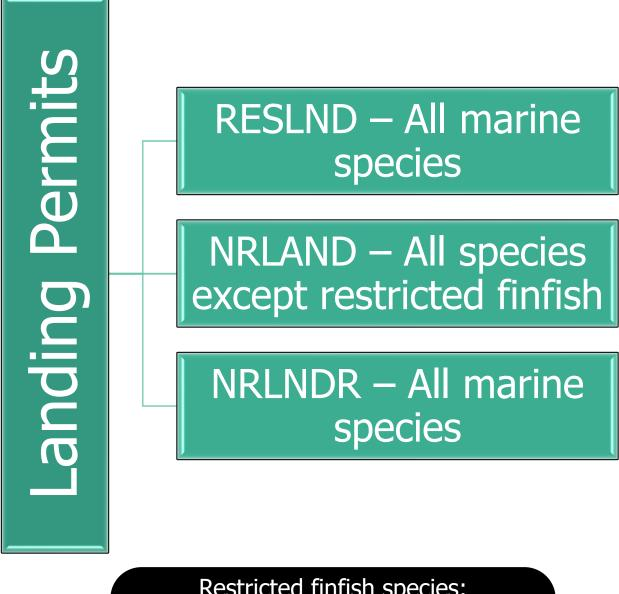
Unlimited Crustacean – all lobster, crabs, and shrimp

Limited Crustacean – all crab and shrimp species

Unlimited Shellfish - all shellfish species

Limited Shellfish – all shellfish except for quahogs, soft-shell clams, and whelk

# What can the fishermen sell?



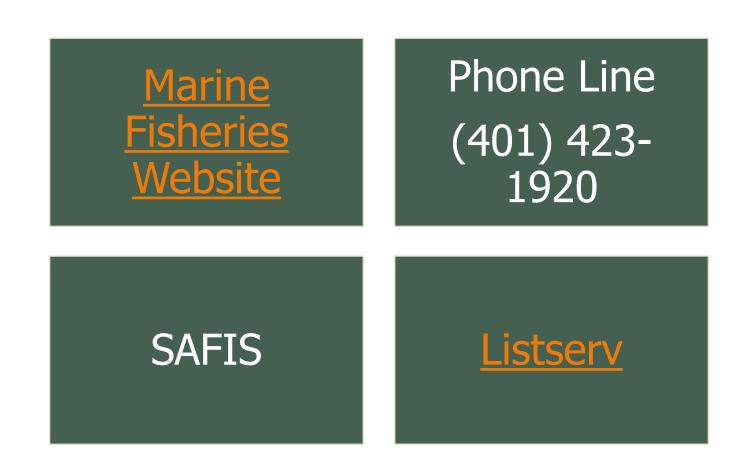


Restricted finfish species: Fluke (Summer Flounder) Tautog Striped Bass Black Sea Bass Scup (Only from May – October)



# How much can I buy?

# Where to find current commercial possession limits

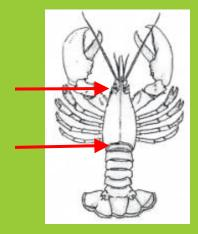






# **Measuring Marine Species**

#### Lobster



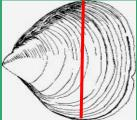
Carapace length, the eye socket to the end of the carapace




Minimum sizes are in total length, that is the tip of the snout to the tip of the tail

Shellfish











Crabs



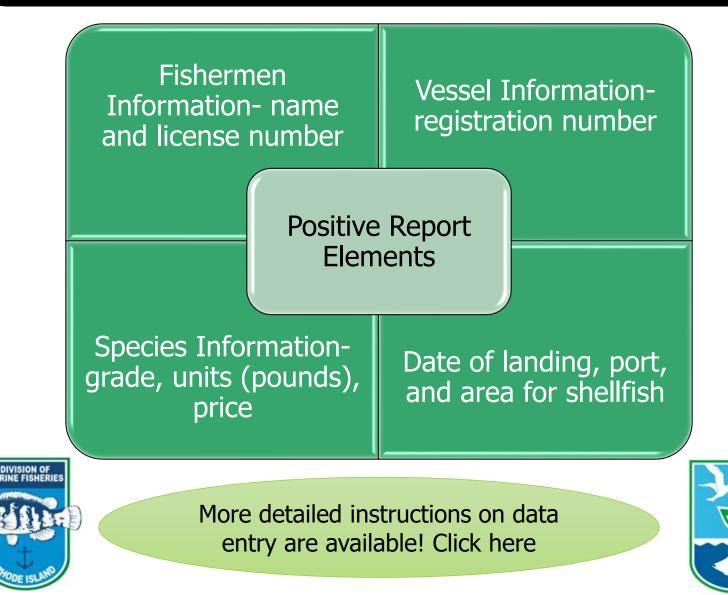
Carapace width, for blue crabs it is tip to tip

### **Dealer Reporting**

You will need access to a computer and the internet to complete your reporting requirements

Reports are required twice weekly (Monday and Thursday) and all reports are due to SAFIS within 5 days of the purchase.

There are 2 kinds of reports, positive (purchase was made) and negative (no purchases made).



### Dealer Reporting Species Identification

All species must be entered down to the species level, generic groupings are not allowed

### Some Species ID

Click for Herring ID Key



**Channeled Whelk** 

Smooth Shell



Knobs on outside of shell





# **Dealer Reporting**

How to obtain the information required for the report

### Dock Slip

• Get the information on a dock slip for later entry

### New Fishermen Form

 Have each new fisherman fill out a profile to have the information on hand. Make sure to check in and make sure nothing changes

#### Conversation with the Fishermen

• Enter the data right away, and ask the fishermen while it is being entered





# **Optional Dock Slip**

Dealer Name Here	
Fishermen Name:	
License Number:	
Vessel Registation Number:	
Port of Landing:	
Shellfish Management Area:	
Species and grade	Pounds



This form would be filled out by the person taking the product from the fishermen, the data would be entered at a later date into SAFIS



# Optional New Fishermen Form

This form would be filled out by the fisherman the first time they sell to you. It is important to communicate with the fishermen to make sure the information does not change, and if it does to update the information

### Dealer Name Here

Fishermen Name:

License Number:

**Vessel Registation Number:** 

Port of Landing:



If using this method make sure you get the shellfish management area- it should be on the bag tag, or you can ask the fishermen



# Species Specific Requirements











Dealer Regulations

Licensing Regulations Department of Health

Reporting Instructions

Listserv



