

GZA GeoEnvironmental, Inc.

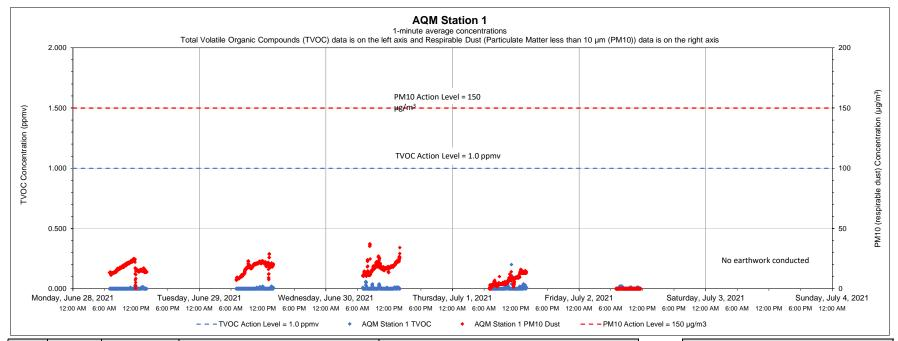
188 Valley Street, Suite 300

rovi	dence, Rhode Island 029	909		Date: 07/0	06/2021	Job No.	03.0033554.04	
	21.4140 (fax) 401.751.			Attention: Mr. Joseph Martella				
	,							
To:	Rhode Island Departme	nt of Environmen	tal Management	Re: Liquefaction Facility Project				
	Office of Land Revitaliza			STRAP Perimeter Air Quality Monitoring (AQM)				
	Management			121 Terminal Road/ 642 Allens Avenue				
	235 Promenade Street			Providence, Rhode Island				
	Providence, Rhode Islan	nd 02908		Site Remediation File No. SR-28-1152				
Ne a	re sending you:							
	Shop Drawings		X Attached	Chang	ge Order	S	Samples	
	Copy of Letter		Prints	Plans		S	Specifications	
	Under Separate Co	ver, the following	Items:	via:				
_	hipped:		٦			<u> </u>		
L	X Via Email		Courier	Regular	Mail	Ha	nd Delivered/Picked U	р
Desc	ription							
	Quality Monitoring (AQM) I	Results –						
	k of 06/28/2021 (06/28/20		06/30/2021, 07/01/2	021, and 07/02,	/2021)			
	AQM Station 1 Graph		on 4 Graph					
	AQM Station 2 Graph		on 5 Graph					
	AQM Station 3 Graph	n AQM Stati	on 6 Graph					
	Summary Figure							_
HESE	ARE TRANSMITTED as Ch	ecked Below:						
	For Approval		Approved as Submitte	ed	Resubmit Copies	for Approv	val	
Χ	For Your Use		Approved as Noted		Submit Copies for Distribution		ion	
	As Requested		Returned for Correction	ons	Return Corrected Prints			
	For Review and Comme	ent			PRINTS RETURNE	PRINTS RETURNED AFTER LOAN TO US		
	FOR BIDS DUE:							
Comm	ents:							
Copy	To: Amy Willoughby	/ - National Grid L	NG LLC	Signed:	Sara Haupt, P.E.			
		l - National Grid L		0.0.1041	Project Manager			
	William Howard Hadional Ond ENGLEG				, ,			

TRANSMITTAL

STRAP Perimeter Air Quality Monitoring (AQM)

121 Terminal Road / 642 Allens Avenue, Providence, Rhode Island



Date	Time	Constituent	Observed Range of Sustained Readings	Response Actions Performed
None				

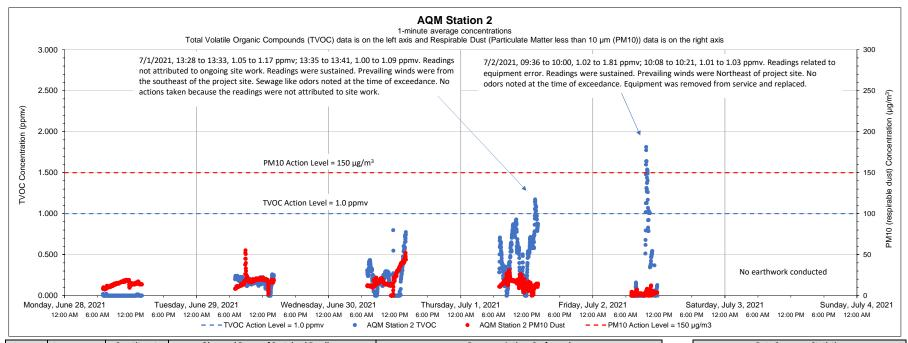
Equipment Notes				
None				

Data Summary Statistics				
TVOCs average concentration	0.00	ppm		
TVOCs maximum concentration	0.20	ppm		
TVOCs action level	1	ppm		
PM10 average concentration		μg/m³		
PM10 maximum concentration	37.32	μg/m³		
PM10 action level	150	μg/m³		

- 1) Transient readings were conducted over a one minute time period. A reading is sustained if it is held for over a five minute time period.
- 2) The location of each AQM Station is presented on the attached summary figure.
- 3) Air quality monitoring performed in accordance with the May 12, 2017 Short Term Response Action Plan (STRAP), the October 11, 2017 STRAP Addendum (including Attachment N Clarifications to the Proposed Air Monitoring Program for STRAP Activities) and the October 27, 2017 Short Term Response Action Approval Letter issued by RIDEM. Monitoring conducted during active STRAP activities.

STRAP Perimeter Air Quality Monitoring (AQM)

121 Terminal Road / 642 Allens Avenue, Providence, Rhode Island



Date	Time	Constituent	Observed Range of Sustained Readings	Response Actions Performed		
7/1/2021	13:28 to 13:33	TVOC	1.05 to 1.17 ppmv No actions taken because the readings were not attributed to			
7/1/2021 13:35 to 13:41 TVOC 1.00 to 1.09 ppmv No actions taken because the readings were not attributed to site wo		No actions taken because the readings were not attributed to site work				
7/2/2021	09:36 to 10:00	TVOC	1.02 to 1.81 ppmv	Equipment was removed from service and replaced.		
7/2/2021	7/2/2021 10:08 to 10:21 TVOC 1.01 to 1.03 ppmv Equipment was removed from service and replaced.		Equipment was removed from service and replaced.			
Equipment	Equipment Notes					

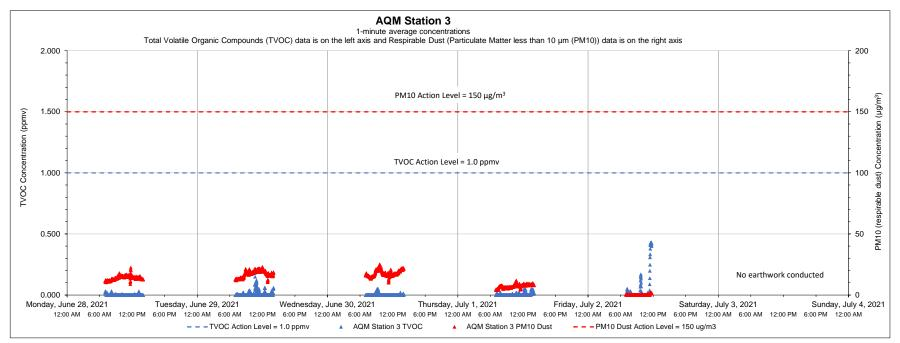
Equipment Notes
7/2/2021 - Equipment error caused sustained action level exceedances. A handheld PID was utilized to confirm that the station's readings were inaccurate,
and the site was checked for odors. Troubleshooting was performed to resolve error. Equipment was removed from service and replaced.

Data Summary Statistics				
TVOCs average concentration	0.22	ppm		
TVOCs maximum concentration	1.81	ppm		
TVOCs action level	1	ppm		
PM10 average concentration	14.70	μg/m³		
PM10 maximum concentration	55.28	μg/m³		
PM10 action level	150	μg/m³		

- 1) Transient readings were conducted over a one minute time period. A reading is sustained if it is held for over a five minute time period.
- 2) The location of each AQM Station is presented on the attached summary figure.
- 3) Air quality monitoring performed in accordance with the May 12, 2017 Short Term Response Action Plan (STRAP), the October 11, 2017 STRAP Addendum (including Attachment N Clarifications to the Proposed Air Monitoring Program for STRAP Activities) and the October 27, 2017 Short Term Response Action Approval Letter issued by RIDEM. Monitoring conducted during active STRAP activities.

STRAP Perimeter Air Quality Monitoring (AQM)

121 Terminal Road / 642 Allens Avenue, Providence, Rhode Island



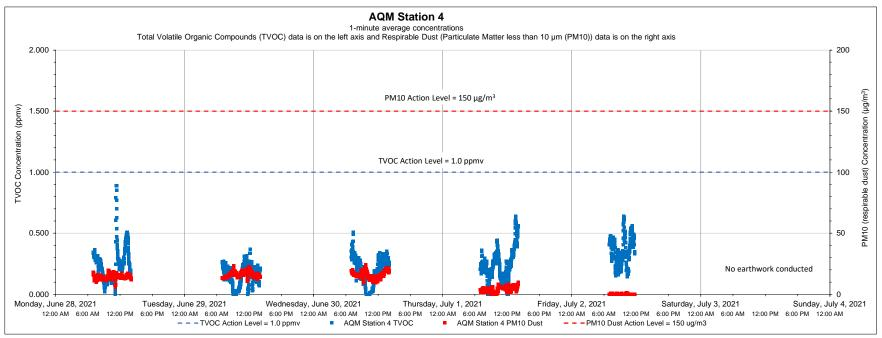
Date	Time	Constituent	Observed Range of Sustained Readings	Response Actions Performed
None				

Equipment Notes				
lone				

Data Summary Statistics				
TVOCs average concentration	0.01	ppm		
TVOCs maximum concentration	0.43	ppm		
TVOCs action level	1	ppm		
PM10 average concentration	12.20	μg/m³		
PM10 maximum concentration	25.04	μg/m³		
PM10 action level	150	μg/m³		

- 1) Transient readings were conducted over a one minute time period. A reading is sustained if it is held for over a five minute time period.
- 2) The location of each AQM Station is presented on the attached summary figure.
- 3) Air quality monitoring performed in accordance with the May 12, 2017 Short Term Response Action Plan (STRAP), the October 11, 2017 STRAP Addendum (including Attachment N Clarifications to the Proposed Air Monitoring Program for STRAP Activities) and the October 27, 2017 Short Term Response Action Approval Letter issued by RIDEM. Monitoring conducted during active STRAP activities.

Liquefaction Facility Project STRAP Perimeter Air Quality Monitoring (AQM)
121 Terminal Road / 642 Allens Avenue, Providence, Rhode Island



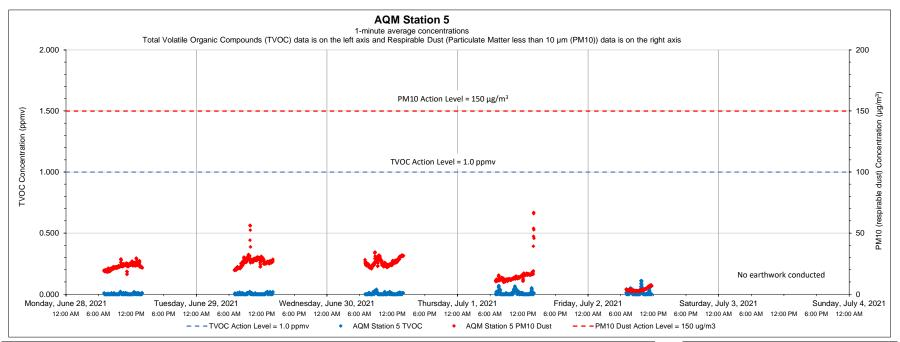
Date	Time	Constituent	Observed Range of Sustained Readings	Response Actions Performed		
None						
Equipme	quipment Notes					
None	lone					

Data Summary Statistics				
TVOCs average concentration	0.23	ppm		
TVOCs maximum concentration	0.89	ppm		
TVOCs action level	1	ppm		
PM10 average concentration	10.76	μg/m³		
PM10 maximum concentration	24.09	μg/m³		
PM10 action level	150	μg/m³		

- 1) Transient readings were conducted over a one minute time period. A reading is sustained if it is held for over a five minute time period.
- 2) The location of each AQM Station is presented on the attached summary figure.
- 3) Air quality monitoring performed in accordance with the May 12, 2017 Short Term Response Action Plan (STRAP), the October 11, 2017 STRAP Addendum (including Attachment N Clarifications to the Proposed Air Monitoring Program for STRAP Activities) and the October 27, 2017 Short Term Response Action Approval Letter issued by RIDEM. Monitoring conducted during active STRAP activities.

STRAP Perimeter Air Quality Monitoring (AQM)

121 Terminal Road / 642 Allens Avenue, Providence, Rhode Island



Date	Time	Constituent	Observed Range of Sustained Readings	Response Actions Performed
None				

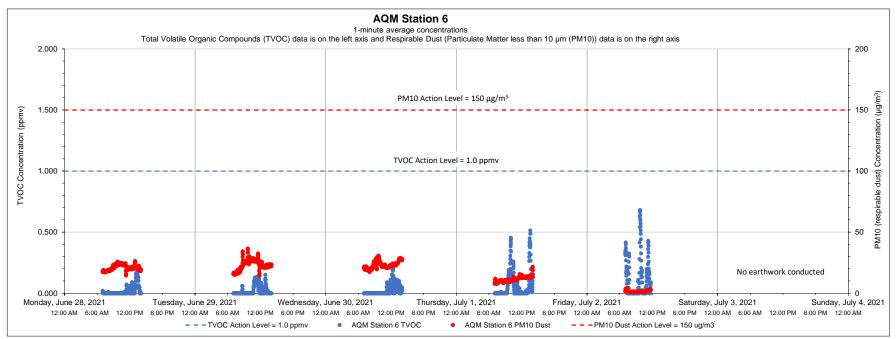
Equipment Notes	
None	

Data Summary Statistics					
TVOCs average concentration	0.01	ppm			
TVOCs maximum concentration	0.11	ppm			
TVOCs action level	1	ppm			
PM10 average concentration	19.71	μg/m³			
PM10 maximum concentration	66.84	μg/m³			
PM10 action level	150	μg/m³			

- 1) Transient readings were conducted over a one minute time period. A reading is sustained if it is held for over a five minute time period.
- 2) The location of each AQM Station is presented on the attached summary figure.
- 3) Air quality monitoring performed in accordance with the May 12, 2017 Short Term Response Action Plan (STRAP), the October 11, 2017 STRAP Addendum (including Attachment N Clarifications to the Proposed Air Monitoring Program for STRAP Activities) and the October 27, 2017 Short Term Response Action Approval Letter issued by RIDEM. Monitoring conducted during active STRAP activities.

STRAP Perimeter Air Quality Monitoring (AQM)

121 Terminal Road / 642 Allens Avenue, Providence, Rhode Island



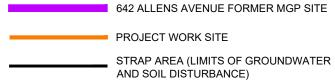
Date	Time	Constituent	Observed Range of Sustained Readings	Response Actions Performed
None				

Equipment Notes	
None	

Data Summary Statistics						
TVOCs average concentration	0.04	ppm				
TVOCs maximum concentration	0.68	ppm				
TVOCs action level	1	ppm				
PM10 average concentration	17.17	μg/m³				
PM10 maximum concentration	36.69	μg/m³				
PM10 action level	150	μg/m³				

- 1) Transient readings were conducted over a one minute time period. A reading is sustained if it is held for over a five minute time period.
- 2) The location of each AQM Station is presented on the attached summary figure.
- 3) Air quality monitoring performed in accordance with the May 12, 2017 Short Term Response Action Plan (STRAP), the October 11, 2017 STRAP Addendum (including Attachment N Clarifications to the Proposed Air Monitoring Program for STRAP Activities) and the October 27, 2017 Short Term Response Action Approval Letter issued by RIDEM. Monitoring conducted during active STRAP activities.



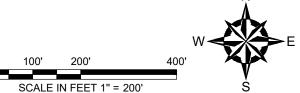


STATION

AIR QUALITY MONITORING (AQM)

REFERENCE NOTES:

- BASE MAP DEVELOPED FROM A GOOGLE
 PROFESSIONAL ELECTRONIC IMAGE FILE. DIGITAL
 AERIAL ORTHOPHOTOGRAPHY WAS PUBLISHED IN
 FEBRUARY 2018.
- 2. SITE BOUNDARIES ARE APPROXIMATE.
- 3. PERIMETER AIR MONITORING PROGRAM CONDUCTED AS DESCRIBED IN THE MAY 12, 2017 SHORT TERM RESPONSE ACTION PLAN (STRAP) AND OCTOBER 11, 2017 STRAP ADDENDUM, WHICH WERE APPROVED BY RIDEM WITH THE OCTOBER 27, 2017 STRAP APPROVAL.



NATIONAL GRID LIQUEFACTION FACILITY PERIMETER AIR MONITORING PROGRAM PROVIDENCE, RHODE ISLAND

Summary Figure Week of 06-28-2021

FREFARED BT.				FREFARED FOR.			
GZA GeoEnvironmental, Inc. Engineers and Scientists www.gza.com				national grid			
PROJ MGR:	SDN	REVIEWED BY:	MSK	CHECKED	BY:	MSK	FIGURE
DESIGNED BY:	SDN	DRAWN BY:	LDT	SCALE:	AS	NOTED	4
DATE: PROJEC		PROJECT NO	CT NO.		REVISION NO.		
W/O 06-28-2021		33554.	33554.04		0		SHEET NO.