

GZA GeoEnvironmental, Inc.

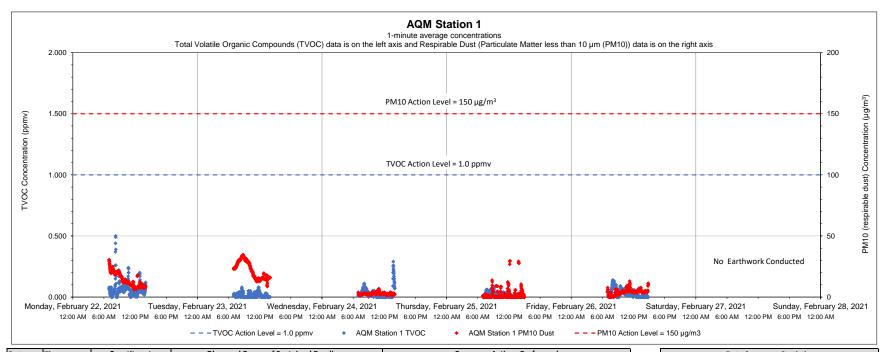
188 Valley Street, Suite 300

Provid	vidence, Rhode Island 02909					te: 03/0	01/2021	Job No	o. 03.0033554.04	
		0 (fax) 401.751.8613			Att	ention:	Mr. Joseph Martella	3		
		(1011)								
To:	Rhode	e Island Department of Env	ironment	al Management	Re: Liquefaction Facility Project					
		of Land Revitalization and			1		P Perimeter Air Qual		nitoring (AQM)	
	Mana	gement			121 Terminal Road/ 642 Allens Avenue					
	235 Promenade Street					Providence, Rhode Island				
	Providence, Rhode Island 02908			1		emediation File No.	SR-28-1	1152		
					_					
Ne ar	e send	ing you:								
	S	hop Drawings	Х	Attached		Chan	ge Order		Samples	
			<u></u>	<u> </u>		_			_	
	C	Copy of Letter		Prints		Plans			Specifications	
	l	Inder Separate Cover, the f	ollowing	tems:		via:				
low S	hipped:									
	X Via	Email		Courier		Regula	r Mail		Hand Delivered/Picked Up	
_									1	
	ription	1onitoring (AQM) Results –								
		22/2021 (02/22/2021, 02/2	3/2021. (02/24/2021.02/25/	2021. an	d 02/26	/2021)			
				on 4 Graph	,	,	,,			
	AQ			on 5 Graph						
			QM Static	on 6 Graph						
	Sur	mmary Figure								
THESE	ARE TR	ANSMITTED as Checked Be	elow:							
	For A	pproval	1	Approved as Submitt	ted		Resubmit Copies	for App	proval	
Х	For Y	our Use		approved as Noted			Submit Copies for Distribution			
	As Re	equested		Returned for Correct	ions		Return Corrected	Return Corrected Prints		
	_	eview and Comment					PRINTS RETURNE	PRINTS RETURNED AFTER LOAN TO US		
	FOR	BIDS DUE:								
Comm	ents:									
Ca	To	Amay Milloughbur Matter	ما رد: ۲۰	10.110	C:-		Coro Herret D.F			
Сору	10:	Amy Willoughby - Nation William Howard - Nation			Sig	ned:	Sara Haupt, P.E. Assistant Project	Manar	TOP.	
		vviiiiaiii i iOwai u - ivaliOii	ai Gilü Lİ\	IG LLC			Assistant Project	ivialiag	;cı	

TRANSMITTAL

STRAP Perimeter Air Quality Monitoring (AQM)

121 Terminal Road / 642 Allens Avenue, Providence, Rhode Island



Date	Time	Constituent	Observed Range of Sustained Readings	Response Actions Performed
None				

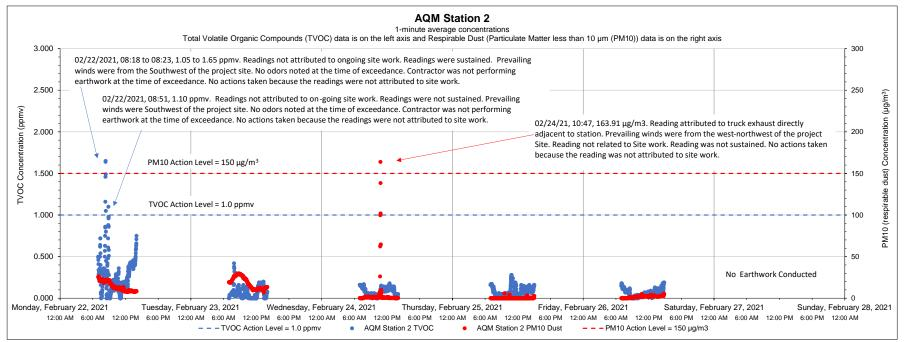
quipment Notes	
None	

Data Summary Stati	stics	
TVOCs average concentration	0.03	ppm
TVOCs maximum concentration	0.50	ppm
TVOCs action level	1	ppm
PM10 average concentration	8.60	μg/m³
PM10 maximum concentration	34.73	μg/m³
PM10 action level	150	μg/m³

- 1) Transient readings were conducted over a one minute time period. A reading is sustained if it is held for over a five minute time period.
- 2) The location of each AQM Station is presented on the attached summary figure.
- 3) Air quality monitoring performed in accordance with the May 12, 2017 Short Term Response Action Plan (STRAP), the October 11, 2017 STRAP Addendum (including Attachment N Clarifications to the Proposed Air Monitoring Program for STRAP Activities) and the October 27, 2017 Short Term Response Action Approval Letter issued by RIDEM. Monitoring conducted during active STRAP activities.

STRAP Perimeter Air Quality Monitoring (AQM)

121 Terminal Road / 642 Allens Avenue, Providence, Rhode Island



Date	Time	Constituent	Observed Range of Sustained Readings	Response Actions Performed
2/22/2021	08:18 to 08:23	TVOC	1.05 to 1.65 ppmv	No actions taken because the readings were not attributed to site work

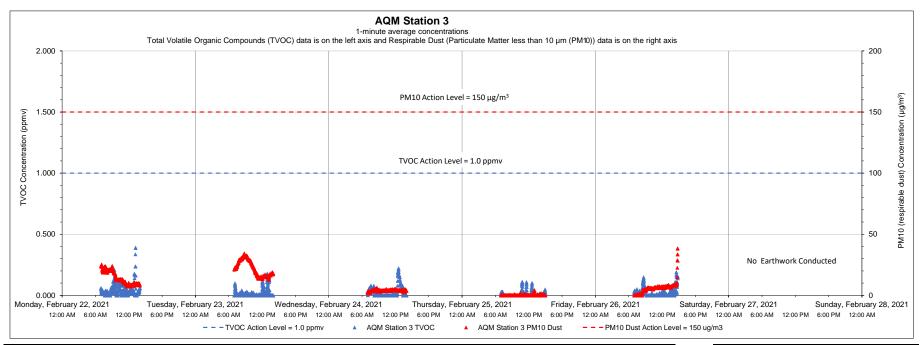
Equipment Notes	
None	

Data Summary Statistics					
TVOCs average concentration	0.11	ppm			
TVOCs maximum concentration	1.65	ppm			
TVOCs action level	1	ppm			
PM10 average concentration	7.10	μg/m³			
PM10 maximum concentration	163.91	μg/m³			
PM10 action level	150	μg/m ³			

- 1) Transient readings were conducted over a one minute time period. A reading is sustained if it is held for over a five minute time period.
- 2) The location of each AQM Station is presented on the attached summary figure.
- 3) Air quality monitoring performed in accordance with the May 12, 2017 Short Term Response Action Plan (STRAP), the October 11, 2017 STRAP Addendum (including Attachment N Clarifications to the Proposed Air Monitoring Program for STRAP Activities) and the October 27, 2017 Short Term Response Action Approval Letter issued by RIDEM. Monitoring conducted during active STRAP activities.

STRAP Perimeter Air Quality Monitoring (AQM)

121 Terminal Road / 642 Allens Avenue, Providence, Rhode Island



Date	Time	Constituent	Observed Range of Sustained Readings	Response Actions Performed
None				

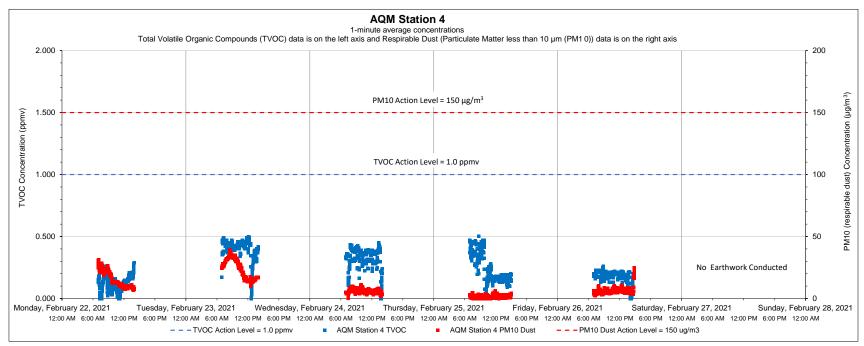
Equipment Notes	
None	

Data Summary Statistics					
TVOCs average concentration	0.02	ppm			
TVOCs maximum concentration	0.39	ppm			
TVOCs action level	1	ppm			
PM10 average concentration	8.96	μg/m³			
PM10 maximum concentration	38.57	μg/m³			
PM10 action level	150	μg/m³			

- 1) Transient readings were conducted over a one minute time period. A reading is sustained if it is held for over a five minute time period.
- 2) The location of each AQM Station is presented on the attached summary figure.
- 3) Air quality monitoring performed in accordance with the May 12, 2017 Short Term Response Action Plan (STRAP), the October 11, 2017 STRAP Addendum (including Attachment N Clarifications to the Proposed Air Monitoring Program for STRAP Activities) and the October 27, 2017 Short Term Response Action Approval Letter issued by RIDEM. Monitoring conducted during active STRAP activities.

STRAP Perimeter Air Quality Monitoring (AQM)

121 Terminal Road / 642 Allens Avenue, Providence, Rhode Island



Date	Time	Constituent	Observed Range of Sustained Readings	Response Actions Performed
None				

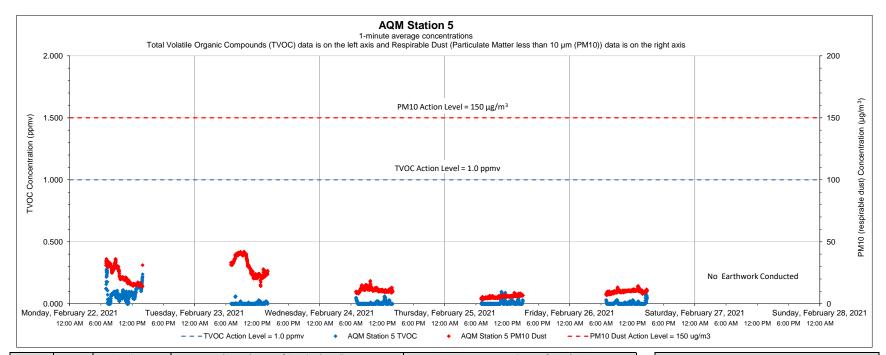
Equipment Notes	
None	

Data Summary Statistics					
TVOCs average concentration	0.25	ppm			
TVOCs maximum concentration	0.50	ppm			
TVOCs action level	1	ppm			
PM10 average concentration	10.19	μg/m³			
PM10 maximum concentration		μg/m³			
PM10 action level	150	μg/m³			

- 1) Transient readings were conducted over a one minute time period. A reading is sustained if it is held for over a five minute time period.
- 2) The location of each AQM Station is presented on the attached summary figure.
- 3) Air quality monitoring performed in accordance with the May 12, 2017 Short Term Response Action Plan (STRAP), the October 11, 2017 STRAP Addendum (including Attachment N Clarifications to the Proposed Air Monitoring Program for STRAP Activities) and the October 27, 2017 Short Term Response Action Approval Letter issued by RIDEM. Monitoring conducted during active STRAP activities.

STRAP Perimeter Air Quality Monitoring (AQM)

121 Terminal Road / 642 Allens Avenue, Providence, Rhode Island



Date	Time	Constituent	Observed Range of Sustained Readings	Response Actions Performed
None				

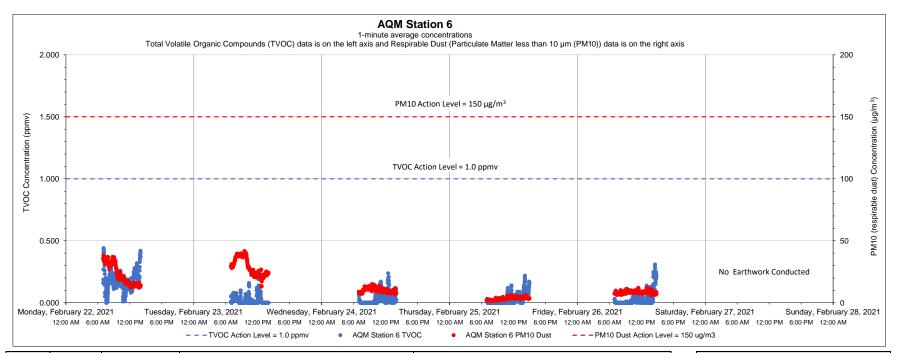
Equipment Notes	
None	

Data Summary Statistics				
TVOCs average concentration	0.02	ppm		
TVOCs maximum concentration	0.28	ppm		
TVOCs action level	1	ppm		
PM10 average concentration	15.48	μg/m³		
PM10 maximum concentration	42.16	μg/m³		
PM10 action level	150	μg/m³		

- 1) Transient readings were conducted over a one minute time period. A reading is sustained if it is held for over a five minute time period.
- 2) The location of each AQM Station is presented on the attached summary figure.
- 3) Air quality monitoring performed in accordance with the May 12, 2017 Short Term Response Action Plan (STRAP), the October 11, 2017 STRAP Addendum (including Attachment N Clarifications to the Proposed Air Monitoring Program for STRAP Activities) and the October 27, 2017 Short Term Response Action Approval Letter issued by RIDEM. Monitoring conducted during active STRAP activities.

STRAP Perimeter Air Quality Monitoring (AQM)

121 Terminal Road / 642 Allens Avenue, Providence, Rhode Island



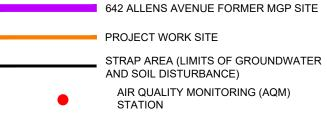
Date	Time Constituent Observed Range of Sustained Readings		Observed Range of Sustained Readings	Response Actions Performed		
None						

Equipment Notes	
None	

Data Summary Statistics					
TVOCs average concentration	0.06	ppm			
TVOCs maximum concentration	0.44	ppm			
TVOCs action level	1	ppm			
PM10 average concentration	14.29	μg/m³			
PM10 maximum concentration	41.77	μg/m³			
PM10 action level	150	μg/m³			

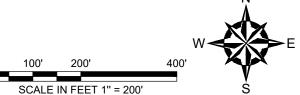
- 1) Transient readings were conducted over a one minute time period. A reading is sustained if it is held for over a five minute time period.
- 2) The location of each AQM Station is presented on the attached summary figure.
- 3) Air quality monitoring performed in accordance with the May 12, 2017 Short Term Response Action Plan (STRAP), the October 11, 2017 STRAP Addendum (including Attachment N Clarifications to the Proposed Air Monitoring Program for STRAP Activities) and the October 27, 2017 Short Term Response Action Approval Letter issued by RIDEM. Monitoring conducted during active STRAP activities.





REFERENCE NOTES:

- BASE MAP DEVELOPED FROM A GOOGLE
 PROFESSIONAL ELECTRONIC IMAGE FILE. DIGITAL
 AERIAL ORTHOPHOTOGRAPHY WAS PUBLISHED IN
 FEBRUARY 2018.
- 2. SITE BOUNDARIES ARE APPROXIMATE.
- 3. PERIMETER AIR MONITORING PROGRAM CONDUCTED AS DESCRIBED IN THE MAY 12, 2017 SHORT TERM RESPONSE ACTION PLAN (STRAP) AND OCTOBER 11, 2017 STRAP ADDENDUM, WHICH WERE APPROVED BY RIDEM WITH THE OCTOBER 27, 2017 STRAP APPROVAL.



NATIONAL GRID LIQUEFACTION FACILITY PERIMETER AIR MONITORING PROGRAM PROVIDENCE, RHODE ISLAND

Summary Figure Week of 02-22-2021

	GZA GeoEnvironmental, Inc. Engineers and Scientists www.gza.com			national grid			
	PROJ MGR: SDN REVIE		REVIEWED BY:	MSK	CHECKED BY	MSK	FIGURE
	DESIGNED BY:	SDN	DRAWN BY:	LDT	SCALE: A	S NOTED	4
	DATE: PROJECT NO. W/O 02-22-2021 33554.04		REVISION NO.				
			33554.0)4	0		SHEET NO.