

## GZA GeoEnvironmental, Inc.

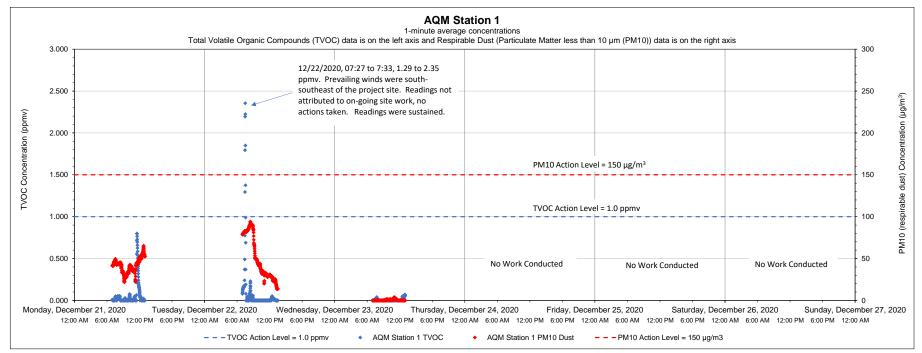
188 Valley Street, Suite 300

rovio	dence.	Rhode Island 02909		Date: 12/	28/2020	Job No.	03.0033554.04		
		0 (fax) 401.751.8613			Attention: Mr. Joseph Martella				
		(.a.,				<u> </u>			
To:	Rhod	le Island Department of Env	ironment	al Management	Re: Liquef	faction Facility Projec			
	Office of Land Revitalization and Sustainable Materials					STRAP Perimeter Air Quality Monitoring (AQM)			
	-	agement				erminal Road/ 642 A		<u> </u>	
		Promenade Street				dence, Rhode Island			
		idence, Rhode Island 02908				emediation File No. S	SR-28-11	52	
		,			Site it	emediation rile No. s	71 20 11.	<u></u>	
	-								
Ne ar	re send	ding you:							
	9	Shop Drawings	Х	Attached	Chan	ge Order		Samples	
	(	Copy of Letter		Prints	Plans	;		Specifications	
	l	Under Separate Cover, the f	ollowing I	tems:	via:				
low S	hipped	:							
	X Via	a Email		Courier	Regula	r Mail	H	and Delivered/Picked Up	
	ription								
		Monitoring (AQM) Results –		2 /22 /20					
wee		/21/2020 (12/21/20, 12/22)							
				n 4 Graph n 5 Graph					
				n 6 Graph					
		mmary Figure	Q	о старт					
HESE		RANSMITTED as Checked Be							
	_	Approval		pproved as Submitt	ed	Resubmit Copies 1			
Χ	For \	Your Use	Α	pproved as Noted		Submit Copies for Distribution		tion	
	As R	equested	R	eturned for Correcti	ons	Return Corrected	Prints		
	For F	Review and Comment				PRINTS RETURNE	D AFTER I	LOAN TO US	
	FOR	BIDS DUE:							
Comm	ents:								
Сору	, To:	Amy Willoughby - Nation	al Grid I N	GIIC	Signed:	Sara Haupt, P.E.			
copy	10.	William Howard - Nation			Jigileu.	Assistant Project I	Manager		
		Trimani nowara mation	a. Giia Liv	0 110		, issistant i roject i	Manager		

**TRANSMITTAL** 

STRAP Perimeter Air Quality Monitoring (AQM)

121 Terminal Road / 642 Allens Avenue, Providence, Rhode Island



Date	Time	Constituent	Observed Range of Sustained Readings	Response Actions Performed
12/22/2020	07:27 - 07:33	TVOC	1.29 - 2.35 ppmv	No actions taken, readings not attributed to site work.

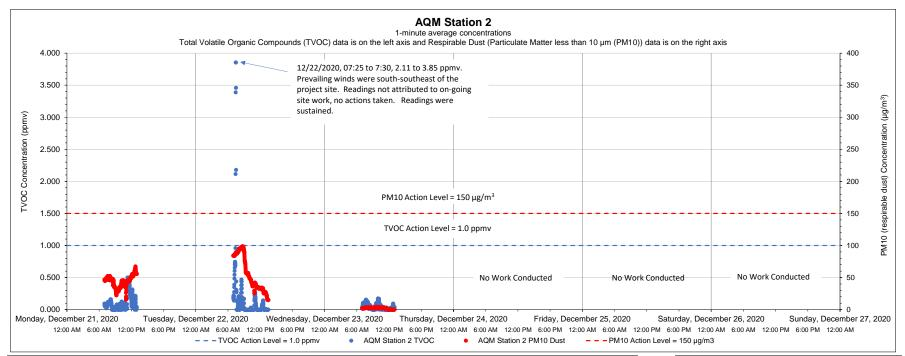
Equipment Notes	
None	

Data Summary Statistics						
TVOCs average concentration	0.04	ppm				
TVOCs maximum concentration	2.35	ppm				
TVOCs action level	1	ppm				
PM10 average concentration	31.26	μg/m³				
PM10 maximum concentration	94.23	μg/m³				
PM10 action level	150	μg/m³				

- 1) Transient readings were conducted over a one minute time period. A reading is sustained if it is held for over a five minute time period.
- 2) The location of each AQM Station is presented on the attached summary figure.
- 3) Air quality monitoring performed in accordance with the May 12, 2017 Short Term Response Action Plan (STRAP), the October 11, 2017 STRAP Addendum (including Attachment N Clarifications to the Proposed Air Monitoring Program for STRAP Activities) and the October 27, 2017 Short Term Response Action Approval Letter issued by RIDEM. Monitoring conducted during active STRAP activities.

STRAP Perimeter Air Quality Monitoring (AQM)

121 Terminal Road / 642 Allens Avenue, Providence, Rhode Island



Date	Time	Constituent	Observed Range of Sustained Readings	Response Actions Performed
12/22/2020	07:25 - 07:30	TVOC	2.11 - 3.85 ppmv	No actions taken, readings not attributed to site work.
				_

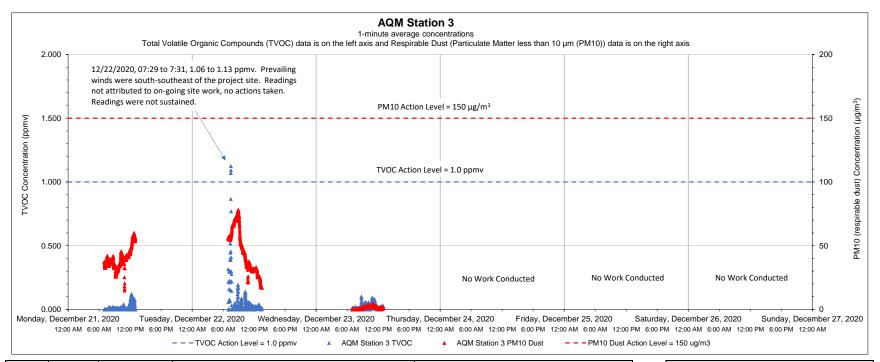
Equipment Notes	
None	

Data Summary Stati	Data Summary Statistics				
TVOCs average concentration	0.09	ppm			
TVOCs maximum concentration	3.85	ppm			
TVOCs action level	1	ppm			
PM10 average concentration	34.47	μg/m³			
PM10 maximum concentration	98.96	μg/m³			
PM10 action level	150	μg/m³			

- 1) Transient readings were conducted over a one minute time period. A reading is sustained if it is held for over a five minute time period.
- 2) The location of each AQM Station is presented on the attached summary figure.
- 3) Air quality monitoring performed in accordance with the May 12, 2017 Short Term Response Action Plan (STRAP), the October 11, 2017 STRAP Addendum (including Attachment N Clarifications to the Proposed Air Monitoring Program for STRAP Activities) and the October 27, 2017 Short Term Response Action Approval Letter issued by RIDEM. Monitoring conducted during active STRAP activities.

STRAP Perimeter Air Quality Monitoring (AQM)

121 Terminal Road / 642 Allens Avenue, Providence, Rhode Island



Date	Time	Constituent	Observed Range of Sustained Readings	Response Actions Performed
None				

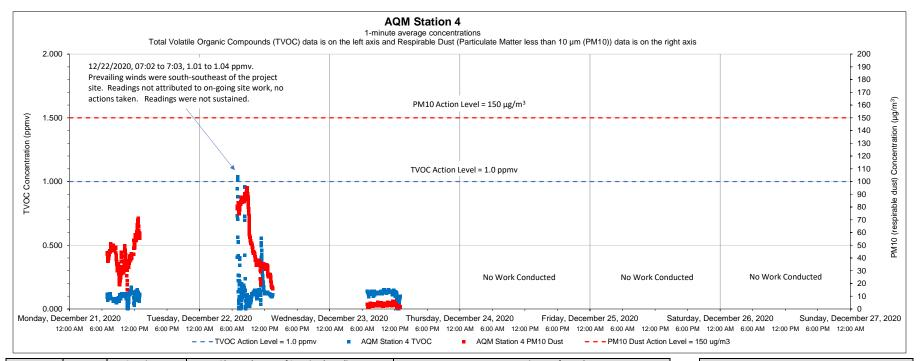
Equipment Notes	
None	

Data Summary Statist	Data Summary Statistics					
TVOCs average concentration	0.03	ppm				
TVOCs maximum concentration	1.13	ppm				
TVOCs action level	1	ppm				
PM10 average concentration	29.29	μg/m³				
PM10 maximum concentration	78.13	μg/m³				
PM10 action level	150	μg/m³				

- 1) Transient readings were conducted over a one minute time period. A reading is sustained if it is held for over a five minute time period.
- 2) The location of each AQM Station is presented on the attached summary figure.
- 3) Air quality monitoring performed in accordance with the May 12, 2017 Short Term Response Action Plan (STRAP), the October 11, 2017 STRAP Addendum (including Attachment N Clarifications to the Proposed Air Monitoring Program for STRAP Activities) and the October 27, 2017 Short Term Response Action Approval Letter issued by RIDEM. Monitoring conducted during active STRAP activities.

STRAP Perimeter Air Quality Monitoring (AQM)

121 Terminal Road / 642 Allens Avenue, Providence, Rhode Island



Date	Time	Constituent	Observed Range of Sustained Readings	Response Actions Performed
None				

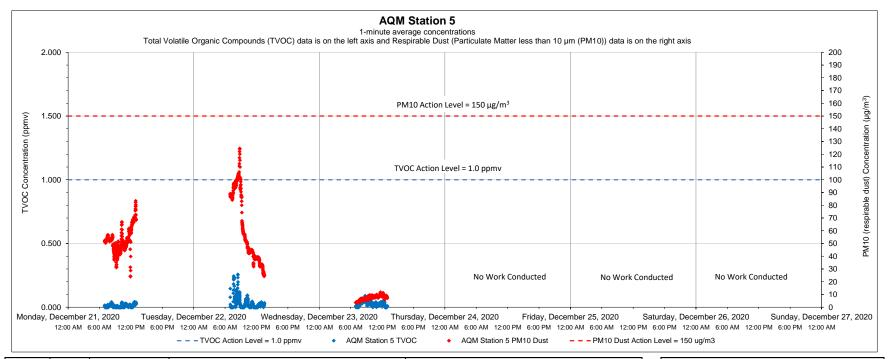
Equipment Notes	
None	

Data Summary Statist	ics	
TVOCs average concentration	0.12	ppm
TVOCs maximum concentration	1.04	ppm
TVOCs action level	1	ppm
PM10 average concentration	33.04	μg/m³
PM10 maximum concentration	95.27	μg/m³
PM10 action level	150	μg/m³

- 1) Transient readings were conducted over a one minute time period. A reading is sustained if it is held for over a five minute time period.
- 2) The location of each AQM Station is presented on the attached summary figure.
- 3) Air quality monitoring performed in accordance with the May 12, 2017 Short Term Response Action Plan (STRAP), the October 11, 2017 STRAP Addendum (including Attachment N Clarifications to the Proposed Air Monitoring Program for STRAP Activities) and the October 27, 2017 Short Term Response Action Approval Letter issued by RIDEM. Monitoring conducted during active STRAP activities.

STRAP Perimeter Air Quality Monitoring (AQM)

121 Terminal Road / 642 Allens Avenue, Providence, Rhode Island



Date	Time Constituent		Observed Range of Sustained Readings	Response Actions Performed		
None						

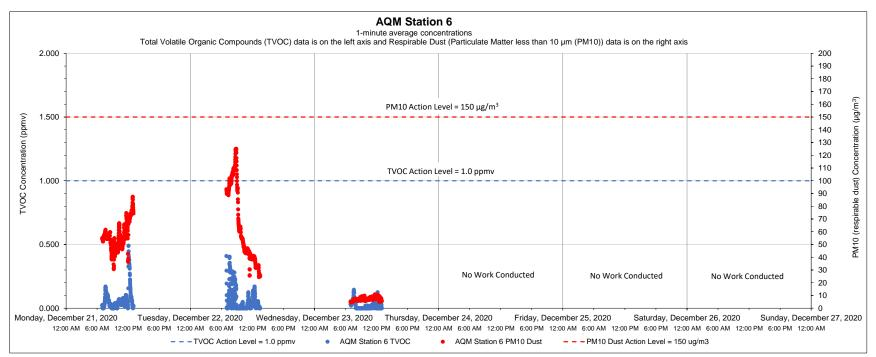
Equipment Notes	
None	

Data Summary Statistics					
TVOCs average concentration	0.02	ppm			
TVOCs maximum concentration	0.26	ppm			
TVOCs action level	1	ppm			
PM10 average concentration	40.81	μg/m³			
PM10 maximum concentration	124.55	μg/m³			
PM10 action level	150	μg/m³			

- 1) Transient readings were conducted over a one minute time period. A reading is sustained if it is held for over a five minute time period.
- 2) The location of each AQM Station is presented on the attached summary figure.
- 3) Air quality monitoring performed in accordance with the May 12, 2017 Short Term Response Action Plan (STRAP), the October 11, 2017 STRAP Addendum (including Attachment N Clarifications to the Proposed Air Monitoring Program for STRAP Activities) and the October 27, 2017 Short Term Response Action Approval Letter issued by RIDEM. Monitoring conducted during active STRAP activities.

STRAP Perimeter Air Quality Monitoring (AQM)

121 Terminal Road / 642 Allens Avenue, Providence, Rhode Island



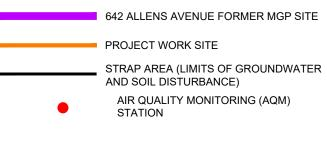
Date	Time	Constituent	Observed Range of Sustained Readings	Response Actions Performed
None				

Equipment Notes	
None	

Data Summary Statistics					
TVOCs average concentration	0.03	ppm			
TVOCs maximum concentration	0.49	ppm			
TVOCs action level	1	ppm			
PM10 average concentration	31.64	μg/m³			
PM10 maximum concentration	125.18	μg/m³			
PM10 action level	150	μg/m³			

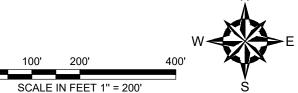
- 1) Transient readings were conducted over a one minute time period. A reading is sustained if it is held for over a five minute time period.
- 2) The location of each AQM Station is presented on the attached summary figure.
- 3) Air quality monitoring performed in accordance with the May 12, 2017 Short Term Response Action Plan (STRAP), the October 11, 2017 STRAP Addendum (including Attachment N Clarifications to the Proposed Air Monitoring Program for STRAP Activities) and the October 27, 2017 Short Term Response Action Approval Letter issued by RIDEM. Monitoring conducted during active STRAP activities.





# REFERENCE NOTES:

- BASE MAP DEVELOPED FROM A GOOGLE
  PROFESSIONAL ELECTRONIC IMAGE FILE. DIGITAL
  AERIAL ORTHOPHOTOGRAPHY WAS PUBLISHED IN
  FEBRUARY 2018.
- 2. SITE BOUNDARIES ARE APPROXIMATE.
- 3. PERIMETER AIR MONITORING PROGRAM CONDUCTED AS DESCRIBED IN THE MAY 12, 2017 SHORT TERM RESPONSE ACTION PLAN (STRAP) AND OCTOBER 11, 2017 STRAP ADDENDUM, WHICH WERE APPROVED BY RIDEM WITH THE OCTOBER 27, 2017 STRAP APPROVAL.



NATIONAL GRID LIQUEFACTION FACILITY PERIMETER AIR MONITORING PROGRAM PROVIDENCE, RHODE ISLAND

Summary Figure Week of 12-21-2020

PREPARED BY:			PREPARED FOR:			
	gineer	Environmenta s and Scientis w.gza.com		national <b>grid</b>		
PROJ MGR:	SDN	REVIEWED BY:	MSK	CHECKED BY	MSK	FIGURE
DESIGNED BY:	SDN	DRAWN BY:	LDT	SCALE: A	S NOTED	1
DATE:	ATE:		PROJECT NO.		NO.	
W/O 12-07-2020		33554.0	04	0		SHEET NO.