

### GZA GeoEnvironmental, Inc.

188 Valley Street Suite 300

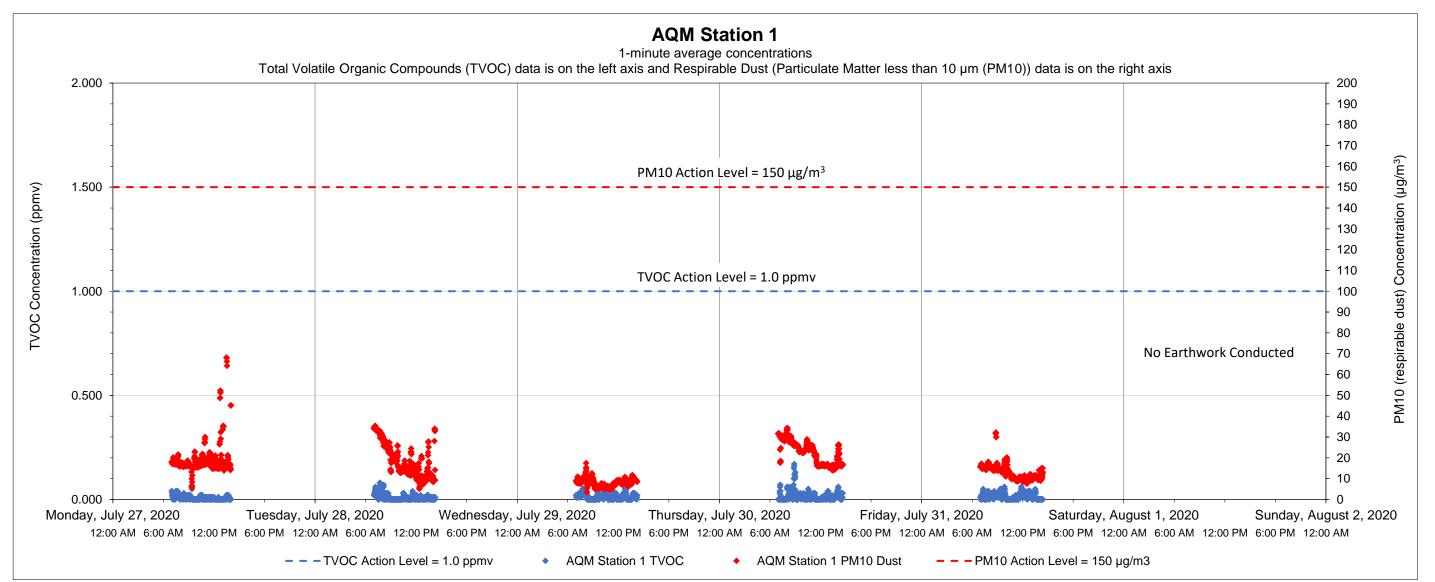
	of Environmental Management on and Sustainable Materials	Re: Liquefa STRAP 121 Te Provide Site Re	Mr. Joseph Marto action Facility Pro Perimeter Air Qu rminal Road/ 642 ence, Rhode Islan mediation File N	oject uality Monitor 2 Allens Avenu	ue
Fo: Rhode Island Department Office of Land Revitalizati Management 235 Promenade Street Providence, Rhode Island  //e are sending you: Shop Drawings	of Environmental Management on and Sustainable Materials  02908  X Attached	Re: Liquefa STRAP 121 Te Provide Site Re	Perimeter Air Querminal Road/ 642 ence, Rhode Islandermediation File N	oject uality Monitor 2 Allens Avenu	ue
Office of Land Revitalizati Management 235 Promenade Street Providence, Rhode Island  Ve are sending you: Shop Drawings	02908  X Attached	STRAP 121 Te Provide Site Re	Perimeter Air Qu rminal Road/ 642 ence, Rhode Islar mediation File N	uality Monitor 2 Allens Avenund	ue
Office of Land Revitalizati Management 235 Promenade Street Providence, Rhode Island  Ve are sending you: Shop Drawings	02908  X Attached	STRAP 121 Te Provide Site Re	Perimeter Air Qu rminal Road/ 642 ence, Rhode Islar mediation File N	uality Monitor 2 Allens Avenund	ue
Office of Land Revitalizati Management 235 Promenade Street Providence, Rhode Island  Ve are sending you: Shop Drawings	02908  X Attached	STRAP 121 Te Provide Site Re	Perimeter Air Qu rminal Road/ 642 ence, Rhode Islar mediation File N	uality Monitor 2 Allens Avenund	ue
Management 235 Promenade Street Providence, Rhode Island  /e are sending you: Shop Drawings	02908  X Attached	121 Te Provide Site Re	rminal Road/ 642 ence, Rhode Islar emediation File N	2 Allens Avenund	ue
235 Promenade Street Providence, Rhode Island  e are sending you: Shop Drawings	X Attached	Provide Site Re	ence, Rhode Islar	nd	
Providence, Rhode Island  e are sending you:  Shop Drawings	X Attached	Site Re	emediation File N		
e are sending you: Shop Drawings	X Attached			o. SR-28-1152	
Shop Drawings		Chang	e Order		
Shop Drawings		Chang	e Order		
		Chang	e Order		
Copy of Letter	Prints			Sa	imples
copy of Letter		Plans		☐ Sr	pecifications
		Tidiis			recincutions
Under Separate Cove	r, the following Items:	via:			
Onder Separate cove	, the following recitis.	via.			
w Shipped:					
X Via Email	Courier	Regular	Mail	Han	d Delivered/Picked Up
AQM Station 2 Graph AQM Station 3 Graph	AQM Station 5 Graph				
Summary Figure	AQM Station 6 Graph				
	AQIVI STALIOII O GIAPII				
Summary Figure	ked Below:				
Summary Figure	ked Below: Approved as Submi		Resubmit Copi		
Summary Figure  ESE ARE TRANSMITTED as Chec	ked Below:  Approved as Submi	b	Submit Copies	for Distribution	
Summary Figure  ESE ARE TRANSMITTED as Chec	ked Below: Approved as Submi	b		for Distribution	
Summary Figure  ESE ARE TRANSMITTED as Chec For Approval X For Your Use	ked Below:  Approved as Submi Approved as Noted Returned for Corre	b	Submit Copies	for Distribution	on
	AQIVI Station o Graph				
Summary Figure					
Summary Figure  SE ARE TRANSMITTED as Chec	ked Below: Approved as Submi				
Summary Figure  ESE ARE TRANSMITTED as Chec	ked Below: Approved as Submi				
Summary Figure  ESE ARE TRANSMITTED as Chec For Approval X For Your Use	ked Below:  Approved as Submi	b	Submit Copies	for Distribution	
Summary Figure  ESE ARE TRANSMITTED as Chec For Approval X For Your Use As Requested	ked Below:  Approved as Submi Approved as Noted Returned for Corre	b	Submit Copies Return Correct	for Distribution	on
ESE ARE TRANSMITTED as Chec For Approval X For Your Use As Requested	ked Below:  Approved as Submi Approved as Noted Returned for Corre	b	Submit Copies Return Correct	for Distribution	on

**TRANSMITTAL** 

Liquefaction Facility Project -

STRAP Perimeter Air Quality Monitoring (AQM)

121 Terminal Road / 642 Allens Avenue, Providence, Rhode Island



Date	Time	Constituent	Observed Range of Sustained Readings	Response Actions Performed
None				

Equipment Notes
None

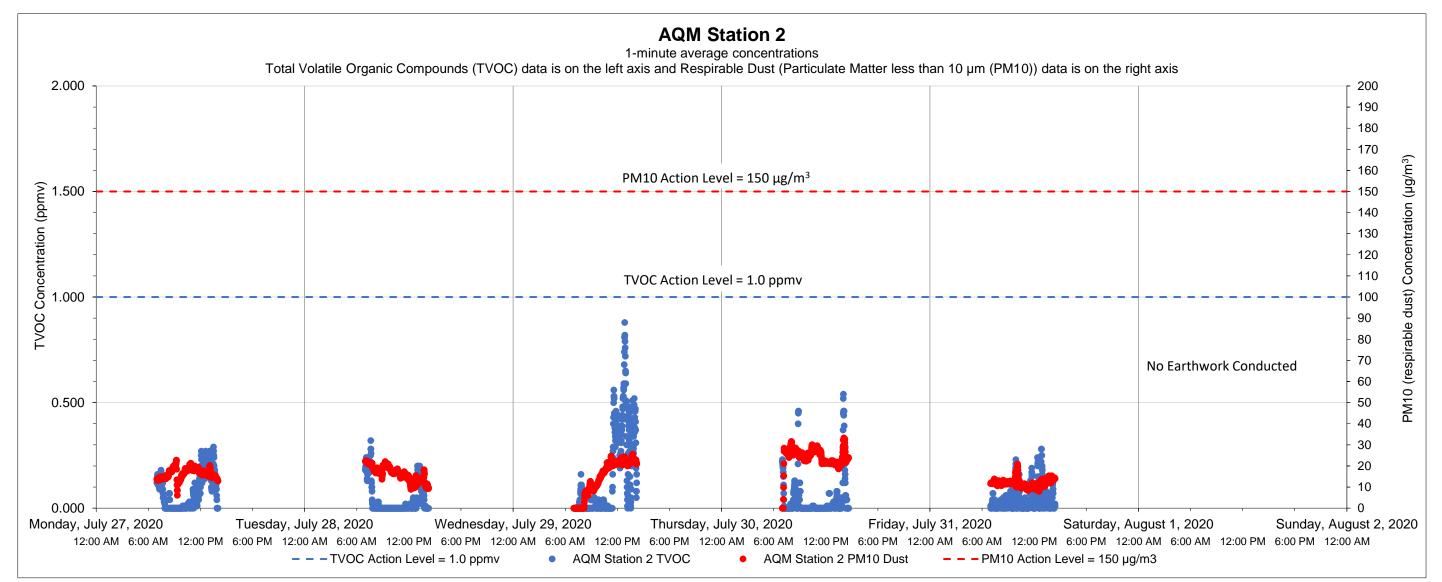
Data Summary Statistics						
TVOCs average concentration	0.01	ppm				
TVOCs maximum concentration	0.32	ppm				
TVOCs action level	1	ppm				
PM10 average concentration	16.10	μg/m³				
PM10 maximum concentration	68.21	μg/m³				
PM10 action level	150	μg/m³				

- 1) Transient readings were conducted over a one minute time period. A reading is sustained if it is held for over a five minute time period.
- 2) The location of each AQM Station is presented on the attached summary figure.
- 3) Air quality monitoring performed in accordance with the May 12, 2017 Short Term Response Action Plan (STRAP), the October 11, 2017 STRAP Addendum (including Attachment N Clarifications to the Proposed Air Monitoring Program for STRAP Activities) and the October 27, 2017 Short Term Response Action Approval Letter issued by RIDEM. Monitoring conducted during active STRAP activities.

Liquefaction Facility Project -

STRAP Perimeter Air Quality Monitoring (AQM)

121 Terminal Road / 642 Allens Avenue, Providence, Rhode Island



[	Date	Time	Constituent	Observed Range of Sustained Readings	Response Actions Performed
N	None				

The state of the s		
TVOCs average concentration	0.06	ppm
TVOCs maximum concentration	0.88	ppm
TVOCs action level	1	ppm
PM10 average concentration	16.72	μg/m³
PM10 maximum concentration	33.33	$\mu g/m^3$
PM10 action level	150	ug/m <sup>3</sup>

**Data Summary Statistics** 

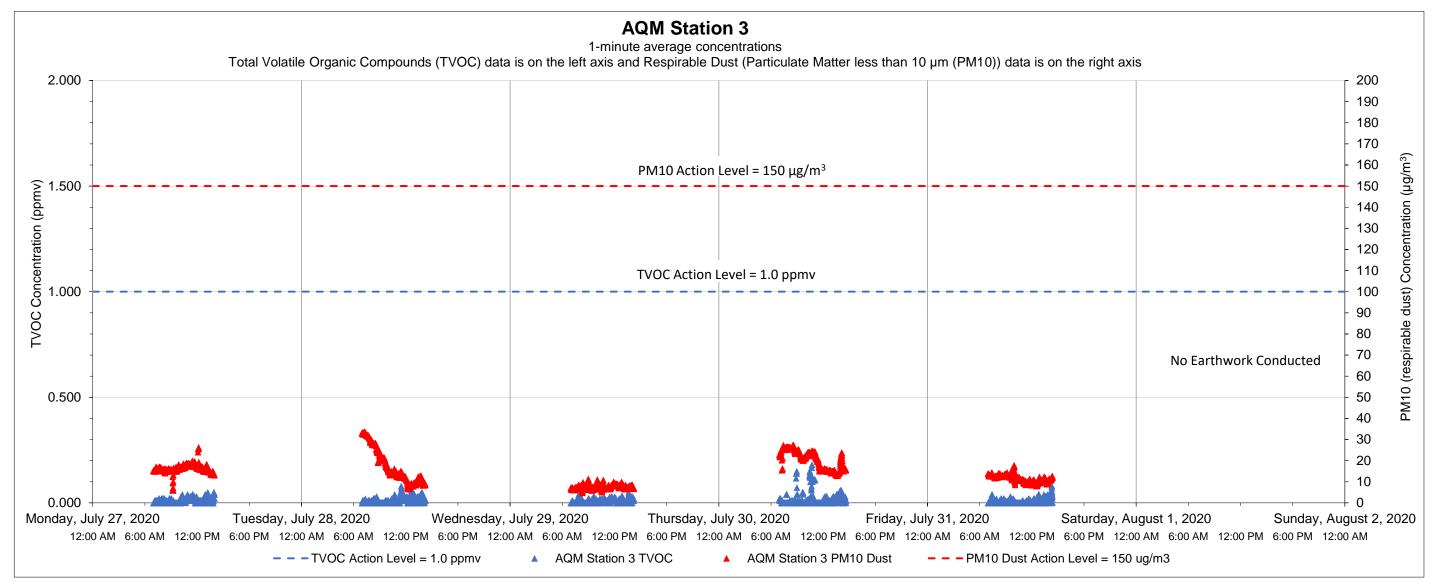
Equipment Notes
None

- 1) Transient readings were conducted over a one minute time period. A reading is sustained if it is held for over a five minute time period.
- 2) The location of each AQM Station is presented on the attached summary figure.
- 3) Air quality monitoring performed in accordance with the May 12, 2017 Short Term Response Action Plan (STRAP), the October 11, 2017 STRAP Addendum (including Attachment N Clarifications to the Proposed Air Monitoring Program for STRAP Activities) and the October 27, 2017 Short Term Response Action Approval Letter issued by RIDEM. Monitoring conducted during active STRAP activities.

Liquefaction Facility Project -

STRAP Perimeter Air Quality Monitoring (AQM)

121 Terminal Road / 642 Allens Avenue, Providence, Rhode Island



Date	Time	Constituent	Observed Range of Sustained Readings	Response Actions Performed
None				

Equipment Notes	
None	

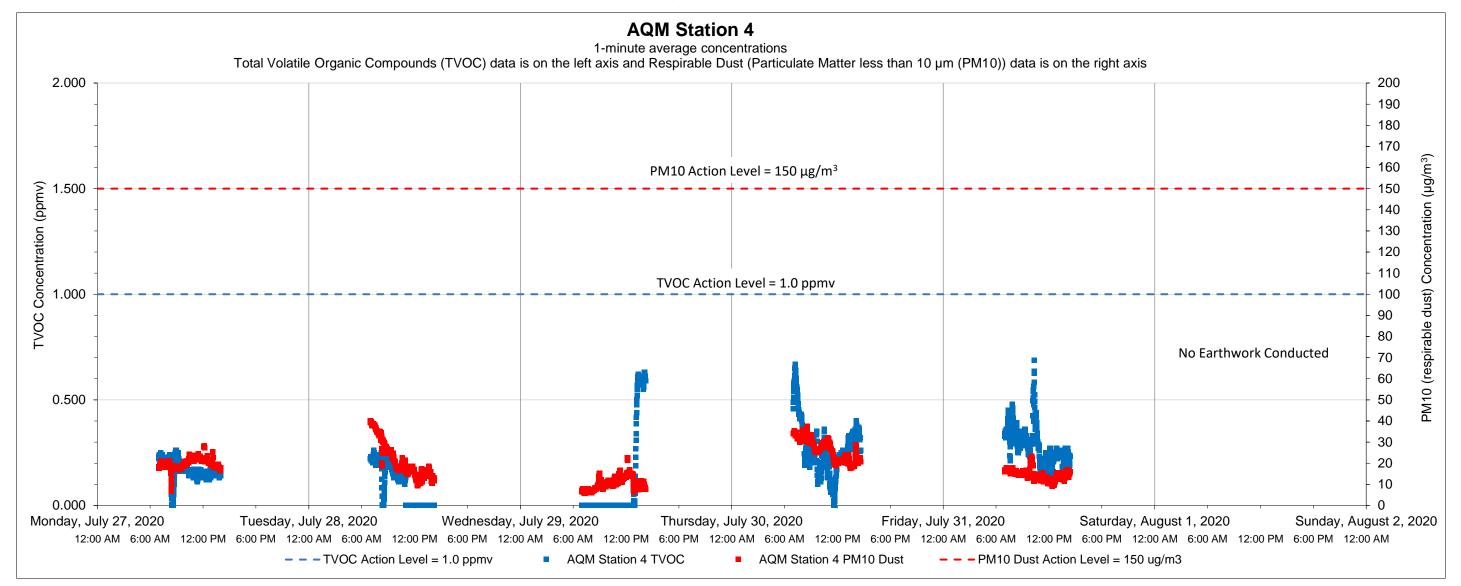
Data Summary Statistics					
TVOCs average concentration	0.01	ppm			
TVOCs maximum concentration	0.18	ppm			
TVOCs action level	1	ppm			
PM10 average concentration	14.68	μg/m³			
PM10 maximum concentration	33.63	μg/m³			
PM10 action level	150	μg/m³			

- 1) Transient readings were conducted over a one minute time period. A reading is sustained if it is held for over a five minute time period.
- 2) The location of each AQM Station is presented on the attached summary figure.
- 3) Air quality monitoring performed in accordance with the May 12, 2017 Short Term Response Action Plan (STRAP), the October 11, 2017 STRAP Addendum (including Attachment N Clarifications to the Proposed Air Monitoring Program for STRAP Activities) and the October 27, 2017 Short Term Response Action Approval Letter issued by RIDEM. Monitoring conducted during active STRAP activities.

Liquefaction Facility Project -

STRAP Perimeter Air Quality Monitoring (AQM)

121 Terminal Road / 642 Allens Avenue, Providence, Rhode Island



Date	Time	Constituent	Observed Range of Sustained Readings	Response Actions Performed
None				

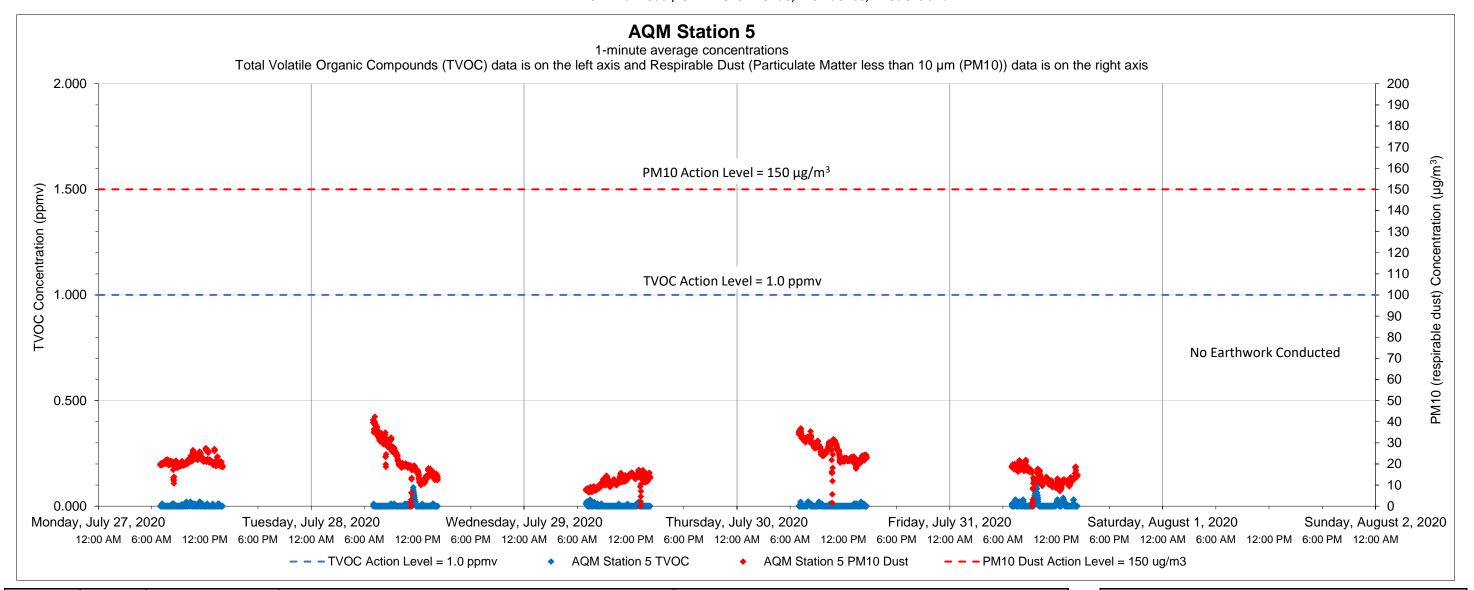
Equipment Notes	
None	

Data Summary Statistics						
TVOCs average concentration	0.18	ppm				
TVOCs maximum concentration	0.69	ppm				
TVOCs action level	1	ppm				
PM10 average concentration	18.45	$\mu g/m^3$				
PM10 maximum concentration	40.05	μg/m³				
PM10 action level	150	μg/m³				

- 1) Transient readings were conducted over a one minute time period. A reading is sustained if it is held for over a five minute time period.
- 2) The location of each AQM Station is presented on the attached summary figure.
- 3) Air quality monitoring performed in accordance with the May 12, 2017 Short Term Response Action Plan (STRAP), the October 11, 2017 STRAP Addendum (including Attachment N Clarifications to the Proposed Air Monitoring Program for STRAP Activities) and the October 27, 2017 Short Term Response Action Approval Letter issued by RIDEM. Monitoring conducted during active STRAP activities.

Liquefaction Facility Project -STRAP Perimeter Air Quality Monitoring (AQM)

121 Terminal Road / 642 Allens Avenue, Providence, Rhode Island



Date	Time	Constituent	Observed Range of Sustained Readings	Response Actions Performed
None				

Equipment Notes	
None	

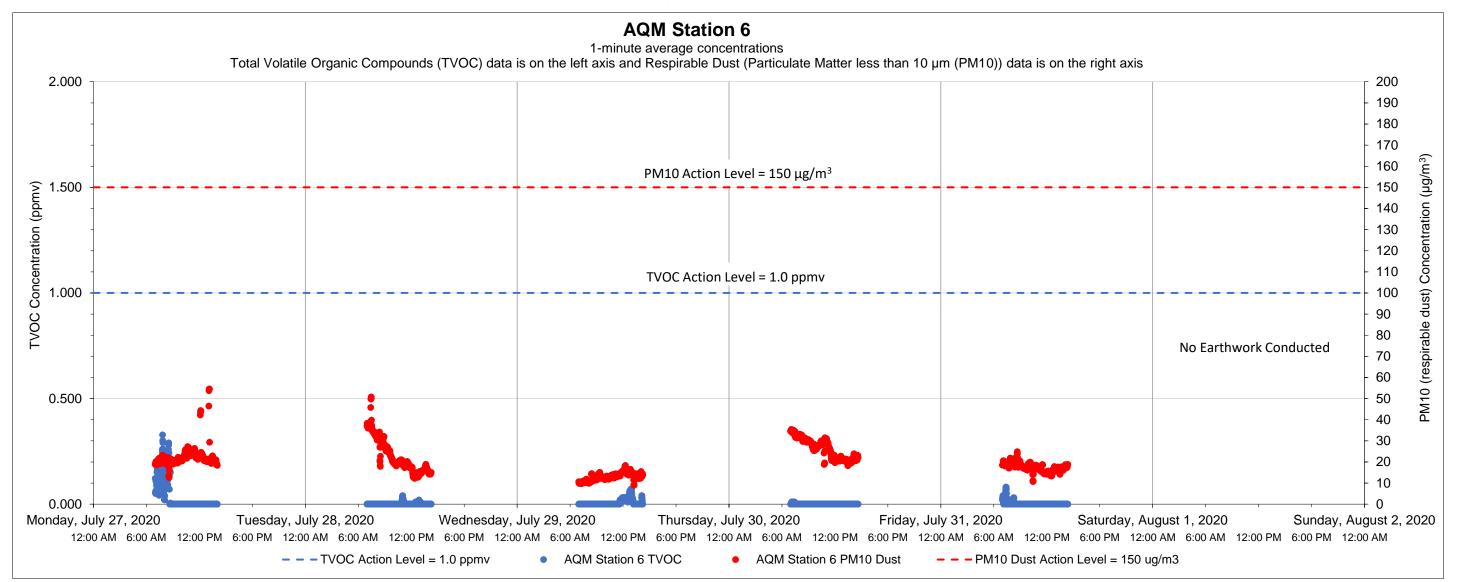
Data Summary Statistics					
TVOCs average concentration	0.00	ppm			
TVOCs maximum concentration	0.12	ppm			
TVOCs action level	1	ppm			
PM10 average concentration	18.83	μg/m³			
PM10 maximum concentration	42.34	μg/m³			
PM10 action level	150	μg/m³			

- 1) Transient readings were conducted over a one minute time period. A reading is sustained if it is held for over a five minute time period.
- 2) The location of each AQM Station is presented on the attached summary figure.
- 3) Air quality monitoring performed in accordance with the May 12, 2017 Short Term Response Action Plan (STRAP), the October 11, 2017 STRAP Addendum (including Attachment N Clarifications to the Proposed Air Monitoring Program for STRAP Activities) and the October 27, 2017 Short Term Response Action Approval Letter issued by RIDEM. Monitoring conducted during active STRAP activities.

Liquefaction Facility Project -

STRAP Perimeter Air Quality Monitoring (AQM)

121 Terminal Road / 642 Allens Avenue, Providence, Rhode Island



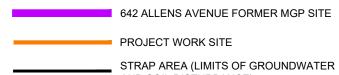
Date	Time	Constituent	Observed Range of Sustained Readings	Response Actions Performed
None				

Equipment Notes	
None	

Data Summary Statistics					
TVOCs average concentration	0.01	ppm			
TVOCs maximum concentration	0.33	ppm			
TVOCs action level	1	ppm			
PM10 average concentration	20.18	μg/m³			
PM10 maximum concentration	54.53	μg/m³			
PM10 action level	150	μg/m³			

- 1) Transient readings were conducted over a one minute time period. A reading is sustained if it is held for over a five minute time period.
- 2) The location of each AQM Station is presented on the attached summary figure.
- 3) Air quality monitoring performed in accordance with the May 12, 2017 Short Term Response Action Plan (STRAP), the October 11, 2017 STRAP Addendum (including Attachment N Clarifications to the Proposed Air Monitoring Program for STRAP Activities) and the October 27, 2017 Short Term Response Action Approval Letter issued by RIDEM. Monitoring conducted during active STRAP activities.



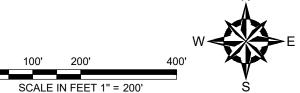


AND SOIL DISTURBANCE)
AIR QUALITY MONITORING (AQM)

AIR QUALITY MONITORING (AQM)
STATION

## REFERENCE NOTES:

- BASE MAP DEVELOPED FROM A GOOGLE
   PROFESSIONAL ELECTRONIC IMAGE FILE. DIGITAL
   AERIAL ORTHOPHOTOGRAPHY WAS PUBLISHED IN
   FEBRUARY 2018.
- 2. SITE BOUNDARIES ARE APPROXIMATE.
- 3. PERIMETER AIR MONITORING PROGRAM CONDUCTED AS DESCRIBED IN THE MAY 12, 2017 SHORT TERM RESPONSE ACTION PLAN (STRAP) AND OCTOBER 11, 2017 STRAP ADDENDUM, WHICH WERE APPROVED BY RIDEM WITH THE OCTOBER 27, 2017 STRAP APPROVAL.



THE INFORMATION SHOWN ON THE DRAWING IS SOLELY FOR USE BY NATIONAL GRID OR THE NATIONAL GRID'S DESIGNATED REPRESENTATIVE FOR THE SPECIFIC PROJECT AND LOCATION IDENTIFIED ON THE DRAWING, THE DRAWING THE RANSFERRED, REUSED, COPIED, OR ALTERED IN ANY MANNER FOR EAT ANY OTHER LOCATION OR FOR ANY OTHER PURPOSE WITHOUT THE PRIOR WRITTEN CONSENT OF 62 AM NATIONAL GRID, ANY TRANSFER, REUSE, OR MODIFICATION TO THE DRAWING BY OTHERS, WITHOUT THE PRIOR WRITTEN EXPRESS CONSENT OF 62A AMD NATIONAL GRID, WILL BE AT THE USER'S SOLE RISK AND WITHOUT ANY R IS K OR LIABLY LITY OF 62A AMD NATIONAL GRID.

NATIONAL GRID LIQUEFACTION FACILITY PERIMETER AIR MONITORING PROGRAM PROVIDENCE, RHODE ISLAND

# Summary Figure Week of 7-27-2020

PREPARED BY:			PREPARED FOR:				
GZA GeoEnvironmental, Inc. Engineers and Scientists www.gza.com			national <b>grid</b>				
PROJ MGR:	SDN	REVIEWED BY:	MSK	CHECKED	BY:	MSK	FIGURE
DESIGNED BY:	SDN	DRAWN BY:	LDT	SCALE:	AS	NOTED	4
DATE:		PROJECT NO		REVISIO	N NO	).	
W/O 7-27-2020		33554.	04		0		SHEET NO