

GZA GeoEnvironmental, Inc.

188 Valley Street, Suite 300

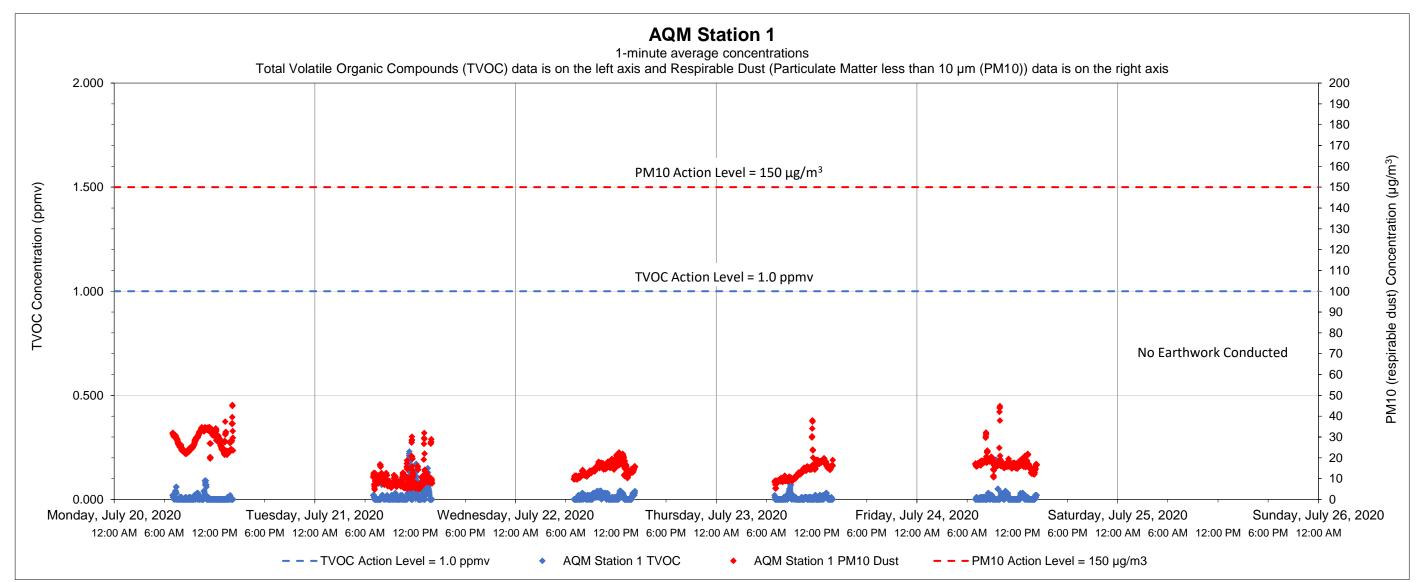
Providence, Rhode Island 02909					Date: 7/2	7/2020	Job No.	03.0033554.04	
101.421.4140 (fax) 401.751.8613					Attention: Mr. Joseph Martella				
						·			
To:	Rhod	e Island Department of Envi	ronment	al Management	Re: Liquefaction Facility Project				
		e of Land Revitalization and			P Perimeter Air Qual		toring (AQM)		
	Mana	gement			121 Terminal Road/ 642 Allens Avenue				
		romenade Street				dence, Rhode Island			
	Provi	dence, Rhode Island 02908			emediation File No.		152		
		<u>'</u>			Site it	emediation rue ivo.	<u> </u>		
Ne ar	e send	ing you:							
		hop Drawings	Х	Attached	Chan	ge Order		Samples	
						8			
		Copy of Letter		Prints	Plans	3		Specifications	
	ι	Under Separate Cover, the fo	ollowing I	tems:	via:				
		,							
low S	hipped:								
		ı Email		Courier	Regula	r Mail	☐ F	Hand Delivered/Picked Up	
<u> </u>	7			ooue.				rana z em er ea, r renea e p	
Desci	ription						-		
Air Q	uality N	1onitoring (AQM) Results –							
Weel		0/2020 (7/20/2020, 7/21/20			d 7/24/2020)				
				n 4 Graph					
				n 5 Graph					
		M Station 3 Graph AC AC AC AC AC AC AC AC AC AC	zivi Statio	n 6 Graph					
	Jui	illiary rigure							
THESE	ARE TR	ANSMITTED as Checked Be	low:						
	For A	pproval	Д	pproved as Submitte	ed	Resubmit Copies	for Appr	oval	
Χ	For Y	our Use	Д	Approved as Noted		Submit Copies fo	r Distribu	ution	
	As Re	equested		eturned for Correction	ons	Return Corrected Prints			
	_	eview and Comment				PRINTS RETURNE	D AFTER	LOAN TO US	
	_	BIDS DUE:							
	1011	5,55 5 6 2.							
Comm	ents:								
Сору	То:	Amy Willoughby - Nationa	al Grid LN	IG LLC	Signed:	Sara Haupt, P.E.			
		William Howard - National Grid LNG LLC				Assistant Project	Manage	r	

TRANSMITTAL

Liquefaction Facility Project -

STRAP Perimeter Air Quality Monitoring (AQM)

121 Terminal Road / 642 Allens Avenue, Providence, Rhode Island



Date	Time	Constituent	Observed Range of Sustained Readings	Response Actions Performed
None				

Equipment Notes	
None	

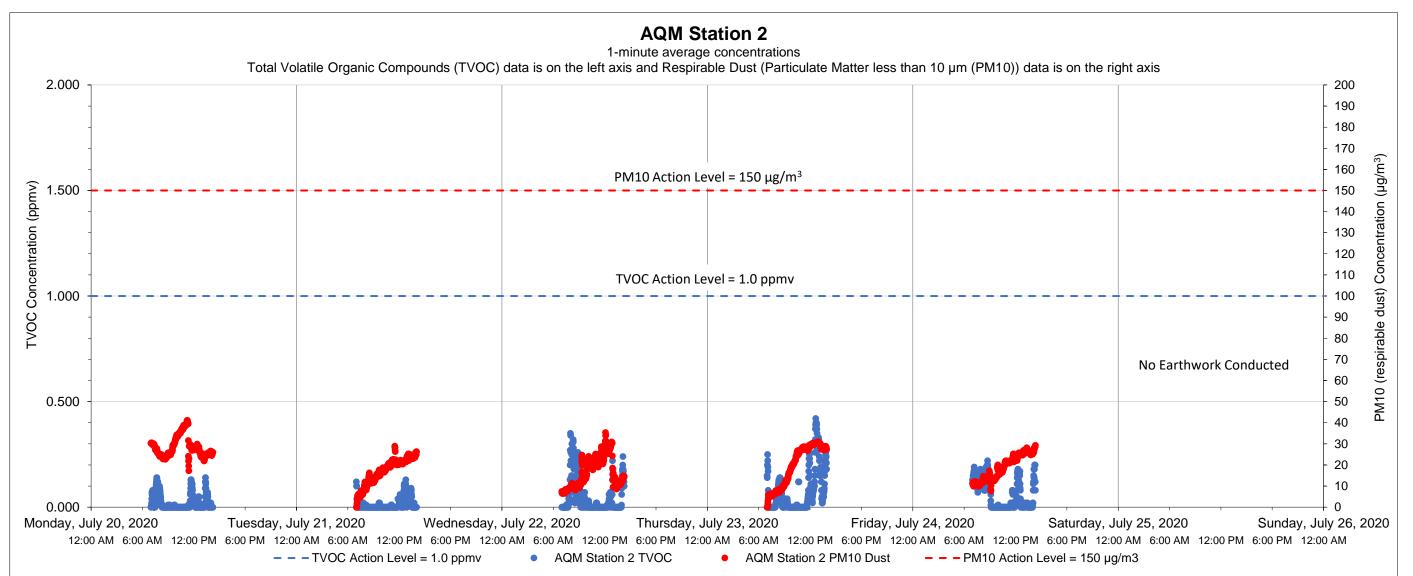
Data Summary Statistics					
TVOCs average concentration	0.01	ppm			
TVOCs maximum concentration	0.23	ppm			
TVOCs action level	1	ppm			
PM10 average concentration	16.70	μg/m³			
PM10 maximum concentration	45.38	μg/m³			
PM10 action level	150	μg/m³			

- 1) Transient readings were conducted over a one minute time period. A reading is sustained if it is held for over a five minute time period.
- 2) The location of each AQM Station is presented on the attached summary figure.
- 3) Air quality monitoring performed in accordance with the May 12, 2017 Short Term Response Action Plan (STRAP), the October 11, 2017 STRAP Addendum (including Attachment N Clarifications to the Proposed Air Monitoring Program for STRAP Activities) and the October 27, 2017 Short Term Response Action Approval Letter issued by RIDEM. Monitoring conducted during active STRAP activities.

Liquefaction Facility Project -

STRAP Perimeter Air Quality Monitoring (AQM)

121 Terminal Road / 642 Allens Avenue, Providence, Rhode Island



Date	Time	Constituent	Observed Range of Sustained Readings	Response Actions Performed
None				

TVOCs average concentration		ppm
TVOCs maximum concentration	0.42	ppm
TVOCs action level	1	ppm
PM10 average concentration	20.08	μg/m³
PM10 maximum concentration	41.11	μg/m³
PM10 action level	150	μg/m ³

Data Summary Statistics

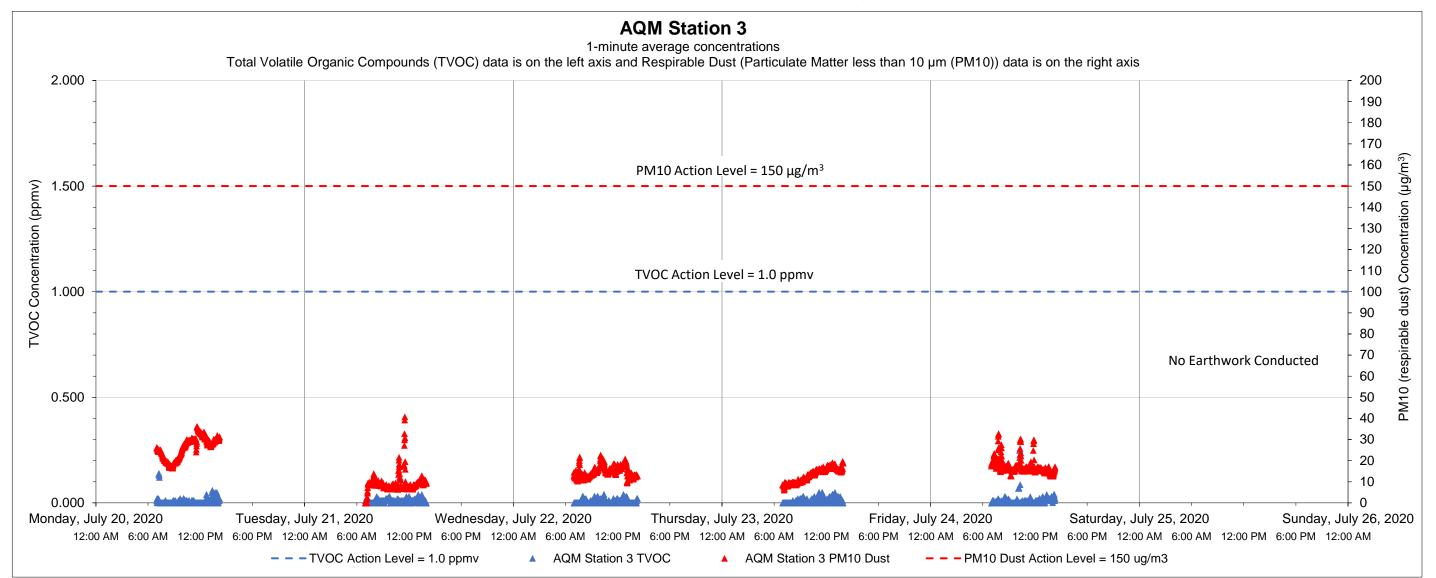
Equipment Notes						
None						

- 1) Transient readings were conducted over a one minute time period. A reading is sustained if it is held for over a five minute time period.
- 2) The location of each AQM Station is presented on the attached summary figure.
- 3) Air quality monitoring performed in accordance with the May 12, 2017 Short Term Response Action Plan (STRAP), the October 11, 2017 STRAP Addendum (including Attachment N Clarifications to the Proposed Air Monitoring Program for STRAP Activities) and the October 27, 2017 Short Term Response Action Approval Letter issued by RIDEM. Monitoring conducted during active STRAP activities.

Liquefaction Facility Project -

STRAP Perimeter Air Quality Monitoring (AQM)

121 Terminal Road / 642 Allens Avenue, Providence, Rhode Island



Date	Time	Constituent	Observed Range of Sustained Readings	Response Actions Performed
None				

Equipment Notes	
None	

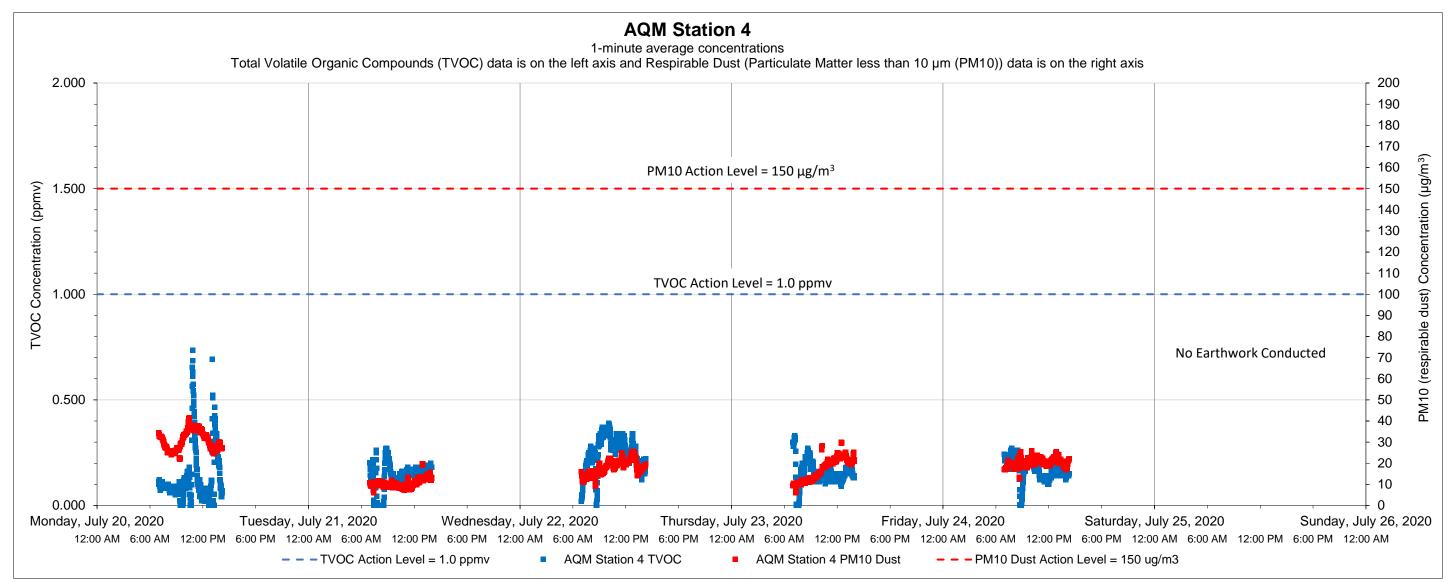
Data Summary Statistics	5	
TVOCs average concentration	0.01	ppm
TVOCs maximum concentration	0.25	ppm
TVOCs action level	1	ppm
PM10 average concentration	16.12	μg/m³
PM10 maximum concentration		μg/m³
PM10 action level	150	μg/m³

- 1) Transient readings were conducted over a one minute time period. A reading is sustained if it is held for over a five minute time period.
- 2) The location of each AQM Station is presented on the attached summary figure.
- 3) Air quality monitoring performed in accordance with the May 12, 2017 Short Term Response Action Plan (STRAP), the October 11, 2017 STRAP Addendum (including Attachment N Clarifications to the Proposed Air Monitoring Program for STRAP Activities) and the October 27, 2017 Short Term Response Action Approval Letter issued by RIDEM. Monitoring conducted during active STRAP activities.

Liquefaction Facility Project -

STRAP Perimeter Air Quality Monitoring (AQM)

121 Terminal Road / 642 Allens Avenue, Providence, Rhode Island



Date	Time	Constituent	Observed Range of Sustained Readings	Response Actions Performed
None				

Equipment Notes	
None	

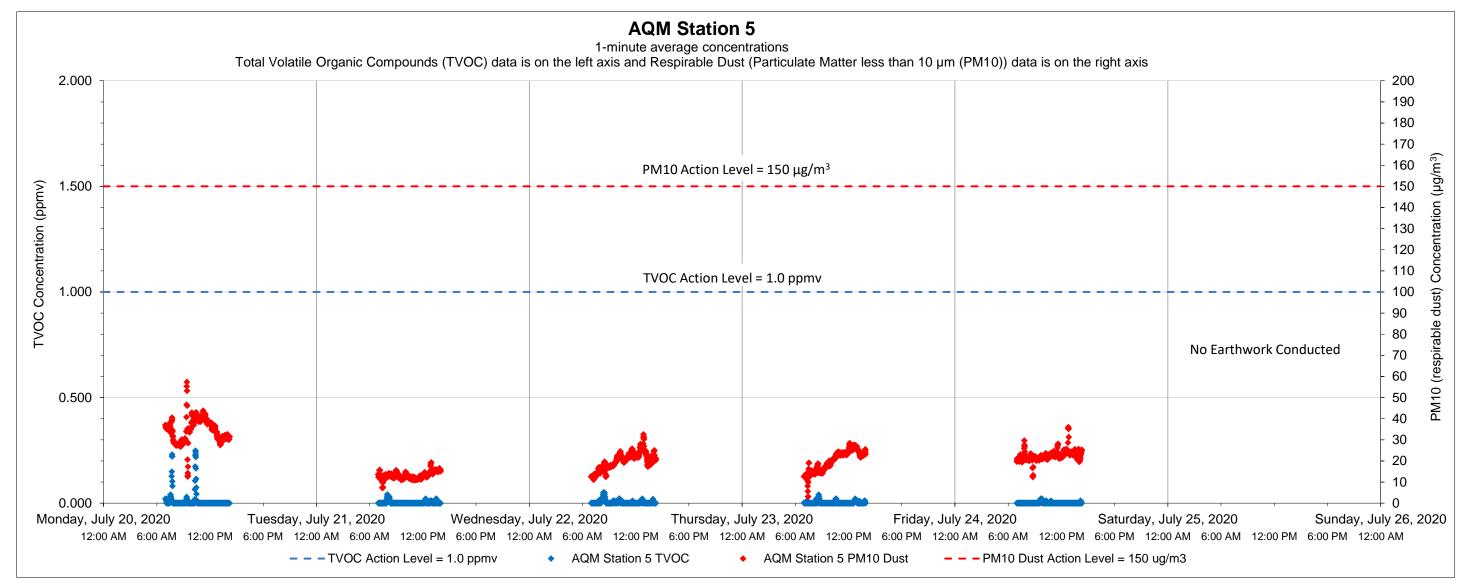
Data Summary Statistics					
TVOCs average concentration	0.17	ppm			
TVOCs maximum concentration	0.73	ppm			
TVOCs action level	1	ppm			
PM10 average concentration	19.26	μg/m³			
PM10 maximum concentration	41.33	μg/m³			
PM10 action level	150	μg/m³			

- 1) Transient readings were conducted over a one minute time period. A reading is sustained if it is held for over a five minute time period.
- 2) The location of each AQM Station is presented on the attached summary figure.
- 3) Air quality monitoring performed in accordance with the May 12, 2017 Short Term Response Action Plan (STRAP), the October 11, 2017 STRAP Addendum (including Attachment N Clarifications to the Proposed Air Monitoring Program for STRAP Activities) and the October 27, 2017 Short Term Response Action Approval Letter issued by RIDEM. Monitoring conducted during active STRAP activities.

Liquefaction Facility Project -

STRAP Perimeter Air Quality Monitoring (AQM)

121 Terminal Road / 642 Allens Avenue, Providence, Rhode Island



Date	Time	Constituent	Observed Range of Sustained Readings	Response Actions Performed
None				


Equipment Notes	
None	

Data Summary Statistics					
TVOCs average concentration	0.00	ppm			
TVOCs maximum concentration	0.25	ppm			
TVOCs action level	1	ppm			
PM10 average concentration	21.94	μg/m³			
PM10 maximum concentration		μg/m ³			
PM10 action level	150	μg/m³			

- 1) Transient readings were conducted over a one minute time period. A reading is sustained if it is held for over a five minute time period.
- 2) The location of each AQM Station is presented on the attached summary figure.
- 3) Air quality monitoring performed in accordance with the May 12, 2017 Short Term Response Action Plan (STRAP), the October 11, 2017 STRAP Addendum (including Attachment N Clarifications to the Proposed Air Monitoring Program for STRAP Activities) and the October 27, 2017 Short Term Response Action Approval Letter issued by RIDEM. Monitoring conducted during active STRAP activities.

Sunday, July 26, 2020

Liquefaction Facility Project -STRAP Perimeter Air Quality Monitoring (AQM)



Thursday, July 23, 2020

12:00 AM 6:00 AM 12:00 PM 6:00 PM 12:00 AM 6:00 AM 6:00 AM 12:00 AM 6:00 AM 6:0

AQM Station 6 PM10 Dust

Date	Time	Constituent	Observed Range of Sustained Readings	Response Actions Performed
None				

Wednesday, July 22, 2020

AQM Station 6 TVOC

TVOCs average concentration	0.08	ppm
TVOCs maximum concentration	0.46	ppm
TVOCs action level	1	ppm
PM10 average concentration	21.61	μg/m³
PM10 maximum concentration	121.82	μg/m³
PM10 action level	150	μg/m³

Data Summary Statistics

Saturday, July 25, 2020

- - PM10 Dust Action Level = 150 ug/m3

Friday, July 24, 2020

Equipment Notes	
None	

Notes:

0.000

Monday, July 20, 2020

1) Transient readings were conducted over a one minute time period. A reading is sustained if it is held for over a five minute time period.

- - TVOC Action Level = 1.0 ppmv

2) The location of each AQM Station is presented on the attached summary figure.

Tuesday, July 21, 2020

3) Air quality monitoring performed in accordance with the May 12, 2017 Short Term Response Action Plan (STRAP), the October 11, 2017 STRAP Addendum (including Attachment N - Clarifications to the Proposed Air Monitoring Program for STRAP Activities) and the October 27, 2017 Short Term Response Action Approval Letter issued by RIDEM. Monitoring conducted during active STRAP activities.



STRAP AREA (LIMITS OF GROUNDWATER AND SOIL DISTURBANCE)

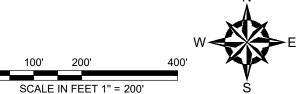
AIR QUALITY MONITORING (AQM)
STATION

PROJECT WORK SITE

642 ALLENS AVENUE FORMER MGP SITE

REFERENCE NOTES:

- BASE MAP DEVELOPED FROM A GOOGLE
 PROFESSIONAL ELECTRONIC IMAGE FILE. DIGITAL
 AERIAL ORTHOPHOTOGRAPHY WAS PUBLISHED IN
 FEBRUARY 2018.
- 2. SITE BOUNDARIES ARE APPROXIMATE.
- 3. PERIMETER AIR MONITORING PROGRAM CONDUCTED AS DESCRIBED IN THE MAY 12, 2017 SHORT TERM RESPONSE ACTION PLAN (STRAP) AND OCTOBER 11, 2017 STRAP ADDENDUM, WHICH WERE APPROVED BY RIDEM WITH THE OCTOBER 27, 2017 STRAP APPROVAL.



NATIONAL GRID LIQUEFACTION FACILITY PERIMETER AIR MONITORING PROGRAM PROVIDENCE, RHODE ISLAND

Summary Figure Week of 7-20-2020

PREPARED BY:				PREPARED FOR:			
GZA GeoEnvironmental, Inc. Engineers and Scientists www.gza.com			national grid				
PROJ MGR:	SDN	REVIEWED BY:	MSK	CHECKED	BY:	MSK	FIGURE
DESIGNED BY:	SDN	DRAWN BY:	LDT	SCALE:	AS	NOTED	4
DATE:		PROJECT NO	١.	REVISIO	N NO	Э.	
W/O 7 20 2020		33554.0	04		0		SHEET NO