

# GZA GeoEnvironmental, Inc.

188 Valley Street, Suite 300

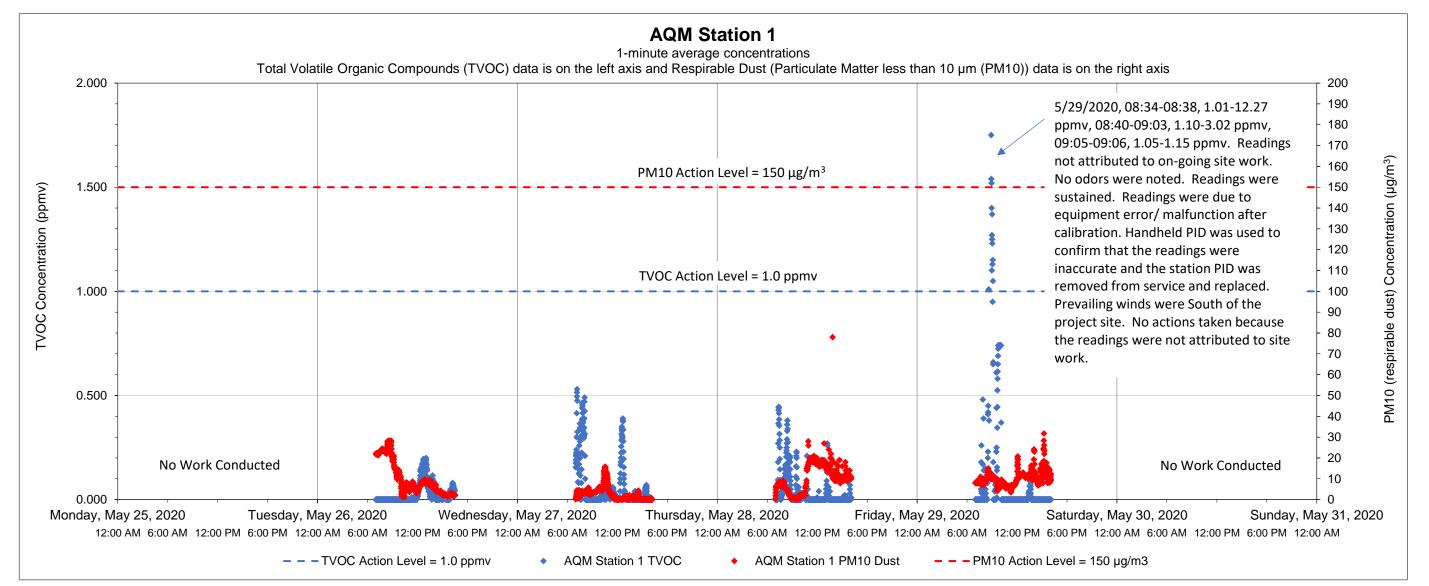
| Providence, Rhode Island 02909 |   |                              |  |                          | Dat                               | e: 6/01/  | 2020                    | Job No   | o. 03.0033554.04         |  |
|--------------------------------|---|------------------------------|--|--------------------------|-----------------------------------|---|-------------------------|----------|--------------------------|--|
|                                |   | 0 (fax) 401.751.8613         |  |                          | Attention: Mr. Joseph Martella    |   |                         |          |                          |  |
|                                |   | ()                           |  |                          |                                   |   |                         |          |                          |  |
|                                |   |                              |  |                          |                                   |   |                         |          |                          |  |
| To:                            | Rhode   | e Island Department of Envi  | ronmenta                                       | l Management             | Re: Liquefaction Facility Project |   |                         |          |                          |  |
|                                | Office of Land Revitalization and Sustainable Materials |                              |  |                          |                                   | STRAP Perimeter Air Quality Monitoring (AQM)                  |                         |          |                          |  |
|                                | Management 235 Promenade Street                         |                              |  |                          |                                   | 121 Terminal Road/ 642 Allens Avenue Providence, Rhode Island |                         |          |                          |  |
|                                |   |                              |  |                          |                                   |   |                         |          |                          |  |
|                                | Providence, Rhode Island 02908                          |                              | 1  |                          | mediation File No.                | SR-28-1   | 152                     |          |                          |  |
|                                |   |                              |  |                          |                                   |   |                         |          | -                        |  |
|                                |   |                              |  |                          |                                   |   |                         |          |                          |  |
| Ne ar                          | e send  | ing you:                     |  |                          |                                   |   |                         |          |                          |  |
|                                | S   | hop Drawings                 | Х  | Attached                 |                                   | Change  | e Order                 |          | Samples                  |  |
|                                |   |                              | <u>,                                      </u> | _                        | <u>-</u>                          | -   |                         |          |                          |  |
|                                | C   | opy of Letter                |  | Prints                   |                                   | Plans   |                         |          | Specifications           |  |
|                                |   |                              |  |                          |                                   |   |                         |          |                          |  |
|                                | l   | Inder Separate Cover, the fo | llowing It                                     | ems:                     |                                   | via:  |                         |          |                          |  |
|                                |   |                              |  |                          |                                   |   |                         |          |                          |  |
| low S                          | hipped:   |                              |  |                          |                                   |   |                         |          |                          |  |
|                                | X Via   | Email                        |  | Courier                  |                                   | Regular I   | Mail                    |          | Hand Delivered/Picked Up |  |
| _                              |   |                              |  |                          |                                   |   |                         |          |                          |  |
|                                | ription   | 1onitoring (AQM) Results –   |  |                          |                                   |   |                         |          |                          |  |
|                                |   | 5/2020 (5/26/2020, 5/27/20   | 120. 5/28/                                     | 2020 and 5/29/202        | 20)                               |   |                         |          |                          |  |
| ****                           |   |                              | M Station                                      |                          | _0,                               |   |                         |          |                          |  |
|                                |   |                              | M Station                                      |                          |                                   |   |                         |          |                          |  |
|                                |   |                              | (M Station                                     | n 6 Graph                |                                   |   |                         |          |                          |  |
|                                | Sur   | mmary Figure                 |  |                          |                                   |   |                         |          |                          |  |
|                                |   |                              |  |                          |                                   |   |                         |          |                          |  |
|                                |   |                              |  |                          |                                   |   |                         |          |                          |  |
| THESE                          | ARE TR  | ANSMITTED as Checked Be      | low:   |                          |                                   |   |                         |          |                          |  |
|                                |   | pproval                      |  | oproved as Submitt       | ed                                |   | Resubmit Copies         | for App  | roval                    |  |
| Х                              | _   | our Use                      |  | oproved as Noted         |                                   | Submit Copies for Distribution                                |                         |          |                          |  |
|                                | _   | equested                     |  | eturned for Correct      | ions                              |   | Return Corrected Prints |          |                          |  |
|                                | _   | eview and Comment            |  | Netarilea for correction |                                   |   | PRINTS RETURNE          |          |                          |  |
|                                |   | BIDS DUE:                    |  |                          |                                   |   |                         |          |                          |  |
|                                | TOIL  | 5155 501.                    |  |                          |                                   |   |                         |          |                          |  |
|                                |   |                              |  |                          |                                   |   |                         |          |                          |  |
| Comm                           | ents:   |                              |  |                          |                                   |   |                         |          |                          |  |
|                                |   |                              |  |                          |                                   |   |                         |          |                          |  |
|                                |   |                              |  |                          |                                   |   |                         |          |                          |  |
|                                |   |                              |  |                          |                                   |   |                         |          |                          |  |
|                                | _   |                              |  |                          |                                   |   |                         |          |                          |  |
| Сору                           | То:   | Amy Willoughby - Nationa     |  |                          | Sigr                              | ned:  | Sara Haupt, P.E.        | N 4 = :  |                          |  |
|                                |   | William Howard - Nationa     | ıı Grid LN(                                    | J LLC                    |                                   |   | Assistant Project       | ivianage | er                       |  |
|                                |   |                              |  |                          |                                   |   |                         |          |                          |  |

**TRANSMITTAL** 

Liquefaction Facility Project -

STRAP Perimeter Air Quality Monitoring (AQM)

121 Terminal Road / 642 Allens Avenue, Providence, Rhode Island



| Date      | Time        | Constituent | Observed Range of Sustained Readings | Response Actions Performed                        |
|-----------|-------------|-------------|--------------------------------------|---|
| 5/29/2020 | 08:40-09:03 | TVOC        | 1.10 - 3.02 ppmv                     | No actions, readings not attributed to site work. |
|           |             |             |                                      |   |
|           |             |             |                                      |   |

| Equipment Notes  |
|--|
| Station 1 PID experienced malfunctioning after calibration on 5/29/2020. |
|  |

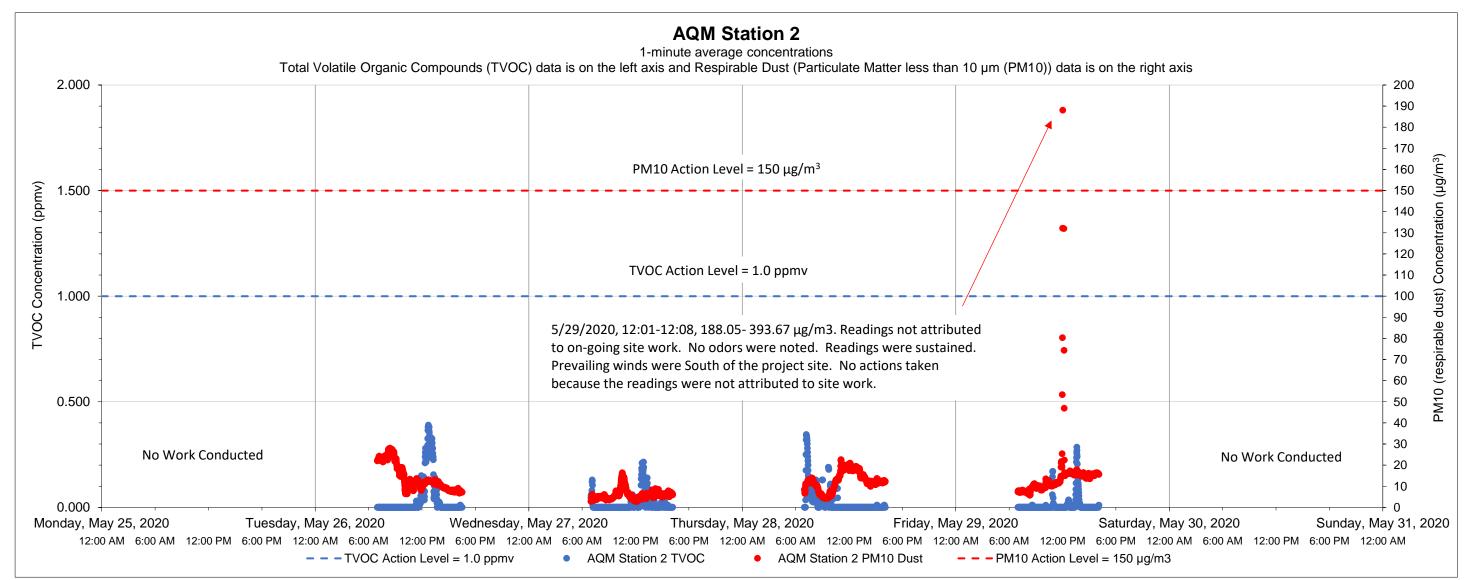
| Data Sı             | ummary S   | tatistics |       |
|---------------------|------------|-----------|-------|
| TVOCs average conce | 0.08       | ppm       |       |
| TVOCs maximum cor   | centration | 12.27     | ppm   |
| TVOCs action level  | 1          | ppm       |       |
| PM10 average conce  | 8.21       | μg/m³     |       |
| PM10 maximum con    | 78.00      | μg/m³     |       |
| PM10 action level   |            | 150       | μg/m³ |

- 1) Transient readings were conducted over a one minute time period. A reading is sustained if it is held for over a five minute time period.
- 2) The location of each AQM Station is presented on the attached summary figure.
- 3) Air quality monitoring performed in accordance with the May 12, 2017 Short Term Response Action Plan (STRAP), the October 11, 2017 STRAP Addendum (including Attachment N Clarifications to the Proposed Air Monitoring Program for STRAP Activities) and the October 27, 2017 Short Term Response Action Approval Letter issued by RIDEM. Monitoring conducted during active STRAP activities.

Liquefaction Facility Project -

STRAP Perimeter Air Quality Monitoring (AQM)

121 Terminal Road / 642 Allens Avenue, Providence, Rhode Island



| Date | Time        | Constituent | Observed Range of Sustained Readings | Response Actions Performed                        |
|------|-------------|-------------|--------------------------------------|---|
| None | 12:01-12:08 | Dust        | 188.05-393.67 μg/m3                  | No actions, readings not attributed to site work. |
|      |             |             |                                      |   |
|      |             |             |                                      |   |

| Equipment Notes |  |
|-----------------|--|
|                 |  |
|                 |  |

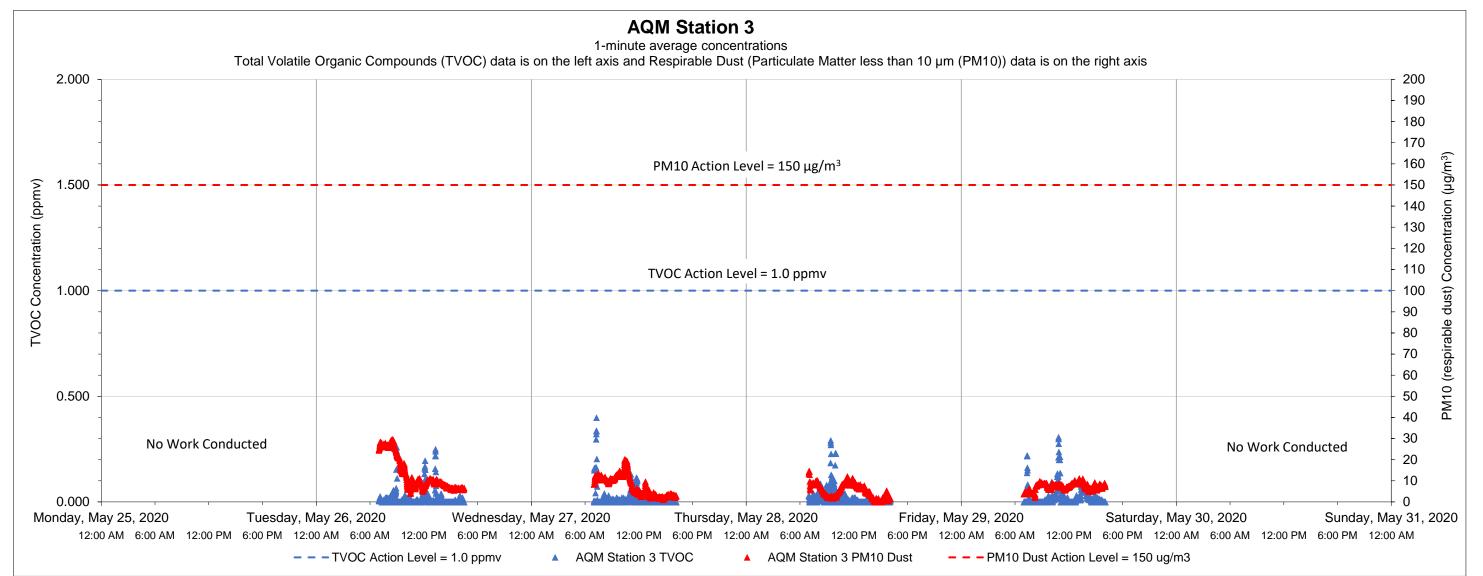
| Data Summary St             | atistics |       |
|-----------------------------|----------|-------|
| TVOCs average concentration | 0.02     | ppm   |
| TVOCs maximum concentration | 0.39     | ppm   |
| TVOCs action level          | 1        | ppm   |
| PM10 average concentration  | 12.45    | μg/m³ |
| PM10 maximum concentration  |          |       |
| PM10 action level           | 150      | μg/m³ |

- 1) Transient readings were conducted over a one minute time period. A reading is sustained if it is held for over a five minute time period.
- 2) The location of each AQM Station is presented on the attached summary figure.
- 3) Air quality monitoring performed in accordance with the May 12, 2017 Short Term Response Action Plan (STRAP), the October 11, 2017 STRAP Addendum (including Attachment N Clarifications to the Proposed Air Monitoring Program for STRAP Activities) and the October 27, 2017 Short Term Response Action Approval Letter issued by RIDEM. Monitoring conducted during active STRAP activities.

Liquefaction Facility Project -

STRAP Perimeter Air Quality Monitoring (AQM)

121 Terminal Road / 642 Allens Avenue, Providence, Rhode Island



| Date | Time | Constituent | Observed Range of Sustained Readings | Response Actions Performed |
|------|------|-------------|--------------------------------------|----------------------------|
| None |      |             |                                      |                            |
|      |      |             |                                      |                            |
|      |      |             |                                      |                            |

| Equipment Notes |  |
|-----------------|--|
| None            |  |
|                 |  |

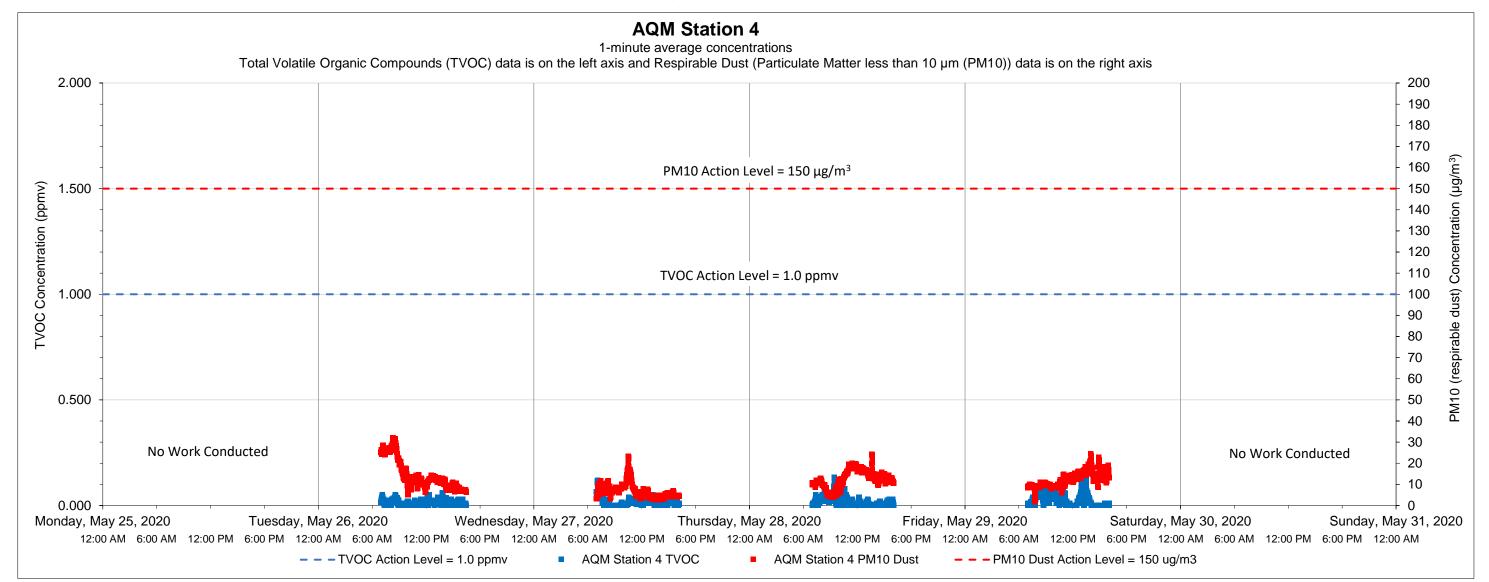
| Data Summary St             | atistics |       |
|-----------------------------|----------|-------|
| TVOCs average concentration | 0.02     | ppm   |
| TVOCs maximum concentration | 0.40     | ppm   |
| TVOCs action level          | 1        | ppm   |
| PM10 average concentration  | 8.32     | μg/m³ |
| PM10 maximum concentration  |          | μg/m³ |
| PM10 action level           | 150      | μg/m³ |

- 1) Transient readings were conducted over a one minute time period. A reading is sustained if it is held for over a five minute time period.
- 2) The location of each AQM Station is presented on the attached summary figure.
- 3) Air quality monitoring performed in accordance with the May 12, 2017 Short Term Response Action Plan (STRAP), the October 11, 2017 STRAP Addendum (including Attachment N Clarifications to the Proposed Air Monitoring Program for STRAP Activities) and the October 27, 2017 Short Term Response Action Approval Letter issued by RIDEM. Monitoring conducted during active STRAP activities.

Liquefaction Facility Project -

STRAP Perimeter Air Quality Monitoring (AQM)

121 Terminal Road / 642 Allens Avenue, Providence, Rhode Island



| Date | Time | Constituent | Observed Range of Sustained Readings | Response Actions Performed |
|------|------|-------------|--------------------------------------|----------------------------|
| None |      |             |                                      |                            |
|      |      |             |                                      |                            |
|      |      |             |                                      |                            |

| Equipment Notes |  |
|-----------------|--|
| None            |  |
|                 |  |

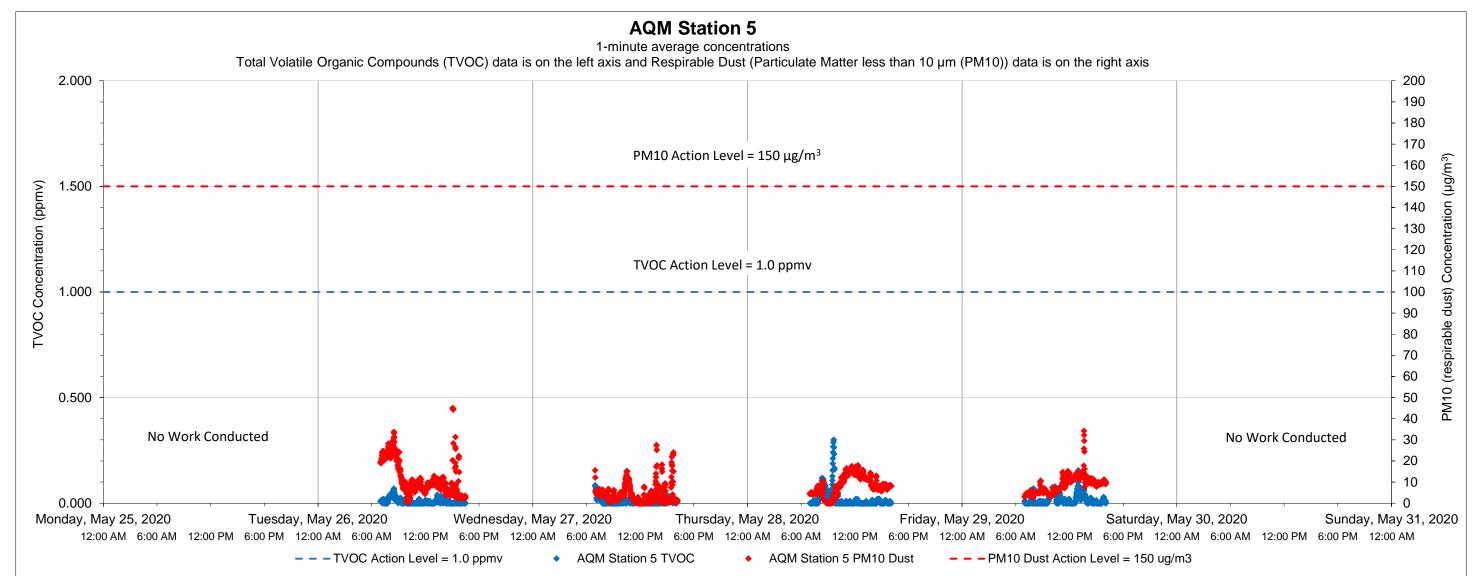
| Data Summary Statistics     |       |       |  |  |
|-----------------------------|-------|-------|--|--|
| TVOCs average concentration | 0.02  | ppm   |  |  |
| TVOCs maximum concentration | 0.16  | ppm   |  |  |
| TVOCs action level          | 1     | ppm   |  |  |
| PM10 average concentration  | 11.47 | μg/m³ |  |  |
| PM10 maximum concentration  |       | μg/m³ |  |  |
| PM10 action level           | 150   | μg/m³ |  |  |

- 1) Transient readings were conducted over a one minute time period. A reading is sustained if it is held for over a five minute time period.
- 2) The location of each AQM Station is presented on the attached summary figure.
- 3) Air quality monitoring performed in accordance with the May 12, 2017 Short Term Response Action Plan (STRAP), the October 11, 2017 STRAP Addendum (including Attachment N Clarifications to the Proposed Air Monitoring Program for STRAP Activities) and the October 27, 2017 Short Term Response Action Approval Letter issued by RIDEM. Monitoring conducted during active STRAP activities.

Liquefaction Facility Project -

STRAP Perimeter Air Quality Monitoring (AQM)

121 Terminal Road / 642 Allens Avenue, Providence, Rhode Island



| Date | Time | Constituent | Observed Range of Sustained Readings | Response Actions Performed |
|------|------|-------------|--------------------------------------|----------------------------|
| None |      |             |                                      |                            |
|      |      |             |                                      |                            |
|      |      |             |                                      |                            |

| Equipment Notes |  |
|-----------------|--|
| None            |  |
|                 |  |

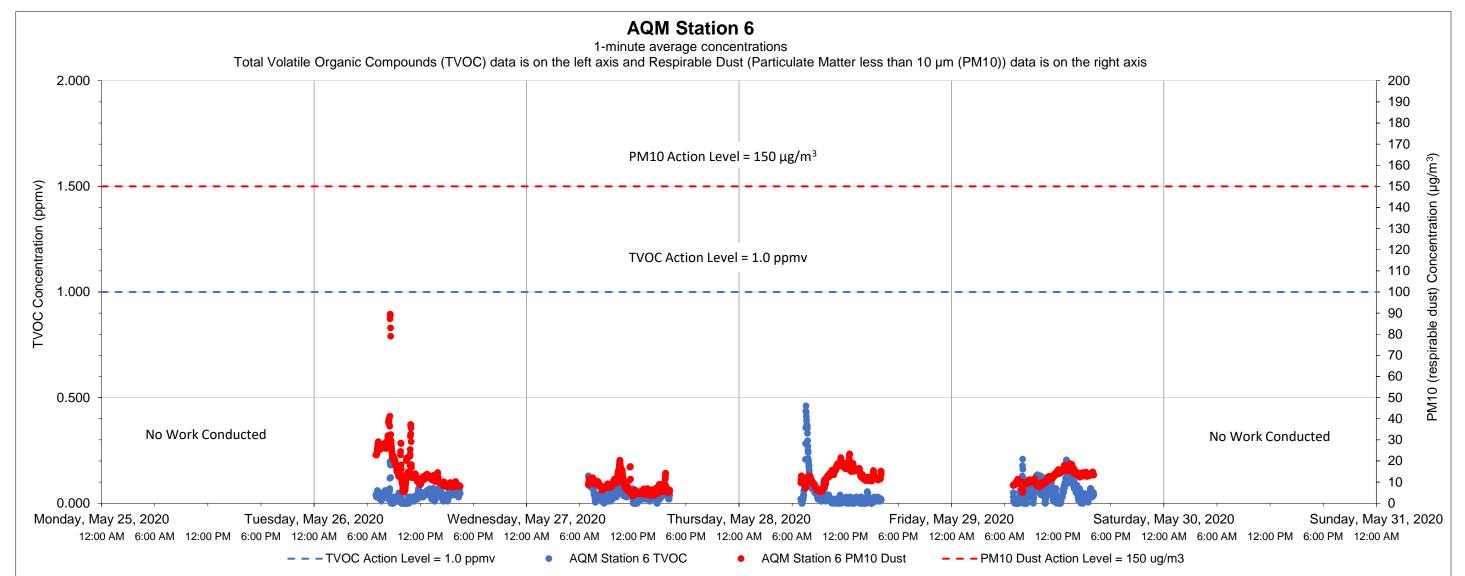
| Data Summary Statistics     |       |                   |  |  |  |
|-----------------------------|-------|-------------------|--|--|--|
| TVOCs average concentration | 0.01  | ppm               |  |  |  |
| TVOCs maximum concentration | 0.30  | ppm               |  |  |  |
| TVOCs action level          | 1     | ppm               |  |  |  |
| PM10 average concentration  | 8.19  | μg/m <sup>3</sup> |  |  |  |
| PM10 maximum concentration  | 45.05 | μg/m³             |  |  |  |
| PM10 action level           | 150   | μg/m³             |  |  |  |

- 1) Transient readings were conducted over a one minute time period. A reading is sustained if it is held for over a five minute time period.
- 2) The location of each AQM Station is presented on the attached summary figure.
- 3) Air quality monitoring performed in accordance with the May 12, 2017 Short Term Response Action Plan (STRAP), the October 11, 2017 STRAP Addendum (including Attachment N Clarifications to the Proposed Air Monitoring Program for STRAP Activities) and the October 27, 2017 Short Term Response Action Approval Letter issued by RIDEM. Monitoring conducted during active STRAP activities.

Liquefaction Facility Project -

STRAP Perimeter Air Quality Monitoring (AQM)

121 Terminal Road / 642 Allens Avenue, Providence, Rhode Island



| Date | Time | Constituent | Observed Range of Sustained Readings | Response Actions Performed |
|------|------|-------------|--------------------------------------|----------------------------|
| None |      |             |                                      |                            |
|      |      |             |                                      |                            |
|      |      |             |                                      |                            |

| <b>Equipment Notes</b> |  |  |
|------------------------|--|--|
| None                   |  |  |
|                        |  |  |

| Data Summary Statistics     |       |       |  |  |  |
|-----------------------------|-------|-------|--|--|--|
| TVOCs average concentration | 0.04  | ppm   |  |  |  |
| TVOCs maximum concentration | 0.46  | ppm   |  |  |  |
| TVOCs action level          | 1     | ppm   |  |  |  |
| PM10 average concentration  | 12.24 | μg/m³ |  |  |  |
| PM10 maximum concentration  | 89.52 | μg/m³ |  |  |  |
| PM10 action level           | 150   | μg/m³ |  |  |  |

- 1) Transient readings were conducted over a one minute time period. A reading is sustained if it is held for over a five minute time period.
- 2) The location of each AQM Station is presented on the attached summary figure.
- 3) Air quality monitoring performed in accordance with the May 12, 2017 Short Term Response Action Plan (STRAP), the October 11, 2017 STRAP Addendum (including Attachment N Clarifications to the Proposed Air Monitoring Program for STRAP Activities) and the October 27, 2017 Short Term Response Action Approval Letter issued by RIDEM. Monitoring conducted during active STRAP activities.



BASE MAP DEVELOPED FROM A GOOGLE PROFESSIONAL ELECTRONIC IMAGE FILE. DIGITAL AERIAL ORTHOPHOTOGRAPHY WAS PUBLISHED IN FEBRUARY 2018.

642 ALLENS AVENUE FORMER MGP SITE

STRAP AREA (LIMITS OF GROUNDWATER

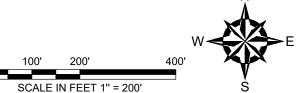
AIR QUALITY MONITORING (AQM)

PROJECT WORK SITE

STATION

AND SOIL DISTURBANCE)

- 2. SITE BOUNDARIES ARE APPROXIMATE.
- PERIMETER AIR MONITORING PROGRAM CONDUCTED AS DESCRIBED IN THE MAY 12, 2017 SHORT TERM RESPONSE ACTION PLAN (STRAP) AND OCTOBER 11, 2017 STRAP ADDENDUM, WHICH WERE APPROVED BY RIDEM WITH THE OCTOBER 27, 2017 STRAP APPROVAL.



THE INFORMATION SHOWN ON THE DRAWING IS SOLELY FOR USE BY NATIONAL GRID OR THE NATIONAL GRID'S DESIGNATED REPRESENTATIVE FOR THE SPECIFIC PROJECT AND LOCATION IDENTIFIED ON THE DRAWING. THE DRAWING THE DRAWING THE DRAWING THE DRAWING THE USE AT ANY OTHER LOCATION OR FOR ANY OTHER PURPOSE WITHOUT THE PRIOR WRITTEN CONSENT OF 62A AND ANTONAL GRID, ANY TRANSFER, REUSE, OR MODIFICATION TO THE DRAWING BY OTHERS, WITHOUT THE PRIOR WRITTEN EXPRESS CONSENT OF 62A AND NATIONAL GRID, WILL BE AT THE USER'S SOLE RISK AND WITHOUT ANY R IS K OR LIABLY LITY OF 62A AND NATIONAL GRID.

NATIONAL GRID LIQUEFACTION FACILITY PERIMETER AIR MONITORING PROGRAM PROVIDENCE, RHODE ISLAND

# Summary Figure Week of 5-25-2020

| PREPARED BY:  |     |              |                      | PREPARED FOR: |          |          |
|---|-----|--------------|----------------------|---------------|----------|----------|
| GZA GeoEnvironmental, Inc.<br>Engineers and Scientists<br>www.gza.com |     |              | national <b>grid</b> |               |          |          |
| PROJ MGR:   | SDN | REVIEWED BY: | MSK                  | CHECKED       | BY: MSK  | FIGURE   |
| DESIGNED BY:  | SDN | DRAWN BY:    | LDT                  | SCALE:        | AS NOTED | 1 1      |
| DATE:   |     | PROJECT NO   |                      | REVISIO       | N NO.    | 1 1      |
| W/O 5-18-20   | 20  | 33554.0      | 04                   |               | 0        | SHEET NO |