



Department of Environmental Management

Office of Compliance & Inspection

2011 Annual Report

Contents

| Who We Are | |
|--------------------------|--|
| What We Do3 | |
| Staffing4 | |
| Complaint Response5 | |
| Compliance Monitoring | |
| Enforcement Response | |
| Informal Enforcement | |
| Formal Enforcement | |
| Administrative Penalties | |
| Consent Agreements | |
| Superior Court Activity | |
| Environmental Results | |
| Training44 | |
| Appendices | |
| | |

Cover: Aerial photograph of the Central landfill in Johnston, RI that was the source of major odors in late Fall and early Winter 2011

Photograph courtesy of Rhode Island Resource Recovery Corporation

Who We Are

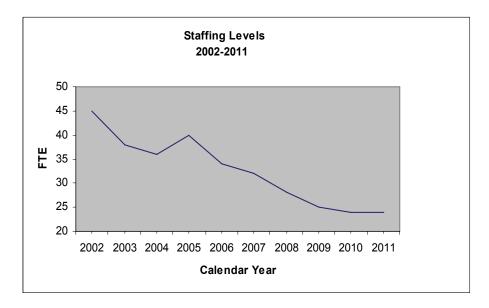
The Office of Compliance and Inspection (OC&I) is within the Rhode Island
Department of Environmental Management (RIDEM) Bureau of Environmental Protection and
is responsible for regulatory compliance and enforcement for the following
programs: Air Pollution, Dam Safety, Freshwater Wetlands, Hazardous Waste,
Onsite Wastewater Treatment Systems (i.e., Septic Systems), Solid and Medical Waste,
Underground and Leaking Underground Storage Tanks, and Water Pollution.

What We Do

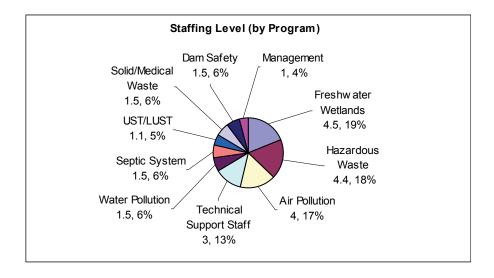
OC&I investigates citizens' complaints regarding alleged environmental violations and performs compliance monitoring inspections to determine compliance with environmental statutes and RIDEM regulations. OC&I issues informal or formal enforcement actions for violations that are identified and tracks compliance until environmental violations are corrected. Informal enforcement includes those actions that do not result in an enforceable order or assessment of a penalty. Formal enforcement is usually in the form of a Notice of Violation (NOV). Each NOV advises the responsible party of the alleged facts that support the violation, the statutes and regulations that are alleged to have been violated, the requirements to meet compliance and usually include an administrative penalty. The requirements to meet compliance are set forth in the order portion of the NOV. Not all OC&I programs focus on compliance and enforcement activities in the same way. For example, one program may spend considerable time on citizens' complaint response while another may spend most of its time on compliance monitoring. In fact, much of our compliance and enforcement effort is a team approach, either internally in the office or externally with other RIDEM divisions and offices. In many cases, our activities are coordinated with other offices at RIDEM including the Offices of Air Resources, Emergency Response, Water Resources, Waste Management and Legal Services and Division of Law Enforcement. Under some circumstances, we support the Office of Criminal Investigation and assist them with sampling, regulatory interpretation, and expert witness testimony. In many cases, we are in close communication with the Environmental Protection Agency (EPA) since RIDEM has specific authority delegated under federal regulations regarding air, water, underground and leaking underground storage tanks and hazardous waste.

Staffing

The OC&I had a working staff of 24 full time equivalents (FTEs) throughout 2011. The staffing level from 2002 through 2011 is illustrated by the graph below¹.



The FTEs assigned to each program (by number and percentage) at the end of 2011 is illustrated by the chart below.

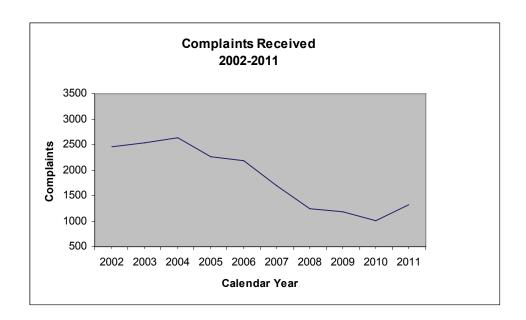


¹ In 2006 5 FTEs responsible for responding to releases of petroleum, hazardous materials and hazardous waste were formally transferred from OC&I to a newly created Office of Emergency Response.

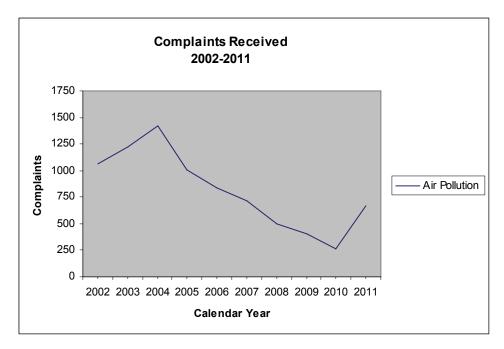
Complaint Response

As noted earlier, OC&I is involved in extensive citizens' complaint related work. In 2011 OC&I received 1332 citizens' complaints. This is an increase of 330 from the 1002 citizens' complaints received in 2010 and reverses a downward trend that began in 2004, as illustrated by the graph below.

The increase is largely due to a sharp increase in odor complaints concerning the Central Landfill in Johnston. In 2011 OC&I received **241** complaints solely involving odors at the landfill. The issues with the landfill are discussed in more detail later in the report.

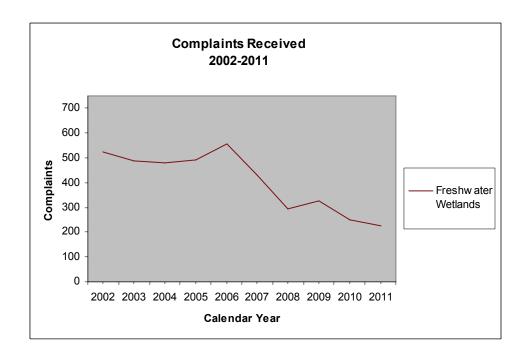


The air pollution program had the largest increase in complaints received, as illustrated by the graph below. The number of complaints increased from **265** in 2010 to **667** in 2011, a 151% increase.

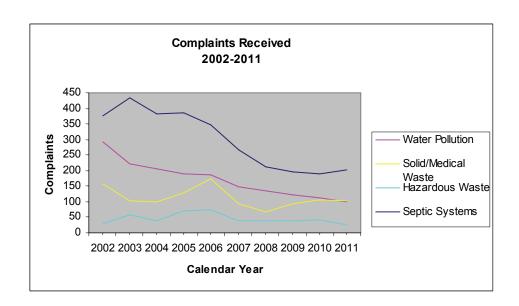


As noted earlier, most of the increase is due to complaints concerning the Central Landfill. OC&I also received **89** odor complaints concerning an asphalt company in Johnston.

The freshwater wetlands program continued its trend of decreased complaints, as illustrated by the graph on the following page. The number of complaints dropped from **249** in 2010 to **226** in 2011.



The septic system, water pollution, solid waste/medical waste, and hazardous waste programs received a comparable number of complaints in 2011 compared to 2010, as illustrated by the graph below.



A summary of the complaints investigated by OC&I in 2011 (by program), excluding the dam safety program, is as follows:

Air Pollution – The program responds to complaints involving visible emissions, odors, fugitive dust, and exterior lead paint removal. The program received 667 complaints and conducted 329 inspections. Of the complaints investigated², 595 were unfounded (i.e., a violation could not be verified), 2 were closed as no action (i.e., a violation was identified but a decision was made to close the case with no enforcement action taken) and 18 were referred to another program, department or agency. Not all complaints could be investigated due to time delays from receipt of the complaint or other factors including lack of resources. The program did not investigate 27 complaints, which is an increase from the 12 complaints that the program did not investigate in 2010.

Freshwater Wetlands – The program responds to complaints involving unauthorized alterations to freshwater wetlands such as filling, excavating, grading, clearing, or construction. The program received 226 complaints and conducted 367 inspections. Of the complaints investigated², 84 were unfounded, 67 were closed as no action, and 0 were referred to another program, department or agency. The program did not investigate 3 complaints because no one was present to allow access. Complaint investigation in this program is time consuming and complex due to the varied nature of wetlands, land conditions, land ownership and regulatory requirements.

Hazardous Waste –The program responds to complaints involving illegal disposal or mismanagement of hazardous waste. The program received **25** complaints and conducted **36** inspections. Of the complaints investigated², **22** were determined to be secondary violations, **14** were unfounded, **0** were closed as no action and **0** were referred to another program, department or agency.

8

² Not all the complaints investigated in 2011 correspond to complaints received in that year. The statistics include complaints investigated and resolved that were received prior to 2011.

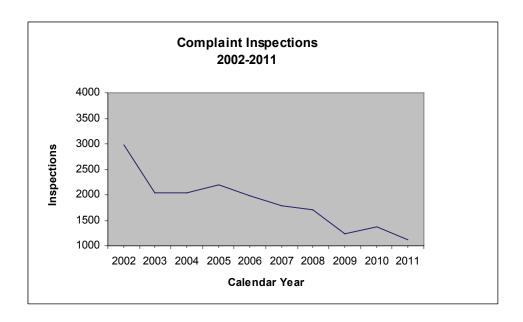
On-Site Wastewater Treatment System (OWTS or Septic System) – The program responds to complaints involving septic system overflows or failures, septic odors, laundry discharges, illegal repairs, and renovations to dwellings without prior review by RIDEM to determine if the system is adequate for the proposed use. The program received 205 complaints and conducted 184 inspections. Of the complaints investigated², 89 were unfounded, 10 were closed as no action, and 1 was referred to another program, department or agency. The program did not investigate 22 complaints due to an inability to obtain permission from the property owner to conduct the inspection.

Underground Storage Tanks (UST)/Leaking Underground Storage Tanks (LUST) – The program responds to complaints involving underground storage tanks such as leaking or abandoned tanks. The program received 3 complaints and conducted 3 inspections. Of the complaints investigated², 1 was unfounded and 2 were closed as no action. The program did not investigate 1 complaint.

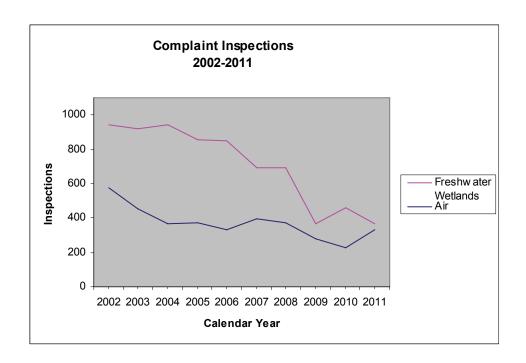
Solid Waste/Medical Waste – The program responds to complaints involving illegal disposal of solid waste and operation of unlicensed facilities handling solid waste, construction & demolition debris, compost or other forms of solid waste. The program received **103** complaints and conducted **153** inspections. Of the complaints investigated², **41** were unfounded, **11** were closed as no action, and **15** were referred to another program, department or agency. The program did not investigate **5** complaints due to an inability to obtain permission from the property owner to conduct the inspection.

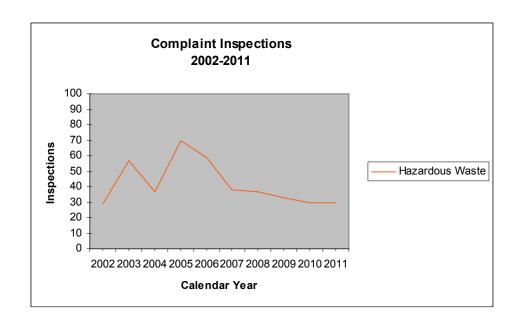
Water Pollution – The program responds to complaints involving discharges of pollutants to surface waters or ground waters or in a location likely to enter such waters. The program received 101 complaints and conducted 110 inspections. Of the complaints investigated², 62 were unfounded, 8 were closed as no action, and 5 were referred to another program, department or agency.

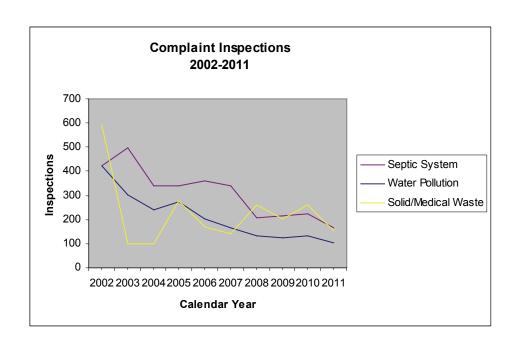
In 2011 OC&I conducted 1176 complaint inspections. This is a decrease of 197 inspections from the 1373 complaint inspections conducted in 2010. The following graph shows the numbers of complaint inspections completed from 2002 through 2011.



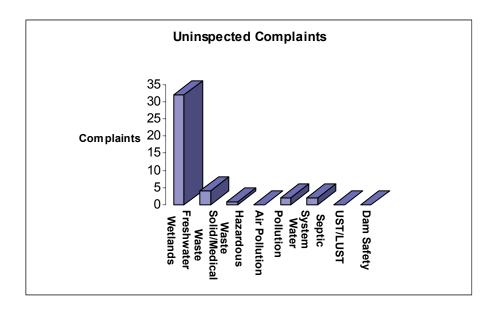
The number of complaint inspections completed from 2002 to 2011 for the air pollution, freshwater wetlands, septic system, water pollution, solid waste/medical waste, and hazardous waste programs is illustrated on the graphs below.







With the exception of the freshwater wetlands program, all of the programs ended 2011 with a small number of uninspected complaints, as shown by the graph below. The backlog of uninspected complaints in the freshwater wetlands program decreased from **80** in 2010 to **32** in 2011. While still high, this reduction reflects the results of the performance improvement strategy described in the 2010 Annual Report.



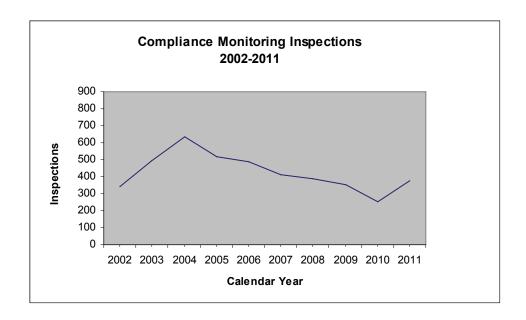
Compliance Monitoring

Compliance monitoring refers to efforts by RIDEM to oversee closely regulated businesses and facilities. In many cases, State laws require businesses and facilities to be licensed by RIDEM or to obtain specific detailed conditional approvals. Such businesses and facilities are not allowed to operate unless they obtain these licenses or approvals in advance. In other cases, businesses and facilities may operate provided they are in compliance with specific regulations that set forth criteria that must be met. The businesses and facilities are not generally required to obtain a permit or license to operate. RIDEM's Offices of Air Resources, Water Resources and Waste Management perform most compliance

monitoring. OC&I's compliance monitoring involves air pollution, dam safety, hazardous waste management, and UST/LUST facilities. OC&I generally targets a portion of the regulated community and conducts compliance evaluation inspections to determine whether compliance is being met. Since RIDEM is delegated regulatory authority and given grant money by EPA for air pollution, hazardous waste management and UST/LUST

facilities, RIDEM and EPA coordinate their efforts regarding types and numbers of inspections to be conducted. In many cases, EPA provides federal guidance for such inspections and for appropriate and timely enforcement response if compliance is not being met.

In 2011 OC&I conducted **376** compliance monitoring inspections. This is an increase from the **252** compliance monitoring inspections conducted in 2010 and reverses a downward trend that began in 2004, as illustrated by the graph below.



The increase in 2011 from 2010 occurred primarily in two programs: hazardous waste and UST. In the hazardous waste program, 136 inspections were performed in 2011 compared to 62 in 2010. In the UST program, 118 inspections were performed in 2011 compared to 62 inspections in 2010.

A summary of the compliance monitoring inspections conducted by OC&I in 2011 (by program) is as follows:

Air Pollution – The program is responsible for ensuring that the State's businesses and facilities are being operated in a manner to prevent impacts to human health and the environment in compliance with RIDEM's *Air Pollution Control Regulations*. The program seeks to meet that responsibility by performing compliance inspections and issuing enforcement actions. The majority of compliance monitoring inspections are conducted to verify compliance at businesses, facilities or sites with historic violations or potential violations. The program conducted 75 inspections of such businesses, facilities or sites to determine compliance. Of the inspections conducted, no violations were documented.

A list of the businesses, facilities or sites inspected is shown in Appendix A.

Dam Safety – The program is responsible for ensuring that the State's **97** high hazard dams and **83** significant hazard dams are maintained in a safe condition in compliance with RIDEM's *Rules and Regulations for Dam Safety*. The program seeks to meet that responsibility by performing compliance inspections, investigating complaints and issuing enforcement actions. The program conducted **47** inspections of such dams.

A comprehensive report on the activities of the program can be found at http://www.dem.ri.gov/programs/benviron/compinsp/pdf/damrpt11.pdf.

Hazardous Waste Management – The program is responsible for ensuring that the State's thousands of hazardous waste generators are managing hazardous waste in a manner to prevent impacts to human health and the environment in compliance with the RIDEM's *Rules and Regulations for Hazardous Waste Management*. The program seeks to meet that responsibility by performing compliance inspections, investigating complaints and issuing enforcement actions. Federal guidelines require states to inspect

at least 20% of the Large Quantity Generators (LQG) during the federal fiscal year. OC&I has followed EPA's target for the last few years to monitor the management of hazardous waste at facilities generating large volumes of waste on a regular basis. Given the current number of LQGs in Rhode Island, this equates to inspections at least once every three years at each facility. In addition to the target of 20% of known LQGs operating in Rhode Island, OC&I targeted any newly reporting LQGs and those that did not previously notify the RIDEM that they fall into this category.

The program inspected **16** LQGs (**15** in the 2011 federal fiscal year). Of those, **1** was determined to be in significant noncompliance, **15** were found to have secondary violations, and **0** were determined to have no violations.

For Small Quantity Generators (SQGs), the program's inspection efforts in 2011 did not concentrate on one particular manufacturing sector. Inspection targets involved companies that were identified during a database screening project, auto salvage companies that failed to submit a self certification checklist and companies that requested a temporary identification number but failed to apply for a permanent identification number. OC&I inspected 52 known or suspected SQGs. Of those, **0** were determined to be in significant noncompliance, **50** were found to have secondary violations, and **2** were determined to have minor violations that were resolved immediately or were found to have no violations. Overall, the program completed **136** inspections of known or suspected hazardous waste generators to ensure that compliance with the regulations was being met.

A list of the businesses and facilities inspected is shown in Appendix B.

The following are the 5 violations most frequently observed in 2011:

- waste not properly characterized as hazardous waste (determined) by the generator
- labeling violations (lack of a required label on hazardous waste containers or containers not properly labeled)
- mismanagement of universal hazardous waste (mercury containing devices, batteries, certain electronic wastes)
- no hazardous waste training for employees on managing hazardous waste
- contingency plan violations (in case of a release or spill of hazardous waste)

Underground Storage Tanks (UST)/Leaking Underground Storage Tanks (LUST) — The program coordinated with RIDEM's Office of Waste Management (OWM) to carry out its responsibilities for ensuring that the State's thousands of USTs and LUSTs used for petroleum products and hazardous materials are being operated and maintained in a manner to prevent impacts to human health and the environment in compliance with the RIDEM's Rules and Regulations for Underground Storage Facilities Used for Petroleum Products and Hazardous Materials. The program seeks to meet that responsibility by performing compliance inspections, investigating complaints and issuing enforcement actions against owners and operators that are out of compliance with the regulations.

The program performed inspections at **110** UST facilities. **309** USTs are installed at these facilities. Of the inspections conducted, **33** UST facilities were found to be in violation (enforcement action was deemed to be warranted). Overall, the program completed **118** inspections of UST facilities to ensure that compliance with the regulations was being met.

A list of the facilities inspected is shown in Appendix C.

The following are the 5 violations most frequently observed in 2011 (listed by frequency from highest to lowest):

- Failure to maintain spill containment basins, tank top sumps and dispenser sumps free of liquids and/or solid debris.
- Failure to test leak detection equipment as required.
- Failure to compile and maintain inventory control records in accordance with the UST Regulations.
- Failure to properly operate and maintain leak detection equipment.
- Failure to procure the services of a licensed tightness tester to perform tightness testing of tanks and/or product pipelines.

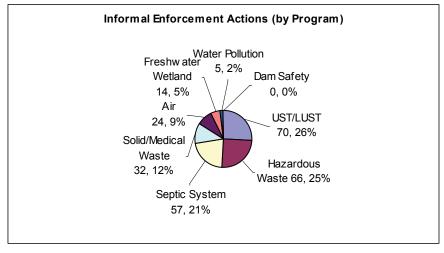
Enforcement Response

A large component of OC&I's activities for the year include an enforcement response to bring violators into compliance with environmental statutes and regulations. As described on page 3, our response to noncompliance discovered through complaint inspections, compliance monitoring, or other channels can take several forms, but, for the most part, can be described as either **informal** or **formal** enforcement. **Informal enforcement** includes those actions that do not result in an enforceable order or assessment of a penalty. These actions include correspondence such as Letters of Deficiency, Warning Letters, Letters of Noncompliance and Notices of Intent to Enforce. All of these types of actions are taken to allow violators to resolve noncompliance voluntarily and as quickly as possible, including repairing any environmental damage that may have resulted due to noncompliance.

Informal Enforcement

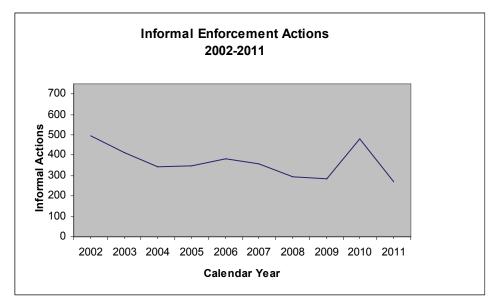
In 2011, OC&I issued **268** informal enforcement actions. Of the actions issued, **24** were for air violations, **14** were for freshwater wetland violations, **66** were for hazardous waste violations, **57** were for septic system violations, **32** were for solid waste violations, **70** were for UST/LUST violations, and **5** were for water pollution violations. Where performance is required, these informal enforcement actions include deadlines within which the owner or operator is expected to meet compliance.

The informal enforcement actions issued by each program in 2011 (by number and percentage) are illustrated in the chart below.

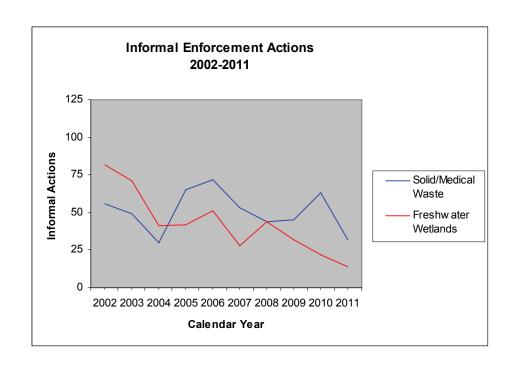


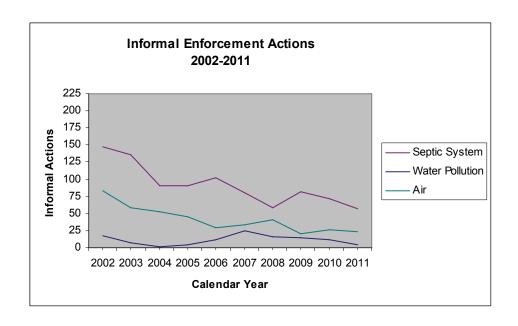
The **268** informal enforcement actions is a sharp reduction from the **483** informal enforcement actions issued in 2010. This decrease is attributable to the UST self certification program. Under the program, UST owners/operators are required to submit self certification forms to RIDEM every 2 years. OC&I issued **188** informal enforcement actions in 2010 as a result of the owners/operators failure to submit the self certification forms by the deadline. Excluding the UST self certification informal enforcement actions, **27** fewer informal enforcement actions were issued in 2011 compared to 2010.

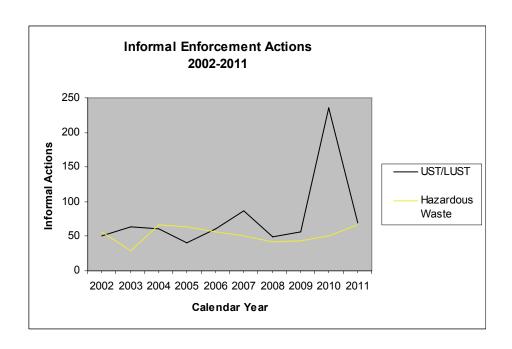
The number of informal enforcement actions issued in 2011 is the lowest in the last 10 years, almost half as many as in 2002, as illustrated by the graph below.



The number of informal enforcement actions issued from 2002 to 2011 for the air pollution, freshwater wetlands, septic system, water pollution, solid waste/medical waste, UST/LUST and hazardous waste programs is illustrated on the graphs on the following pages.







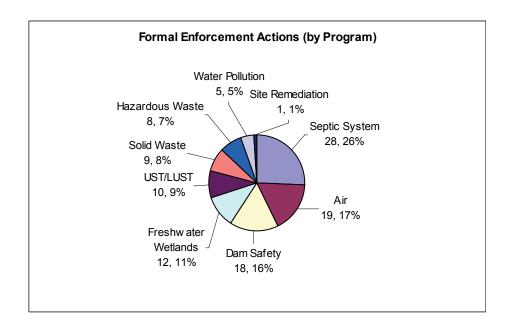
OC&I obtains varied success with informal enforcement actions depending upon the program and the ability to issue formal enforcement actions. Overall, **449** informal enforcement actions were resolved in 2011 without formal enforcement.

Formal Enforcement

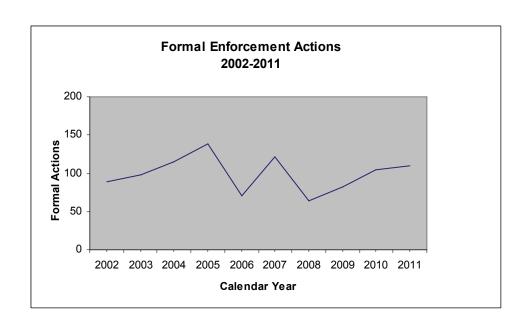
In the event that compliance with informal enforcement actions is not met, or RIDEM determines that violations identified at a site or facility represents significant noncompliance, OC&I will issue a formal enforcement action to ensure compliance. Formal enforcement is usually in the form of a Notice of Violation (NOV). Each NOV advises the respondent of the alleged facts that support the violation, the statutes and regulations that are alleged to have been violated, the requirements to meet compliance and usually include an administrative penalty. The requirements to meet compliance are set forth in the order portion of the NOV. The assessed penalty is developed in accordance with RIDEM's Rules and Regulations for the Assessment of Administrative *Penalties*, and the NOV includes worksheets providing information on how the penalty was determined. The maximum penalty for violations is derived from the legislative statute providing RIDEM with the authority to assess a penalty for civil (non-criminal) violations of laws or regulations. Since formal enforcement actions contain enforceable orders and assessments of penalties, such actions are subject to appeal with the RIDEM's Administrative Adjudication Division (AAD). Respondent/s have 20 days to appeal the NOV to the AAD. OC&I and the respondent/s may finalize a settlement of the outstanding enforcement action prior to, or even after a hearing commences. Upon completion of a hearing, the hearing officer issues a Final Decision and Order. Respondent/s or OC&I may file an appeal to contest the Final Decision and Order to Superior Court. In the event that an administrative hearing is not requested, the NOV becomes a final order of the Director and is enforceable in Superior Court.

In 2011, OC&I issued 110 formal enforcement actions. Each formal enforcement action can involve more than one program. Of the actions issued, 6 involved violations in more than one program. Overall, 19 were for air violations, 18 were for dam safety violations, 12 were for freshwater wetland violations, 8 were for hazardous waste violations (which includes site remediation and commercial oil pollution violations), 28 were for septic system violations, 9 were for solid waste violations, 10 were for UST violations, 5 were for water pollution violations (which includes residential oil pollution violations), and 1 was for site remediation violations.

The formal enforcement actions issued by each program in 2011 (by number and percentage) are illustrated in the chart below.



The **110** formal enforcement actions is a slight increase over the **105** formal enforcement actions issued in 2010, as illustrated by the graph below.

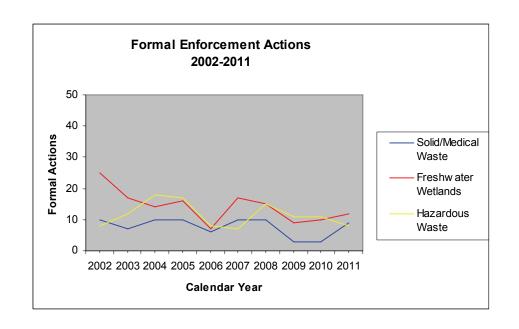


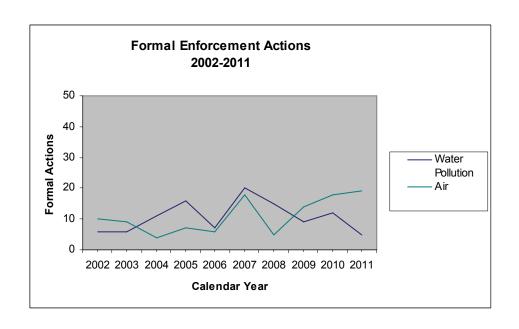
As the graph shows, sharp reductions occurred from 2005 to 2006 and from 2007 to 2008.

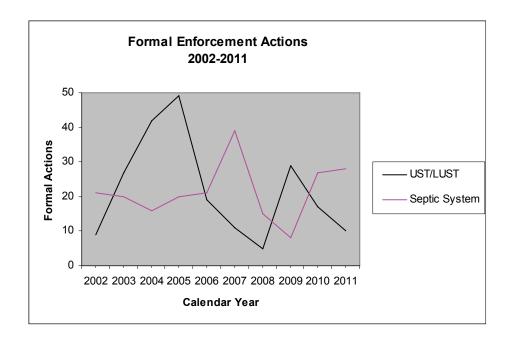
The sharp reduction from 2005 to 2006 was primarily the result of a reduction in the formal enforcement actions issued in the UST/LUST program from 49 in 2005 to 19 in 2006. As a result of revisions to the UST regulations adopted in 2005, owners/operators are now required to submit self certification forms to RIDEM every 2 years that evaluate the facility's compliance with the UST regulations and certify that the facility is in compliance, or if not, includes a plan to return to compliance. OC&I issued 21 formal enforcement actions in December 2005 as a result of the owners/operators failure to submit the self certification forms by the August 2005 deadline.

The sharp reduction from 2007 to 2008 was primarily the result of a reduction in the formal enforcement actions issued in the UST/LUST and the septic system programs. From 2001 to 2006 the UST/LUST program issued on average 22 formal enforcement actions per year (excluding the violations for failing to submit the self certification forms). In 2008 the program issued 5 formal enforcement actions. The reason for the reduction was a regulatory interpretation by the RIDEM Office of Legal Services (OLS) in 2007 that precluded OC&I from enforcing past noncompliance at UST facilities. The reduction in the septic system program is the result of a concerted effort in 2007 to reduce the backlog of formal enforcement cases pending issuance. The OLS agreed to forego reviewing formal enforcement actions for septic system violations based upon the extensive experience in OC&I in preparing these actions and the straightforward nature of the violations. As a result of this effort, OC&I was able to eliminate its backlog of formal enforcement actions in 2007. In 2008 the septic system program issued 15 formal enforcement actions, which is consistent with the average of 18 formal enforcement actions per year achieved from 2001 to 2006.

The number of formal enforcement actions issued from 2002 to 2011 for the air pollution, freshwater wetlands, septic system, water pollution, solid waste/medical waste, UST/LUST and hazardous waste programs are illustrated on the graphs below.





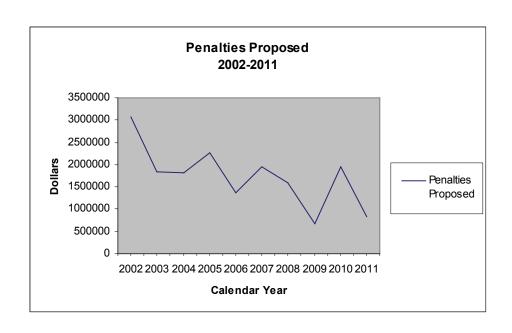


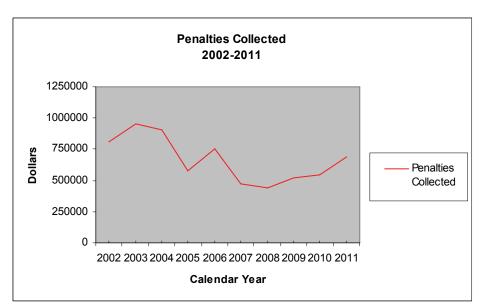
Overall, 64 formal enforcement actions were resolved and closed in 2011.

Administrative Penalties

As part of the **110** formal enforcement actions issued in 2011, OC&I proposed total penalties of **\$837,361**. As a result of efforts to settle or to resolve formal enforcement actions issued over the last year or in previous years, respondent/s agreed to pay **\$375,690** in penalties in the form of cash and OC&I collected **\$694,389**.

The following graphs show the penalties proposed and collected from 2002 through 2011. The penalties proposed in 2011 is a sharp decrease from 2010. The penalties collected in 2011 is slightly higher than in 2010.





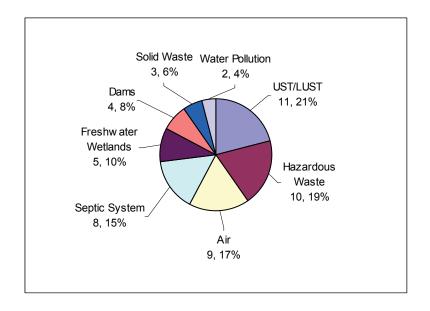
OC&I also agreed to settle 1 enforcement case by having the respondent/s conduct a **Supplemental Environmental Project (SEP)**. SEPs are environmentally beneficial projects that a respondent proposes to undertake in settlement of an enforcement action but is not otherwise legally required to perform. The SEP agreed to in 2011 had an estimated value of **\$6,500.00**. For more details regarding SEPs, you can refer to RIDEM's *Policy on Supplemental Environmental Projects* in effect since April 5, 1996 and revised on July 15, 2004. The SEP agreed to in 2011 is described in Appendix D.

Consent Agreements

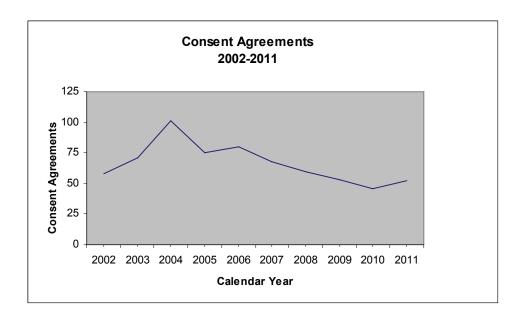
To resolve formal enforcement actions, OC&I often executes consent agreements with respondents. The purpose of such agreements is to have a document that is legally enforceable in court that sets forth how the formal enforcement action was resolved. Such documents identify what performance is required to comply with the RIDEM regulations and under what timelines the performance will be completed. Consent agreements also identify how the penalty assessed in the formal enforcement action was resolved and include a timeframe for payment of the penalty if necessary. In the event that a consent agreement requires performance, OC&I tracks the progress towards compliance.

In 2011, OC&I executed **52** consent agreements to resolve formal enforcement actions. Of the agreements executed, **9** were for air violations, **5** were for freshwater wetland violations, **10** were for hazardous waste violations (which includes site remediation and commercial oil pollution violations), **8** were for septic system violations, **3** were for solid waste violations, **11** were for UST violations, and **2** were for water pollution violations (which includes residential oil pollution violations).

The consent agreements executed by each program in 2011 (by number and percentage) are illustrated in the chart below.



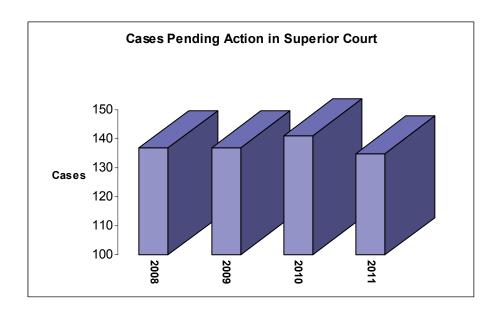
The **52** consent agreements executed is a slight increase from the **46** consent agreements executed in 2010, as illustrated by the graph below.



Superior Court Activity

At the beginning of 2011 RIDEM had a backlog of **141** cases that were pending court action. To further the effort that began in 2009 to address the backlog, OC&I developed a top 10 list of the most egregious cases. This list is updated each month and provided to RIDEM's attorneys. The Office of Attorney General continued to provide assistance to RIDEM in 2011 to address the backlog. RIDEM's attorneys filed **9** cases in court and settled or resolved **2** cases.

Some progress was made in reducing the backlog, as we ended 2011 with **135** cases. This case backlog is essentially unchanged since 2008, as shown by the graph below.



A summary of each formal enforcement action issued or resolved and Superior Court case issued or resolved since April 2000 is available at

http://www.dem.ri.gov/programs/benviron/compinsp/enfact/index.htm.

Environmental Results

So, what environmental results did the Office of Compliance and Inspection achieve in 2011?

Overall

Air Pollution – The efforts of the program resulted in the closure of 46 air pollution violations (17 exterior lead paint removal sites cleaned of lead paint chips and debris, 2 fugitive dust problems rectified, 2 objectionable odor cases resolved, 1 opacity problem remedied, and 24 other violations corrected).

2011 Highlight: Rhode Island Resource Recovery Corporation

In August OC&I began receiving complaints of objectionable rotten egg odors coming from the Rhode Island Resource Recovery Corporation (RIRRC) landfill in Johnston. The odor complaints continued into September and spiked dramatically in October. On October 12th OC&I detected odors determined to be objectionable emanating beyond the property line of the landfill. This violation, combined with an objectionable odor detected by the Office of Waste Management, resulted in the issuance of a Letter of Noncompliance to RIRRC on October 19th citing violations of Air Pollution Control Regulation No. 17 entitled, Objectionable Odors. OC&I later confirmed 5 additional objectionable odors emanating beyond the property line of the landfill in 2011. All told, OC&I conducted 47 inspections addressing 243 odor complaints, with 213 of the complaints received in October, November and December 2011. The efforts undertaken by RIRRC and Broadrock Gas Services (the owner and operator of the gas collection system at the landfill) in late 2011 resulted in a cessation of the odors at the landfill in early 2012. The violations, along with the failure to report a flare outage, resulted in the issuance of a Notice of Violation jointly to RIRRC and BroadRock Gas Services in early 2012 that included an administrative penalty and orders to permanently rectify the issues that led to the odor problems.

Dam Safety – A comprehensive report on the program accomplishments can be found at http://www.dem.ri.gov/programs/benviron/compinsp/pdf/damrpt11.pdf.

Freshwater Wetlands – The efforts of the program resulted in the completion of 15 wetland restorations (9.8 acres of biological wetland and 13 acres of regulated upland adjacent to biological wetlands). Restoration included removal of fill and unauthorized structures, re-grading, seeding unstable soils, and replanting trees and shrubs to recreate wildlife habitat. In some cases where clearing was the only unauthorized activity, restoration also would include the landowner's agreement to allow the cleared area to re-vegetate to a natural condition.

2011 Highlight: Ronald Acciardo, George Allen Road, Glocester. Violations that began as far back as May 1975 were successfully resolved in 2011, when the owners of private property completed the restoration of approximately 1.1 acres of biological wetland (swamp, stream, and forested wetland) and 4.2 acres of regulated upland adjacent to biological wetland. These activities had occurred over a number of years. The numerous alterations involved excavation, filling, clearing, grading, and construction of a gravel roadway in various wetlands (Forested Wetland, Bog wetland complex, Swamp). Also, several streams were piped or redirected and a gravel roadway was constructed over the streams. In addition, the owners cleared, filled, installed fencing, constructed a gravel roadway, constructed a barn/garage and other smaller structure within regulated buffer areas adjacent to the Bog, Swamp, and Streams (50-foot Perimeter Wetland and 100-foot Riverbank Wetlands). In the 70's and 80's, several attempts were made to resolve the longstanding violations until final resolution was reached through the pending sale of the property to the Providence Water Supply Board. A Consent Agreement was entered between the landowners, the Providence Public Buildings Authority, and the RIDEM in April 2010. By September 2011 the owners completed the restoration of more than 90% of all unauthorized alterations.

Hazardous Waste Management – The efforts of the program resulted in **19** Large Quantity Generators of hazardous waste and **60** Small Quantity Generators of hazardous waste being brought into compliance with the regulations.

2011 Highlight: Review of 1,000 Records in National Database to Identify Targets for Inspection and Remove Companies that No Longer Generate Hazardous Waste

OC&I analyzed the Federal database named RCRA Info which contains a listing of all the hazardous waste generators that operate within Rhode Island. A company is placed on this list when it registers as a hazardous waste generator to fulfill a requirement of the hazardous waste regulations. If a company terminates its business or discontinues the process which generated hazardous waste, the company should notify OC&I to deactivate its EPA identification number so that the list of active generators in RCRA Info database is accurate. Unfortunately, many companies fail to do so which results in a discrepancy between the list of generators in the database and the actual number of companies that are generating hazardous waste. To update the list OC&I researched 1,000 generators in RCRA Info looking for inactive companies. OC&I also reviewed companies that had deactivated their EPA identification number to look for signs that the company may be generating hazardous waste without a valid number. OC&I identified numerous companies that had deactivated their identification number but were in fact still in full operation and placed the companies on the 2012 inspection target list. The end result of the project was the removal of over 100 companies from the active generator list and the identification of 34 companies with deactivated identification numbers for inspection during the year 2012.

On-Site Wastewater Treatment System (OWTS or Septic System) – The efforts of the program resulted in the correction of 44 septic system violations (35 sewage overflows, 5 laundry discharges, 2 illegally installed septic systems, and 3 other violations).

2011 Highlight: Sewage Discharges into the Branch River from Multi-Family Residential Dwellings, North Smithfield.

OC&I investigated a complaint of raw sewage entering the Branch River in North Smithfield. The investigation revealed that four very old multi-family homes located on Andrews Terrace are connected to two pipes that discharge untreated sewage to the banks of the Branch River. It is believed that, due to their age, these homes never had septic systems of any type since their construction.

Due to the unauthorized discharge of the sewage, OC&I issued notices to the owners of the homes requiring that they eliminate the sewage discharges by installation of a proper septic system or connection of the dwellings to public sewers. Unfortunately, due to the extremely limited yard space available to these older homes and the location of the private drinking water wells, siting septic systems in these yards is very difficult, if not, impossible. Additionally, there currently are no public sewers available to the residents. The residents have been working with the Town to extend public sewers to Andrews Terrace and eliminate the sewage discharges, and the Town Council has given its initial approval to do so.

Solid Waste/Medical Waste – The efforts of the program resulted in the correction of **25** solid waste violations (approximately **46,919** cubic yards of solid waste and **400** used tires were removed from the environment and properly disposed).

2011 Highlight: Resolution of Long Standing Violation

OC&I issued a Notice of Violation (NOV) on January 12, 2005 that included violations involving the disposal of approximately 1,800 cubic yards of solid waste in the form of white goods, painted and treated wood waste, abandoned trailers filled with tires, and other mixed solid waste and operating a solid waste management facility without a license from the RIDEM. Some of the solid waste was dumped into adjacent freshwater wetlands. A review of historic information revealed that a portion of the property was previously used as a solid waste landfill. The NOV was issued to Emanuel and Irene Torti, who requested a hearing on the NOV. Irene Torti passed away, and the property was later sold to West Russe Realty LLC. Prior to an administrative hearing on the NOV, the OC&I and Emanuel Torti and West Russe Realty, LLC executed a Consent Agreement to resolve the NOV. The parties agreed to restore the freshwater wetlands by October 15, 2010 (in accordance with a plan submitted to OC&I on April 17, 2009) and remove and properly dispose of all solid waste on the property to a licensed solid waste management facility. Over the course of 1 year, all the solid waste that was disposed on the property was properly removed and disposed of at a licensed solid waste management facility.

Underground Storage Tanks (UST)/Leaking Underground Storage Tanks (LUST) – The efforts of the program resulted in **59** UST facilities (approximately **145** individual USTs) brought into compliance with the regulations and **4** individual USTs permanently closed.

2011 Highlight: Pro-Active Efforts to Prevent a Release of Petroleum to the Environment

Inspections of three facilities revealed issues associated with product pipelines and cathodic protection devices.

A UPS facility and Ryder Truck Rental facility, both located in Warwick, had secondary lines that were not tight. The owners of both facilities decided to replace the product pipelines as a result of the test failures. Both of these facilities are high volume sites with a combined storage capacity of 76,000 gallons of gasoline and diesel fuel. In both cases, a threat was identified and eliminated before a petroleum release occurred.

Ernie's Auto Repair in Lincoln had inadequate cathodic protection. The owner installed supplemental anodes around the USTs to ensure that the tanks were adequately protected. Failure to test and maintain corrosion protection systems could lead to corrosion of steel USTs and a petroleum release. In this case also, a problem was identified and repairs were made to the system before a corrosion failure led to a petroleum release.

.

Water Pollution – The efforts of the program resulted in the correction of **16** water pollution violations (involving discharges of soil/sediment, sewage, storm water, and other pollutants).

2011 Highlight: Unauthorized Wastewater Discharge from Clariant Corporation facility, Washington Street, Coventry

OC&I received an enforcement referral from RIDEM's Office of Water Resources for the Clariant Corporation facility located at 500 Washington Street in the town of Coventry. The property includes a wastewater treatment facility formerly used to treat sanitary and industrial process wastewater generated from manufacturing operations at the property. The company had been previously issued a Rhode Island Pollutant Discharge Elimination System (RIPDES) permit. The permit authorized the company to discharge treated wastewater from the facility to the Pawtuxet River in strict accordance with specific limitations.

The referral alleged violations pertaining to the company's failure to comply with its permit and its approved Operation and Maintenance Manual. Specifically, RIDEM identified the following violations:

- An emergency holding tank was being used to store sewage from the facility without approval from RIDEM.
- Approximately 103 million gallons of wastewater was discharged to the Pawtuxet River without complete and proper treatment (aeration).
- Approximately 350,000 gallons of partially treated wastewater was discharged from the wastewater treatment facility (primary and secondary aeration tanks) to the Pawtuxet River in violation of the permit and RIDEM regulations.
- Approximately 146.2 million gallons of river water from the Pawtuxet River was
 diverted through the wastewater treatment system to dilute the wastewater in
 violation of the permit.

OC&I issued a Notice of Violation (NOV) that ordered the company to submit a proposal for a permanent solution to the violations and assessed an administrative penalty of \$112,200.00. The company requested an administrative hearing to contest the NOV while at the same time working cooperatively with RIDEM towards settlement of the case. There are no manufacturing activities currently being conducted at the property.

Around the State

OC&I's activities in 2011 occurred in every city and town. One case from each city and town has been highlighted to give the reader a sense of the types of activities that OC&I regulates.

Barrington: In February OC&I resolved a freshwater wetland violation on property on County Road. The inspector identified a violation involving clearing of vegetation within swamp and associated buffer wetlands. At the time of the inspection, the owner agreed that he would allow the wetlands to revert to a natural condition, thereby resolving the violation.

Bristol: In June OC&I resolved an air pollution violation at C&C Fiberglass Components, LLC on Ballou Boulevard. The violation involved the failure to comply with its air permit, specifically, its failure to use coating products and spray gun equipment that complied with the permit. The Office of Air Resources agreed to revise the permit to reflect new limits and the company paid an administrative penalty to resolve the violation.

Burrillville: In August OC&I resolved a solid waste violation on property located on Hill Road. The solid waste consisted of 14 cubic yards of grass clippings, used tires, metal waste and other mixed solid waste. The owner properly disposed of the waste to resolve the violation.

Central Falls: In February OC&I resolved a hazardous waste violation at Osram Sylvania Products, Inc. on Broad Street. A compliance monitoring inspection revealed a violation involving the failure to properly label containers holding used oil that was quickly corrected.

Charlestown: In January OC&I closed a long standing septic system violation on property located on Third Street. The violation involved a pipe discharging sewage to the ground surface. The owner installed a new system that resolved the violation.

Coventry: In December OC&I resolved a long-standing freshwater wetland violation on property located on Northup Plat Road. The violation involved filling within Flat River Reservoir and the adjacent perimeter wetland. The owners obtained a permit from RIDEM and paid an administrative penalty to resolve the violation.

Cranston: In May OC&I resolved an air pollution violation at the Cranston Water Pollution Control Facility on Pontiac Avenue. The violation involved the failure to obtain a permit prior to installing a fuel oil fired emergency generator in June 2010. The city and Veolia Water North America—Northeast, LLC, the company that operates the facility for the city, self reported the violation, submitted an application to the Office of Air Resources, and paid an administrative penalty to resolve the violation.

Cumberland: In January OC&I resolved a freshwater wetland violation on property on Lippitt Avenue. The violation involved clearing, filling and grading within a pond and associated perimeter wetland. The owner restored the altered wetlands to resolve the violation.

East Greenwich: In June OC&I resolved a water pollution violation involving the RI Army National Guard's Camp Fogarty Training Center on South County Trail. The violation involved the discharge of sediment into freshwater wetlands. The Guard installed sediment controls to resolve the violation.

East Providence: In December OC&I resolved UST violations at a Gulf station on Pawtucket Avenue. A compliance monitoring inspection revealed violations involving leak detection and spill containment basins that were quickly corrected.

Exeter: In September OC&I resolved a long standing septic system violation on property located on Tripps Corner Road. The violation involved an overflow of sewage to the ground surface from a septic system. The owner resolved the violation by repairing the failed system and paying an administrative penalty.

Foster: In January OC&I resolved a long standing solid waste violation on property located on Plainfield Pike. The solid waste consisted of 476 cubic yards of appliances, junk autos, boats, metal equipment, wood, scrap metal, tires, and other mixed solid waste. The owner properly disposed of the waste to resolve the violation.

Glocester: In May OC&I resolved a hazardous waste violation at FM Global Research Campus on Reynolds Road. A compliance monitoring inspection revealed violations involving improper storage and labeling of E-waste and the failure to submit to the RIDEM a list of agents authorized to manage hazardous waste. The company quickly corrected the violations.

Hopkinton: In January OC&I resolved a hazardous waste violation at American Kuhne, Inc. on Main Street. A compliance monitoring inspection revealed violations involving the failure to properly label containers and failure to submit to the RIDEM a list of agents authorized to manage hazardous waste. The violations were quickly corrected by the company.

Jamestown: In June OC&I investigated a complaint of a reported sewer line break on Conanicus Avenue. The investigation revealed that the Jamestown P.D. had an officer respond and that a contractor was on site making the necessary repairs. As the violation was being corrected, no further action was taken.

Johnston: In September OC&I resolved a solid waste violation on property on Mill Street. The solid waste consisted of 30 cubic yards of asbestos containing material that had been transferred to a roll-off container and temporarily stored on the property. The company that was responsible had the roll off container removed.

Lincoln: In June OC&I inspected a property on Arnold Street in response to a complaint about improper removal of lead paint from a house. The inspector identified a violation and required the owner to clean the property. The property was cleaned up within 1 day.

Little Compton: In November OC&I investigated a complaint of petroleum contamination to a pond on Long Highway from a nearby gravel business. The inspection revealed no evidence of any water pollution to the pond and the complaint was closed as unfounded.

Middletown: In May OC&I resolved UST violations at West Main Mobil on West Main Road. A compliance monitoring inspection revealed violations involving leak detection and spill containment basins that were quickly corrected.

Narragansett: In January OC&I resolved a hazardous waste violation at the University of Rhode Island Bay Campus on South Ferry Road. A compliance monitoring inspection revealed numerous violations involving improper container management, labeling, and waste determination and a lack of contingency plans and list of agents authorized to manage hazardous waste. The university quickly resolved the violations.

Newport: In January OC&I resolved UST violations at Coffey's Service Station on Touro Street. A compliance monitoring inspection revealed violations involving leak detection and sumps that were quickly corrected.

New Shoreham: In December OC&I resolved UST violations at Block Island Power Company on Ocean Avenue. A compliance monitoring inspection revealed violations involving leak detection that were corrected.

North Kingstown: In September OC&I resolved a water pollution violation involving the RI Army National Guard aviation support facility on Airport Street. The violation involved the failure to comply with its stormwater construction permit, specifically, the failure to conduct weekly inspections and properly document the inspections. The Guard paid an administrative penalty to resolve the violation.

North Providence: In April OC&I resolved a hazardous waste violation at Brennan Oil & Heating Co., Inc. on Tag Drive. A compliance monitoring inspection revealed violations involving improper labeling, container storage, spill reporting, and manifests. The company quickly resolved the violations.

North Smithfield: In September OC&I resolved UST violations at Crosson Express Lube on Great Road. A compliance monitoring inspection revealed violations involving leak detection, spill containment basins and groundwater well monitoring that were quickly corrected.

Pawtucket: In June OC&I inspected a property on Newport Avenue in response to a complaint about improper removal of lead paint from a house. The inspector identified a violation and required the contractor to clean the property. The property was cleaned up within 1 day.

Portsmouth: In December OC&I resolved a hazardous waste violation at the Raytheon Company on West Main Road. A compliance monitoring inspection revealed numerous violations involving improper labeling, inspections and waste determination. The company quickly resolved the violations.

Providence: In August OC&I resolved a solid waste violation on property on a right-of-way on Eastwood Avenue that is owned by the RI Department of Transportation. The DOT removed and properly disposed of 22 cubic yards of solid waste deposited on the ground in the form of construction and demolition debris, plastic waste, metal waste, white goods, yard waste, lawn furniture and other mixed solid waste.

Richmond: In March OC&I resolved an air pollution violation at Oldcastle Lawn & Garden, Inc. on Stilson Road. The violation involved the company's failure to comply with its air permit, specifically, its failure to use diesel fuel with a sulfur content less than 15 parts per million in its emergency generator, and its failure to obtain a permit prior to installing an emergency generator in September 2007 and a new generator in February 2010 to replace the generator that was installed in September 2007. The company submitted an application for the emergency generator and paid an administrative penalty to resolve the violation.

Scituate: In May OC&I resolved UST violations at Round's Service Station on Hartford Avenue. A compliance monitoring inspection revealed violations involving leak detection and spill containment basins that were quickly corrected.

Smithfield: In June OC&I resolved a septic system violation on property located on Brayton Road. The violation involved an overflow of sewage to the ground surface from a septic system. The owner resolved the violation by replacing leaking toilets. A subsequent evaluation of the system by a licensed septic system designer determined that the system was functioning properly.

South Kingstown: In December OC&I resolved a hazardous waste violation at Narragansett Yacht Repair, Inc. on Sherman Avenue. A compliance monitoring inspection revealed that the company failed to submit a notification form to the RIDEM that ownership of the company had changed. The company did not submit the required form, however, OC&I updated the Federal database to reflect this change to resolve the violation.

Tiverton: In September OC&I resolved a septic system violation on property on East James Beardsworth Road. The violation involved an overflow of sewage to the ground surface from a septic system. The owner resolved the violation by repairing the failed septic system.

Warren: In September OC&I resolved UST violations at Ammouri Gas on Main Street. A compliance monitoring inspection revealed violations involving leak detection, inventory recordkeeping, improper labeling and spill containment basins that were quickly corrected.

Warwick: In November OC&I resolved a septic system violation at a dry cleansing business on Tollgate Road owned by Security Cleansers Inc. The violation involved an overflow of sewage to the ground surface from a septic system. The owner resolved the violation by connecting the plumbing for the building to the city sewerage system.

West Greenwich: In November OC&I resolved a water pollution violation at a sand and gravel pit located on New London Turnpike. The violation involved the discharge of sediment into freshwater wetlands. The owner restored the altered wetlands to resolve the violation.

Westerly: In May OC&I inspected a property on Granite Street in response to a complaint about improper removal of lead paint from a house. The inspector identified a violation and required the owner to clean the property. The property was cleaned up within 1 day.

West Warwick: In January OC&I resolved a solid waste violation on property located on Canna Street. The solid waste consisted of 245 cubic yards of grass clippings, shrub trimmings, yard waste, metal waste, a partially-disassembled motor home and other mixed solid waste. The owner properly disposed of the waste to resolve the violation.

Woonsocket: In July OC&I resolved a hazardous waste violation at Duralectra-CHN, LLC on Shorr Court. A compliance monitoring inspection revealed that the company failed to submit a list of agents authorized to manage hazardous waste. The violation was quickly corrected.

Training

OC&I staff attended 18 separate training courses in 2011. The courses were provided by the Rhode Island Department of Administration Office of Training and Development (OTD), the Northeast Environmental Enforcement Project (NEEP), the Rhode Island Fire Academy, the Rhode Island Emergency Management Agency (RIEMA), the New England Interstate Water Pollution Control Commission (NEIWPCC), Eastern Technical Associates (ETA), the Environmental Protection Agency (EPA), the Federal Emergency Management Agency (FEMA), the Association of State Dam Safety Officials (ASDSO), the New England Consortium, and the Northeast Waste Management Officials Association (NEWMOA). A list of the courses and number of staff who attended each course is shown in Appendix E.

Questions

Questions on this report or information regarding overall enforcement activity by the Office of Compliance & Inspection should be referred to the Chief of the Office of Compliance & Inspection (telephone: 401.222.1360 ext. 7400).

Appendix A: Facilities Inspected for Compliance Monitoring—Air Pollution Program

| Facility Name/Site/Address | City/Town | Fully Compliant at the Time of the Inspection |
|---|-----------------|---|
| Area of 460 Sowams Road | Barrington | Yes |
| City of Cranston WWTF 140 Pettaconsett | Cranston | Yes |
| North Eastern Tree Service 1000 Pontiac Avenue | Cranston | Yes |
| Yardworks 301 Warwick Avenue | Cranston | Yes |
| Pasteryak Asphalt 75 Airport Road | Coventry | Yes |
| T. Miozzi 75 Airport Road | Coventry | Yes |
| Berkeley Commons 500 Mendon Road | Cumberland | Yes |
| Millers Auto Body 1211 Mendon Road | Cumberland | Yes |
| PVR Windup 1 Dexter Road | East Providence | Yes |
| 168 Wilson Avenue | East Providence | Yes |
| 347-349 Bullocks Point Avenue | East Providence | Yes |
| 801 Newport Avenue | East Providence | Yes |
| RI Resource Recovery Corp 65 Shun Pike | Johnston | Yes |
| Florida Power & Light 24 Shun Pike | Johnston | Yes |
| Parillo, GA Construction 14 Priscilla Lane | Johnston | Yes |
| Johnston Asphalt | Johnston | Yes |
| Briarcliff Manor 49 Old Pocasset Road | Johnston | Yes |

Appendix A: Facilities Inspected for Compliance Monitoring—Air Pollution Program

| Facility Name/Site/Address | City/Town | Fully Compliant at the Time of the Inspection |
|---|------------|---|
| 49 School Street | Lincoln | Yes |
| Area of Industrial Park Wellington Road | Lincoln | Yes |
| 146 Arnold Street | Lincoln | Yes |
| JAM Construction 990 Aquidneck Avenue | Middletown | Yes |
| 276 Green End Avenue | Middletown | Yes |
| 71 Perry Street | Newport | Yes |
| City of Newport WWTF 250 J.T. Connell Road | Newport | Yes |
| 35 Third Street | Newport | Yes |
| 48 Kossuth Street | Pawtucket | Yes |
| 21 Pallas Street | Providence | Yes |
| 93-95 Dana Street | Providence | Yes |

Appendix A: Facilities Inspected for Compliance Monitoring—Air Pollution Program

| Facility Name/Site/Address | City/Town | Fully Compliant at the Time of the Inspection |
|---|--------------|---|
| Area of 72 Charlesfield Street | Providence | Yes |
| Area of Harris Avenue | Providence | Yes |
| Just In Time Jewelry 69 Silver Lake Avenue | Providence | Yes |
| Motiva 520 Allens Avenue | Providence | Yes |
| 60 Royal Avenue | Providence | Yes |
| 117 Eighth Street | Providence | Yes |
| 125 Abbott Street | Providence | Yes |
| 60-62 Duncan Avenue | Providence | Yes |
| 21 Pallas Street | Providence | Yes |
| 112 Summit Street | Providence | Yes |
| 18 Lillian Avenue | Providence | Yes |
| 22 Miller Street | Warren | Yes |
| 749 Narragansett Parkway | Warwick | Yes |
| Advanced Chemical 105 Bellows Street | Warwick | Yes |
| Roger Williams Inn 59 Granite Street | Westerly | Yes |
| Carpenter Jenks Funeral Parlor 659 East Greenwich Avenue | West Warwick | Yes |
| Woonsocket WWTF/Synagro 11 Cumberland Hill Road | Woonsocket | Yes |

Appendix B: Facilities Inspected for Compliance Monitoring—Hazardous Waste Program

| Facility Name/Address | City/Town | LQG/SQG | Fully Compliant at the Time of the Inspection |
|--|--------------|---------|---|
| Cove Haven Corp 101 Narragansett Avenue | Barrington | SQG | No |
| Covalence Specialty Adhesives 51 Ballou Boulevard | Bristol | SQG | No |
| Diversified Finishing LLC 281 Franklin Street | Bristol | SQG | No |
| Itchiban Yacht Painters 60 Ballou Boulevard | Bristol | SQG | No |
| Sal's Auto Body 6 Francis Street | Bristol | SQG | No |
| Sam's Cleaners 628 Metacom Avenue | Bristol | SQG | No |
| DATTCO Inc. 404 Main Street | Burrillville | SQG | No |
| Bruin Plastics Co. Inc. 61 Joslin Street | Burrillville | SQG | No |
| Arkwright Advanced Coating, Inc. 538 Main Street | Coventry | LQG | No |
| Coventry Auto Body 2340 Flat River Road | Coventry | SQG | No |
| Cal Supply Co. 259 Macklin Street | Cranston | SQG | No |
| GSM Metals Inc 40 Kenney Drive | Cranston | SQG | No |
| ESS Laboratory 185 Frances Street | Cranston | LQG | No |
| Technic Inc 1 Spectacle Drive | Cranston | LQG | No |

Appendix B: Facilities Inspected for Compliance Monitoring—Hazardous Waste Program

| Facility Name/Address | City/Town | LQG/SQG | Fully Compliant at the Time of the Inspection |
|--|-----------------|---------|---|
| Cabral's Auto Body & Sales 28 Chapel Avenue | Cumberland | SQG | No |
| Ronald Pratt Co. 10 Industrial Road | Cumberland | SQG | No |
| Oriental Cleaners 5627 Post Road | East Greenwich | SQG | No |
| Tahoe Jewelry 20 J Medeiros Way | East Providence | SQG | Yes |
| Foster Auto Parts 40 Mill Road | Foster | SQG | No |
| Foster Town Highway Garage Foster Center—Route 94 | Foster | SQG | No |
| FM Global Research Campus 75 Reynolds Road | Glocester | LQG | No |
| Auto Body Concepts 44 Terry Lane | Glocester | SQG | No |
| Ashaway Line & Twine 9 Laurel Street | Hopkinton | LQG | No |
| Ashaway Line & Twine 24 Laurel Street | Hopkinton | LQG | No |
| L-3 Chesapeake Sciences Corp 15 Gray Lane Suite 202 | Hopkinton | SQG | No |
| Providence Power LLC 65 Shun Pike | Johnston | LQG | No |
| Dominion Energy Manchester 5 Wellington Road | Lincoln | LQG | No |
| Materion Technical Materials, Inc 5 Wellington Road | Lincoln | LQG | No |
| Hinckley Yacht Services 305A Oliphant Lane | Middletown | SQG | No |

Appendix B: Facilities Inspected for Compliance Monitoring—Hazardous Waste Program

| Facility Name/Address | City/Town | LQG/SQG | Fully Compliant at the Time of the Inspection |
|--|------------------|---------|---|
| KVH Industries Inc 50 Enterprise Center | Middletown | SQG | No |
| Viking Cleaners 698 Aquidneck Avenue | Middletown | SQG | No |
| Martone Painting 22 Sextant Lane | Narragansett | SQG | No |
| K & R Auto Salvage 950 Smithfield Road | North Providence | SQG | No |
| BB & S Treated Lumber Corp 61 Bonneau Drive | North Kingstown | SQG | No |
| Dartex Coatings 22 Steel Street | North Smithfield | SQG | No |
| Hometown Auto Body & Sales 73 Mt Pleasant Road | North Smithfield | SQG | No |
| Polytop Corp 110 Graham Drive | North Smithfield | SQG | No |
| Xtreme Restorations by Todd Lewis Inc 35 Railroad Street | North Smithfield | SQG | No |
| Cooley Incorporated 50 Esten Avenue | Pawtucket | LQG | No |
| Raytheon Seapower Capability Center 1847 West Main Road | Portsmouth | LQG | No |
| Mutual Metals 136 Corliss Street | Providence | LQG | No |
| Osram Sylvania 1193 Broad Street | Providence | LQG | No |
| Butcher Block Mill LLC 25 Eagle Street | Providence | SQG | Yes |

Appendix B: Facilities Inspected for Compliance Monitoring—Hazardous Waste Program

| Facility Name/Address | City/Town | LQG/SQG | Fully Compliant at the Time of the Inspection |
|---|-----------------|---------|---|
| Celebrity Cleaners 335 Manton Avenue | Providence | SQG | No |
| Classic Cabinetry & Woodworking 30 Martin Street, Suite 4A4 | Providence | SQG | No |
| Cool Air Creations 10 Business Park Drive | Providence | SQG | No |
| Dominion Energy Manchester Street 40 Point Street | Providence | SQG | No |
| Enterprise Products LLC 25 Fields Point | Providence | SQG | No |
| Ron's Auto Service 12 Ainsworth Street | Providence | SQG | No |
| Fine Line Graphics Inc 90 Douglas Pike | Smithfield | LQG | No |
| LFI Inc 1 Industrial Dive | Smithfield | SQG | No |
| Modine Manufacturing Co 604 Liberty Lane | South Kingstown | SQG | No |
| Sodco Corp Indian Corner Road | South Kingstown | SQG | No |
| Choice Collision Center 2 New Industrial Way | Warren | SQG | No |
| Pearson Composites LLC 373 Market Street | Warren | SQG | No |
| Advanced Chemical Company 105 Bellows Street | Warwick | LQG | No |

Appendix B: Facilities Inspected for Compliance Monitoring—Hazardous Waste Program

| Facility Name/Address | City/Town | LQG/SQG | Fully Compliant at the Time of the Inspection |
|---|----------------|---------|---|
| Advanced Chemical Company 131 Bellows Street | Warwick | SQG | No |
| Sherwin Williams 77 Walnut Street | Warwick | SQG | No |
| Wolverine Joining Technologies 235 Kilvert Street | Warwick | SQG | No |
| Guardian Energy & Fuel Systems 79 Old Hopkinton Road | Westerly | SQG | No |
| GTech Corp 55 Technology Way | West Greenwich | SQG | Yes |
| Porter Machine Inc 765 Victory Highway | West Greenwich | SQG | No |
| Original Bradford Soap 200 Providence Street | West Warwick | SQG | No |
| Amtrol Inc 1400 Division Street | West Warwick | LQG | No |
| Academy Bus 76 Industrial Lane | West Warwick | SQG | No |
| Aspen Auto Body, Inc 100 Railroad Street | Woonsocket | SQG | No |
| Duralectra—CHN LLC 1 Shorr Court | Woonsocket | SQG | No |
| Interstate Towing Corp 855 River Street | Woonsocket | SQG | No |

| Facility Name/Address | City/Town | Facility I.D. No. | Fully Compliant at the Time of the Inspection |
|---|---------------|-------------------|---|
| Shell 579 Metacom Avenue | Bristol | 920 | Yes |
| Bristol Water Pollution Control Department 2 Plant Avenue | Bristol | 2665 | Yes |
| Bristol Water Pollution Control Department Annawamscutt Drive | Bristol | 2949 | Yes |
| Green Valley Oil #68010 1282 Hope Street | Bristol | 2816 | Yes |
| Eagle Motors 180 Chapel Street | Burrillville | 3317 | No |
| Cumberland Farms #3809 478 Broad Street | Central Falls | 743 | Yes |
| Bestway 1178 High Street | Cumberland | 582 | No |
| Bestway 302 Broad Street | Cumberland | 609 | No |
| Tony's Cumberland Market 290 Broad Street | Cumberland | 764 | Yes |
| Cumberland Department of Public Works 37 Blackstone Street | Cumberland | 2969 | No |
| Conway Bus Service 36 Nate Whipple Highway | Cumberland | 261 | Yes |
| BC Petroleum 3585 Mendon Road | Cumberland | 1177 | Yes |
| Sunoco #0006-0210 2093 Diamond Hill Road | Cumberland | 632 | Yes |
| Verizon RI #337307 6 Angell Road | Cumberland | 1212 | Yes |
| Hemisphere Gulf Express 1754 Mendon Road | Cumberland | 18886 | Yes |
| Diamond Hill Shell 2095 Diamond Hill Road | Cumberland | 430 | Yes |

| Facility Name/Address | City/Town | Facility I.D. No. | Fully Compliant at the Time of the Inspection |
|--|-----------------|-------------------|---|
| Green Valley Oil #68013 1170 Mendon Road | Cumberland | 1838 | Yes |
| Diamond Hill Mart 1400 Diamond Hill Road | Cumberland | 3036 | No |
| Green Valley Oil #68012 3333 South County Trail | East Greenwich | 850 | No |
| Gulf #119713/3878 2251 Pawtucket Avenue | East Providence | 1058 | No |
| Cumberland Farms #3864 215 Willett Avenue | East Providence | 996 | Yes |
| Cumberland Farms #3808 823 Smithfield Avenue | Lincoln | 742 | Yes |
| Ernie's Auto Repair 90 Winter Street | Lincoln | 319 | Yes |
| Premier Toyota of Newport 285 East Main Road | Middletown | 3312 | Yes |
| West Main Mobil 356 West Main Road | Middletown | 2125 | No |
| Middletown Mobil 753 East Main Road | Middletown | 536 | No |
| Getty #68009 795 West Main Road | Middletown | 450 | Yes |
| RI DOT Highway Garage 122 Wyatt Road | Middletown | 1281 | Yes |
| Cumberland Farms #3811 865 Point Judith Road | Narragansett | 745 | Yes |
| Bonnett Shell 1015 Boston Neck Road | Narragansett | 440 | No |
| Bannister's Wharf Company Bannister's Wharf | Newport | 70 | Yes |

| Facility Name/Address | City/Town | Facility I.D. No. | Fully Compliant at the Time of the Inspection |
|--|------------------|-------------------|---|
| Newport Police Station 120 Broadway | Newport | 3107 | Yes |
| Broadway Sunoco 533 Broadway | Newport | 644 | No |
| Newport Hospital 11 Friendship Street | Newport | 1608 | Yes |
| Stop & Shop #731 199 JT Connell Memorial Road | Newport | 18587 | Yes |
| Navy Exchange Service Station Whipple Street | Newport | 3251 | Yes |
| Goat Island Marina 5 Marina Plaza | Newport | 420 | Yes |
| Block Island Power Company 100 Ocean Avenue | New Shoreham | 47 | Yes |
| Gas Plus 6155 Post Road | North Kingstown | 614 | Yes |
| LDD Petroleum #2546 6228 Post Road | North Kingstown | 1515 | Yes |
| Hess #39208 1820 Boston Neck Road | North Kingstown | 301 | Yes |
| Sunoco #0002-4976 1047 Eddie Dowling Highway | North Smithfield | 633 | No |
| Valero-Sam's #1050 948 Eddie Dowling Highway | North Smithfield | 292 | Yes |
| Crosson Express Lube 448 Great Road | North Smithfield | 1501 | Yes |

| Facility Name/Address | City/Town | Facility I.D. No. | Fully Compliant at the Time of the Inspection |
|--|------------|-------------------|---|
| Armistice Boulevard Gas & Auto 296 Armistice Boulevard | Pawtucket | 706 | Yes |
| Cumberland Farms #3825 711 East Avenue | Pawtucket | 755 | No |
| Cumberland Farms #3828 698 Broadway | Pawtucket | 758 | No |
| Oliveira's Garage 3279 East Main Road | Portsmouth | 2644 | Yes |
| Melville Xtra Mart 1568 West Main Road | Portsmouth | 575 | Yes |
| Brewer Sakonnet Marina 222 Narragansett Boulevard | Portsmouth | 731 | Yes |
| Green Valley Oil #68642 3381 East Main Road | Portsmouth | 451 | Yes |
| Raytheon Company 1847 West Main Road | Portsmouth | 310 | Yes |
| The Miriam Hospital 164 Summit Avenue | Providence | 1479 | Yes |
| We LLC 1344 Westminster Street | Providence | 2686 | Yes |
| East Side Service Center 1100 Hope Street | Providence | 1390 | Yes |
| Jerry's Service 1101 Hope Street | Providence | 955 | Yes |

| Facility Name/Address | City/Town | Facility I.D. No. | Fully Compliant at the Time of the Inspection | |
|---|-----------------|-------------------|---|--|
| Kelly's Car Wash 200 Charles Street | Providence | 616 | No | |
| Stop & Shop #729 Kingstown Road | Richmond | Richmond 18383 | | |
| Cumberland Farms #3875 1175 Main Street | Richmond | 3753 | Yes | |
| Richmond Gas & Convenience #2548 1214 Main Street | Richmond | 1017 | Yes | |
| Round's Service Station 53 Hartford Avenue | Scituate | 404 | Yes | |
| Tower Hill Mobil 3079 Tower Hill Road | South Kingstown | 1015 | Yes | |
| Green Valley Oil #68646 4087 Tower Hill Road | South Kingstown | 455 | Yes | |
| Tiverton Sun 497 Main Road | Tiverton | 639 | Yes | |
| Danny's Service Station 99 Crandall Road | Tiverton | 3601 | Yes | |
| George's Gas 1215 Stafford Road | Tiverton | 3617 | Yes | |
| Seaside Gas 1837 Main Road | Tiverton | 453 | No | |
| Armand's Service Station 272 Market Street | Warren | 312 | Yes | |

| Facility Name/Address | City/Town | Facility I.D. No. | Fully Compliant at the Time of the Inspection |
|--|-----------|-------------------|---|
| Ammouri Gas 943 Main Street | Warren | 2128 | Yes |
| Bill's Towing & Auto Service 516 Child Street | Warren | 384 | Yes |
| Budget Rent-A-Car 55 Senator Street | Warwick | 18836 | No |
| Citizens Bank—JB West 443 Jefferson Boulevard | Warwick | 3030 | Yes |
| Kent Hospital 455 Tollgate Road | Warwick | 1883 | Yes |
| Brewer Greenwich Bay Marina South One Masthead Drive | Warwick | 3357 | No |
| North Star Aviation Hangar 544 Airport Road | Warwick | 2874 | Yes |
| CVS Corporation Hangar 560 Airport Road | Warwick | 232 | Yes |
| Textron, Inc. Aviation Hangar 566 Airport Road | Warwick | 685 | Yes |
| Cardi Corporation 400 Lincoln Avenue | Warwick | 2188 | No |
| Willie's Shell 5819 Post Road | Warwick | 143 | Yes |
| Lyttle Realty, Ltd 4184 Post Road | Warwick | 416 | Yes |

| Facility Name/Address | City/Town | Facility I.D. No. | Fully Compliant at the Time of the Inspection |
|---|-----------|-------------------|---|
| Brewer Greenwich Bay Marina North 252 Second Point Road | Warwick | 649 | Yes |
| 7-Eleven #33176 2078 West Shore Road | Warwick | 18925 | Yes |
| Herb's Towing & Service Center 2648 West Shore Road | Warwick | 3138 | Yes |
| Ocean Food Mart 4552 Post Road | Warwick | 2087 | Yes |
| Warwick Cove Marina 2 Seminole Street | Warwick | 1414 | Yes |
| Gas Speed Mart 1836 Warwick Avenue | Warwick | 2986 | No |
| Valero-Sam's #1051 1625 Post Road | Warwick | 762 | Yes |
| United Parcel Service, Inc. 150 Plan Way | Warwick | 53 | Yes |
| Kokila Arvind Mehta LLC 629 Bald Hill Road | Warwick | 619 | Yes |
| Federal Aviation Administration 464 Warwick Industrial Drive | Warwick | 465 | Yes |
| PG&B Gas Food Store 335 Providence Street | Warwick | 553 | No |
| Ponaug Marina 285 Arnold's Neck Drive | Warwick | 2783 | Yes |

| Facility Name/Address | City/Town | Facility I.D. No. | Fully Compliant at the Time of the Inspection |
|--|--------------|-------------------|---|
| Ryder Truck Rental One Jefferson Boulevard | Warwick | 1814 | No |
| Natalizia Service 3002 West Shore Road | Warwick | 435 | No |
| Security Cleansers, Inc. 1060 Tollgate Road | Warwick | 1759 | No |
| Route 117 Gas & Car Wash 1710 West Shore Road | Warwick | 2881 | No |
| Hillsgrove Servicenter, Inc. 1965 Post Road | Warwick | 1474 | No |
| Carl Ferrucci 568 Warwick Avenue | Warwick | 1137 | No |
| Leviton Manufacturing Co., Inc. 745 Jefferson Boulevard | Warwick | 115 | Yes |
| Brookfield Hills Service Center 929 Providence Street | West Warwick | 1263 | No |
| West Warwick Food Mart 242 Cowesett Avenue | West Warwick | 102 | No |
| Cumberland Farms #3876 295 Legris Avenue | West Warwick | 1057 | Yes |
| Route 2 Associates, Ltd 425 Quaker Lane | West Warwick | 626 | No |
| Westerly Yacht Club One Watch Hill Road | Westerly | 217 | Yes |

| Facility Name/Address | City/Town | Facility I.D. No. | Fully Compliant at the Time of the Inspection |
|--|------------|-------------------|---|
| Westerly Petromart 249 Post Road | Westerly | 1517 | Yes |
| Supreme Dairy Farms Brand 171 St Augustine Street | Woonsocket | 349 | Yes |
| CVS One CVS Drive | Woonsocket | 2681 | Yes |
| Green Valley Oil #68005 1188 Cumberland Hill Road | Woonsocket | 492 | No |
| Fairlawn Oil Service 100 Privilege Street | Woonsocket | 1633 | No |
| Consumers Propane & Gas 139 Hamlet Avenue | Woonsocket | 835 | No |

Appendix D: SEP Agreed to in 2011

James and Melissa Pelletier

The SEP pertains to efforts to minimize the impact of the Respondents' commercial business on Crandall Road in Tiverton to the neighboring properties. The SEP involves the following activities: reduction of truck traffic to and from the property; restriction of sales at the property; use of compost generated on the property solely on the property to reclaim lost topsoil and in conjunction with the growth and harvesting of nursery trees; creation of a 100 foot landscaped setback area from the street; and creation of a 75 foot buffer on all sides of the property. The total cost of the SEP was valued at \$6,500.00.

Appendix E: Training Completed by Staff in 2011

| Month | Course Title | Number of Staff Attended | Trainer |
|-----------|---|-----------------------------|-----------------------------------|
| January | Inspector Awareness Course | 20 | In House |
| | Automated Continuous Odor Measuring & Monitoring System | 1 | Odotech, Inc. |
| March | The Providence Managers & Supervisors Conference | 1 | US Department of Justice |
| April | Low Impact Development | 1 | Community College of Rhode Island |
| | Visible Emission Evaluator | 2 | ETA |
| May | Advanced Hazardous Waste Inspector Training | 4 | NEWMOA |
| | 2011 Hurricane Conference | 2 | RIEMA |
| June | ICS 300 Intermediate Incident Command | 1 | RIEMA |
| | Wastewater Sampling | 4 | EPA |
| | ICS 400 Advanced Incident Command | 1 | RIEMA |
| | Advanced Hazardous Waste Inspector Training | 3 | EPA |
| July | Quality Systems Awareness Training | 6 | In House |
| September | Hazwoper 8 hour Refresher Course | 11 | RI Fire Academy |
| October | 73rd NEEP Membership Meeting | 1 | NEEP |
| | Visible Emission Evaluator | 2 | ETA |
| | Dam Emergency Action Plan Workshop | 4 | Horsley Witten Group |
| November | Underground Storage Tank Inspector Training | 1 | CT Fire Academy |
| December | Administrative Assistants Conference | 2 | Skillpath Seminars |

Appendix F: Enforcement Activity in 2011

| Complaints | Air Pollution | | | Hazardous Waste |
|--|------------------|-----|-----------|--------------------|
| Received | 667 | 2 | 226 | 25 |
| Investigations Conducted ¹ | 632 | 1 | 198 | 25 |
| Unable to Investigate | 27 | 1 | 3 | 0 |
| Unfounded | 595 | 0 | 84 | 14 |
| No Action | 2 | 0 | 67 | 0 |
| Inspections | 329 | 0 | 367 | 36 |
| Referred ² | 18 | 0 | 0 | 0 |
| Compliance Monitoring | | | | |
| Inspections | 75 | 47 | | 136 |
| Enforcement Actions | | | | |
| Informals-issued | 24 | 0 | 14 | 66 |
| Informals-resolved | 18 | 0 | 6 | 73 |
| Formals-issued ³ | 19 | 18 | 12 | 9 |
| Formals-closed | 27 | 2 | 6 | 5 |
| Consent Agreements executed | 9 | 4 | 5 | 10 |
| Penalties Proposed (NOVs) | \$115,695 | \$0 | \$127,250 | \$313,623 |
| Penalties Assessed (Consent Agreements) | \$50,320 | \$0 | \$30,140 | \$113,940 |
| Penalties Collected | \$219,388 | | \$22,340 | \$161,713 |
| SEP Agreed to | 0 | 0 | 0 | 0 |
| SEP Monetary Value | | | | |
| AAD Hearings Held | 0 | 0 | 0 | 0 |
| Superior Court Complaints Filed | 0 | 0 | 1 | 0 |

Complaint Investigations are counted only once even though one investigation may address multiple complaints received
 Referred to other program, department or agency
 Multi-media NOVs issued=6, these are included in the program counts

Appendix F: Enforcement Activity in 2011

| Complaints | OWTS | Solid/Medical Waste | UST/ LUST | Water Pollution | Total |
|--|----------|------------------------|--------------|--------------------|-----------|
| Received | 205 | 103 | 3 | 101 | 1332 |
| Investigations Conducted 1 | 177 | 72 | 3 | 97 | 1205 |
| Unable to Investigate | 22 | 5 | 0 | 0 | 58 |
| Unfounded | 89 | 41 | 1 | 62 | 886 |
| No Action | 10 | 11 | 8 | 8 | 106 |
| Inspections | 184 | 153 | 3 | 110 | 1182 |
| Referred ² | 1 | 15 | 0 | 5 | 39 |
| Compliance Monitoring | | | | | |
| Inspections | | | 118 | | 376 |
| Enforcement Actions | | | | | |
| Informals-issued | 57 | 32 | 70 | 5 | 268 |
| Informals-resolved | 267 | 24 | 50 | 11 | 449 |
| Formals-issued ³ | 28 | 9 | 10 | 5 | 110 |
| Formals-closed | 13 | 2 | 1 | 8 | 64 |
| Consent Agreements executed | 8 | 3 | 11 | 2 | 52 |
| Penalties Proposed (NOVs) | \$36,800 | \$60,500 | \$172,993 | \$10,500 | \$837,361 |
| Penalties Assessed (Consent Agreements) | \$2,900 | \$117,500 | \$38,390 | \$22,500 | \$375,690 |
| Penalties Collected | \$4,237 | \$95,538 | \$74,924 | \$116,250 | \$694,389 |
| SEP Agreed to | 0 | 1 | 0 | 0 | 1 |
| SEP Monetary Value | | \$6,500 | | | \$6,500 |
| AAD Hearings Held | 0 | 2 | 0 | 1 | 3 |
| Superior Court Complaints Filed | 6 | 1 | 1 | 0 | 9 |

Complaint Investigations are counted only once even though one investigation may address multiple complaints received
 Referred to other program, department or agency
 Multi-media NOVs issued=6. These are included in the program counts.